

XMath - Programming Guide

Release: 2.1.2 Publication Date: 2023/05/02



Table of Contents

1	Intro 1.1	oduction On Git		1 1
2	Gett	ing Sta	ted	2
Ξ.	2.1			2
	2.2			2
	2.2			2
	2.0	2.3.1		3
		2.0.1		3
				4
		222		4
		2.0.2		4
3	Bloc			6
	3.1		5	6
	3.2	Headro	om	6
4		Deferrer		9
4		Referer		9
	4.1			9
		4.1.1		9
		4.1.2		
		4.1.3	5 51	11
		4.1.4		13
		4.1.5		15
		4.1.6		18
		4.1.7		19
	4.2			20
		4.2.1		20
				21
				22
				23
				24
		4.2.2		24
		4.2.3		39
		4.2.4		55
		4.2.5		66
	4.3			78
		4.3.1		78
	4.4	Fast F		90
		4.4.1	FFT API Quick Reference	
	4.5		g API)1
	4.6	Scalar		11
		4.6.1	Scalar API Quick Reference	11
			Scalar Type Conversion	12
			Fixed-Point Scalar Ops	2
			IEEE 754 Float Ops	13
			Non-standard Scalar Float Ops	13
			Non-standard Complex Scalar Float Ops	13
		462	16-bit Scalar API	



Ind	lex			294
	5.6	filter_d	emo	293
	5.5		no	
	5.4		emo	
	5.3		mo	
	5.2		ng Examples	
	5.1		g Examples	
5			plications	292
5	Ever	nnle A-	nliestione	202
		4.11.5	Note: Digital Filter Conversion	290
			Note: Library FFT Length Support	
			Note: Spectrum Packing	
			Note: Symmetrically Saturating Arithmetic	
			Note: Vector Alignment	
	4.11		Notes	
	1 1 1		Configuration Options	
	4.10			
	4.9		Util Functions and Macros	
	4.8		nat Macros	
	4.0		32-Bit Vector Chunk (8-Element) API	
			32-Bit Complex Vector Prepare Functions	
			16-Bit Complex Vector Prepare Functions	
			32-Bit Vector Prepare Functions	
		4.7.9	16-Bit Vector Prepare Functions	
		4.7.8	Mixed-Precision Vector API	
		4.7.7	Complex 32-Bit Vector API	
		4.7.6	Complex 16-Bit Vector API	
		4.7.5	32-Bit IEEE 754 Float API	
		4.7.4	32-Bit Vector API	
		4.7.3	16-Bit Vector API	
		4.7.2	8-Bit Vector API	138
		4.7.1	Vector API Quick Reference	133
	4.7	Vector	API	
		4.6.8	Miscellaneous Scalar API	
		4.6.7	32-bit Complex Scalar Floating-Point API	
		4.6.6	16-bit Complex Scalar Floating-Point API	
		4.6.5	32-bit Scalar Float API	
		4.6.4	Scalar IEEE 754 Float API	
		4.6.3	32-bit Scalar API	115

1 Introduction

lib_xcore_math is a library of optimized math functions for taking advantage of the vector processing unit (VPU) on the XMOS XS3 architecture. Included in the library are functions for block floating-point arithmetic, fast Fourier transforms, linear algebra, discrete cosine transforms, linear filtering and more.

See Getting Started to get going.

1.1 On GitHub

Find the latest version of lib_xcore_math at https://github.com/xmos/lib_xcore_math.

2 Getting Started

2.1 Overview

lib_xcore_math is a library containing efficient implementations of various mathematical operations that may be required in an embedded application. In particular, this library is geared towards operations which work on vectors or arrays of data, including vectorized arithmetic, linear filtering, and fast Fourier transforms.

This library comprises several sub-APIs. Grouping of operations into sub-APIs is a matter of conceptual convenience. In general, functions from a given API share a common prefix indicating which API the function comes from, or the type of object on which it acts. Additionally, there is some interdependence between these APIs.

These APIs are:

- *Block floating-point (BFP) API* High-level API providing operations on BFP vectors. See *Block Floating-Point Background* for an introduction to block floating-point. These functions manage the exponents and headroom of input and output BFP vectors to avoid overflow and underflow conditions.
- Vector/Array API Lower-level API which is used heavily by the BFP API. As such, the operations available
 in this API are similar to those in the BFP API, but the user will have to manage exponents and headroom
 on their own. Many of these routines are implemented directly in optimized assembly to use the hardware
 as efficiently as possible.
- Scalar API Provides various operations on scalar objects. In particular, these operations focus on simple arithmetic operations applied to non-IEEE 754 floating-point objects, as well as optimized operations which are applied to IEEE 754 floats.
- *Filtering API* Provides access to linear filtering operations, including 16- and 32-bit FIR filters and 32-bit biquad filters.
- Fast Fourier Transform (FFT) API Provides both low-level and block floating-point FFT implementations. Optimized FFT implementations are provided for real signals, pairs of real signals, and for complex signals.
- Discrete Cosine Transform (DCT) API Provides functions which implement the type-II ('forward') and type-III ('inverse') DCT for a variety of block lengths. Also provides a fast 8x8 two dimensional forward and inverse DCT.

All APIs are accessed by including the single header file:

include "xmath/xmath.h"

2.2 Building

This library makes use of the CMake build system. See the GitHub page for instructions on obtaining this library's source code and including it in your application's build.

2.3 Usage

The following sections are intended to give the reader a general sense of how to use the API.

2.3.1 BFP API

In the BFP API the BFP vectors are C structures such as bfp_s16_t, bfp_s32_t, or bfp_complex_s32_t, backed by a memory buffer. These objects contain a pointer to the data carrying the content (mantissas) of the vector, as well as information about the length, headroom and exponent of the BFP vector.

Below is the definition of bfp_s32_t from xmath/types.h.

```
C_TYPE
typedef struct {
    /** Pointer to the underlying element buffer.*/
    int32_t* data;
    /** Exponent associated with the vector. */
    exponent_t exp;
    /** Current headroom in the ``data[]`` */
    headroom_t hr;
    /** Current size of ``data[]``, expressed in elements */
    unsigned length;
    /** BFP vector flags. Users should not normally modify these manually. */
    bfp_flags_e flags;
} bfp_s32_t;
```

The 32-bit BFP functions take bfp_s32_t pointers as input and output parameters.

Functions in the BFP API generally are prefixed with bfp_. More specifically, functions where the 'main' operands are 32-bit BFP vectors are prefixed with bfp_s32_, whereas functions where the 'main' operands are complex 16-bit BFP vectors are prefixed with bfp_complex_s16_, and so on for the other BFP vector types.

Initializing BFP Vectors

Before calling these functions, the BFP vectors represented by the arguments must be initialized. For bfp_s32_t this is accomplished with $bfp_s32_init()$. Initialization requires that a buffer of sufficient size be provided to store the mantissa vector, as well as an initial exponent. If the first usage of a BFP vector is as an output, then the exponent will not matter, but the object must still be initialized before use. Additionally, the headroom of the vector may be computed upon initialization; otherwise it is set to 0.

Here is an example of a 32-bit BFP vector being initialized.

```
#define LEN (20)
//The object representing the BFP vector
bfp_s32_t bfp_vect;
// buffer backing bfp_vect
int32_t data_buffer[LEN];
for(int i = 0; i < LEN; i++) data_buffer[i] = i;
// The initial exponent associated with bfp_vect
exponent_t initial_exponent = 0;
// If non-zero, `bfp_s32_init()` will compute headroom currently present in data_buffer.
// Otherwise, headroom is initialized to 0 (which is always safe but may not be optimal)
unsigned calculate_headroom = 1;</pre>
```

(continues on next page)



(continued from previous page)

```
// Initialize the vector object
bfp_s32_init(&bfp_vec, data_buffer, initial_exponent, LEN, calculate_headroom);
```

```
// Go do stuff with bfp_vect
...
```

Once initialized, the exponent and mantissas of the vector can be accessed by $bfp_vect.exp$ and $bfp_vect.data[]$ respectively, with the logical (floating-point) value of element k being given by $bfp_vect.data[k] \cdot 2^{bfp_vect.exp}$.

BFP Arithmetic Functions

The following snippet shows a function foo() which takes 3 BFP vectors, a, b and c, as arguments. It multiplies together a and b element-wise, and then subtracts c from the product. In this example both operations are performed in-place on a. (See $bfp_s32_mul()$ and $bfp_s32_sub()$ for more information about those functions)

```
void foo(bfp_s32_t* a, const bfp_s32_t* b, const bfp_s32_t* c)
{
    // Multiply together a and b, updating a with the result.
    bfp_s32_mul(a, a, b);
    // Subtract c from the product, again updating a with the result.
    bfp_s32_sub(a, a, c);
}
```

The caller of foo() can then access the results through a. Note that the pointer a->data was not modified during this call.

2.3.2 Vector API

The functions in the lower-level vector API are optimized for performance. They do very little to protect the user from mangling their data by arithmetic saturation/overflows or underflows (although they do provide the means to prevent this).

Functions in the vector API are generally prefixed with vect_. For example, functions which operate primarily on 16-bit vectors are prefixed with vect_s16_.

Some functions are prefixed with chunk_ instead of vect_. A "chunk" is just a vector with a fixed memory footprint (currently 32 bytes, or 8 32-bit elements) meant to match the width of the architecture's vector registers.

As an example of a function from the vector API, see *vect_s32_mul()* (from vect_s32.h)), which multiplies together two int32_t vectors element by element.

```
C_API
headroom_t vect_s32_mul(
    int32_t a[],
    const int32_t b[],
    const int32_t c[],
    const unsigned length,
    const right_shift_t b_shr,
    const right_shift_t c_shr);
```



This function takes two int32_t arrays, b and c, as inputs and one int32_t array, a, as output (in the case of *vect_s32_mul()*, it is safe to have a point to the same buffer as b or c, computing the result in-place). length indicates the number of elements in each array. The final two parameters, b_shr and c_shr, are the arithmetic right-shifts applied to each element of b and c before they are multiplied together.

Why the right-shifts? In the case of 32-bit multiplication, the largest possible product is 2^{62} , which will not fit in the 32-bit output vector. Applying positive arithmetic right-shifts to the input vectors reduces the largest possible product. So, the shifts are there to manage the headroom/size of the resulting product in order to maximize precision while avoiding overflow or saturation.

Contrast this with *vect_s16_mul()*:

```
C_API
headroom_t vect_s16_mul(
    int16_t a[],
    const int16_t b[],
    const int16_t c[],
    const unsigned length,
    const right_shift_t a_shr);
```

The parameters are similar here, but instead of b_shr and c_shr , there's only an a_shr . In this case, the arithmetic right-shift a_shr is applied to the *products* of b and c. In this case the right-shift is also *unsigned* – it can only be used to reduce the size of the product.

Shifts like those in these two examples are very common in the vector API, as they are the main mechanism for managing exponents and headroom. Whether the shifts are applied to inputs, outputs, both, or only one input will depend on a number of factors. In the case of *vect_s32_mul()* they are applied to inputs because the XS3 VPU includes a compulsory (hardware) right-shift of 30 bits on all products of 32-bit numbers, and so often inputs may need to be *left*-shifted (negative shift) in order to avoid underflows. In the case of *vect_s16_mul()*, this is unnecessary because no compulsory shift is included in 16-bit multiply-accumulates.

Both *vect_s32_mul()* and *vect_s16_mul()* return the headroom of the output vector **a**.

Functions in the vector API are in many cases closely tied to the instruction set architecture for XS3. As such, if more efficient algorithms are found to perform an operation these low-level API functions are more likely to change in future versions.

3.1 Block Floating-Point Vectors

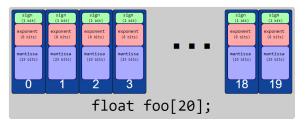
A standard (IEEE) floating-point object can exist either as a scalar, e.g.

```
//Single IEEE floating-point variable
float foo;
```

or as a vector, e.g.

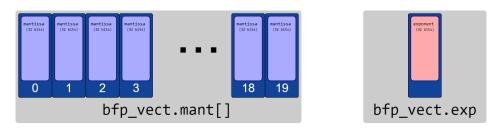
```
//Array of IEEE floating-point variables
float foo[20];
```

Standard floating-point values carry both a mantissa m and an exponent p, such that the logical value represented by such a variable is $m \cdot 2^p$. When you have a vector of standard floating-point values, each element of the vector carries its own mantissa and its own exponent: $m[k] \cdot 2^{p[k]}$.



By contrast, block floating-point objects have a vector of mantissas \bar{m} which all share the same exponent p, such that the logical value of the element at index k is $m[k] \cdot 2^p$.

```
struct {
    // Array of mantissas
    int32_t mant[20];
    // Shared exponent
    int32_t exp;
} bfp_vect;
```



3.2 Headroom

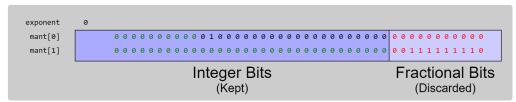
With a given exponent, p, the largest value that can be represented by a 32-bit BFP vector is given by a maximal mantissa $(2^{31} - 1)$, for a logical value of $(2^{31} - 1) \cdot 2^p$. The smallest non-zero value that an element can represent is $1 \cdot 2^p$.



Because all elements must share a single exponent, in order to avoid overflow or saturation of the largest magnitude values, the exponent of a BFP vector is constrained by the element with the largest (logical) value. The drawback to this is that when the elements of a BFP vector represent a large dynamic range – that is, where the largest magnitude element is many, many times larger than the smallest (non-zero) magnitude element – the smaller magnitude elements effectively have fewer bits of precision.

Consider a 2-element BFP vector intended to carry the values 2^{20} and $255 \cdot 2^{-10}$. One way this vector can be represented is to use an exponent of 0.

```
struct {
    int32_t mant[2];
    int32_t exp;
} vect = { { (1<<20), (0xFF >> 10) }, 0 };
```



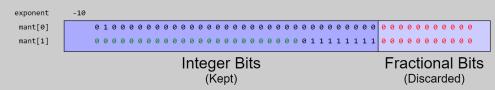
In the diagram above, the fractional bits (shown in red text) are discarded, as the mantissa is only 32 bits. Then, with 0 as the exponent, mant[1] underflows to 0. Meanwhile, the 12 most significant bits of mant[0] are all zeros.

The headroom of a signed integer is the number of *redundant* leading sign bits. Equivalently, it is the number of bits that a mantissa can be left-shifted without losing any information. In the the diagram, the bits corresponding to headroom are shown in green text. Here mant[0] has 10 bits of headroom and mant[1] has a full 32 bits of headroom. (mant[0] does not have 11 bits of headroom because in two's complement the MSb serves as a sign bit). The headroom for a BFP vector is the *minimum* of headroom amongst each of its elements; in this case, 10 bits.

If we remove headroom from one mantissa of a BFP vector, all other mantissas must shift by the same number of bits, and the vector's exponent must be adjusted accordingly. A left-shift of one bit corresponds to reducing the exponent by 1, because a single bit left-shift corresponds to multiplication by 2.

In this case, if we remove 10 bits of headroom and subtract 10 from the exponent we get the following:

```
struct {
    int32_t mant[2];
    int32_t exp;
} vect = { { (1<<30), (0xFF >> 0) }, -10 };
```



Now, no information is lost in either element. One of the main goals of BFP arithmetic is to keep the headroom in BFP vectors to the minimum necessary (equivalently, keeping the exponent as small as possible). That allows for maximum effective precision of the elements in the vector.

Note that the headroom of a vector also tells you something about the size of the largest magnitude mantissa in the vector. That information (in conjunction with exponents) can be used to determine the largest possible output of an operation without having to look at the mantissas.

For this reason, the BFP vectors in lib_xcore_math carry a field which tracks their current headroom. The functions in the BFP API use this property to make determinations about how best to preserve precision.

4 API Reference

4.1 XMath Types

Each of the main operand types used in this library has a short-hand which is used as a prefix in the naming of API operations. The following tables can be used for reference.

4.1.1 Common Vector Types

The following table indicates the types and abbreviations associated with various common vector types.

Prefix	Object Type	Notes
vect_s32	int32_t[]	Raw vector of signed 32-bit integers.
vect_s16	int16_t[]	Raw vector of signed 16-bit integers.
vect_s8	int8_t[]	Raw vector of signed 8-bit integers.
vect_complex_s32	complex_s32_t[]	Raw vector of complex 32-bit integers.
<pre>vect_complex_s16</pre>	(int16_t[], int16_t[])	Complex 16-bit vectors are usually represented as a pair of 16-bit vectors. This is an optimization due to the word-alignment requirement when loading data into the VPU's vector registers.
chunk_s32	int32_t[8]	A 'chunk' is a fixed size vector corresponding to the size of the VPU vector registers.
vect_qXX	int32_t[]	When used in an API function name, the XX will be an actual number (e.g. <i>vect_q30_exp_small()</i>) indi- cating the fixed-point interpretation used by that func- tion.
vect_f32	float[]	Raw vector of standard IEEE float
vect_float_s32	float_s32_t []	Vector of non-standard 32-bit floating-point scalars.
bfp_s32	bfp_s32_t	Block floating-point vector contianing 32-bit mantis- sas.
bfp_s16	<i>bfp_s16_t</i>	Block floating-point vector contianing 16-bit mantis- sas.
bfp_complex_s32	bfp_complex_s32_t	Block floating-point vector contianing complex 32-bit mantissas.
bfp_complex_s16	bfp_complex_s16_t	Block floating-point vector contianing complex 16-bit mantissas.

Table 4.1: Common Vector Types

4.1.2 Common Scalar Types

The following table indicates the types and abbreviations associated with various common scalar types.

Prefix	Object Type	Notes
s32	int32_t	32-bit signed integer. May be a simple integer, a fixed- point value or the mantissa of a floating-point value.
s16	int16_t	16-bit signed integer. May be a simple integer, a fixed- point value or the mantissa of a floating-point value.
s8	int8_t	8-bit signed integer. May be a simple integer, a fixed- point value or the mantissa of a floating-point value.
complex_s32	complex_s32_t	Signed complex integer with 32-bit real and 32-bit imaginary parts.
complex_s16	complex_s16_t	Signed complex integer with 16-bit real and 16-bit imaginary parts.
float_s64	$float_s64_t$	Non-standard floating-point scalar with exponent and 64-bit mantissa.
float_s32	float_s32_t	Non-standard floating-point scalar with exponent and 32-bit mantissa.
qXX	int32_t	32-bit fixed-point value with XX fractional bits (i.e. exponent of -XX).
f32	float	Standard IEEE 754 single-precision float.
f64	double	Standard IEEE 754 double-precision float.
float_complex_s64	float_complex_s64_t	Floating-point value with exponent and complex man- tissa with 64-bit real and imaginary parts.
float_complex_s32	float_complex_s32_t	Floating-point value with exponent and complex man- tissa with 32-bit real and imaginary parts.
float_complex_s16	float_complex_s16_t	Floating-point value with exponent and complex man- tissa with 16-bit real and imaginary parts.
N/A	exponent_t	Represents an exponent p as in 2^p . Unless otherwise specified exponent are always assumed to have a base of 2.
N/A	headroom_t	The headroom of a scalar or vector. See <i>Headroom</i> for more information.
N/A	right_shift_t	Represents a rightward bit-shift of a certain number of bits. Care should be taken, as sometimes this is treated as unsigned.
N/A	left_shift_t	Represents a leftward bit-shift of a certain number of bits. Care should be taken, as sometimes this is treated as unsigned.

Table 4.2: Common Scalar Types

4.1.3 Block Floating-Point Types

group type_bfp

Enums

enum bfp_flags_e

(Opaque) Flags field for BFP vectors.

Warning: Users should not manually modify fields of this type, as it is intended to be opaque.

Values:

enumerator BFP_FLAG_DYNAMIC

Indicates that BFP vector's mantissa buffer(s) were allocated dynamically

This flag lets the bfp_*_dealloc() functions know whether the mantissa vector must be free()ed.

struct bfp_s32_t

#include <types.h> A block floating-point vector of 32-bit elements.

Initialized with the *bfp_s32_init()* function.

The logical quantity represented by each element of this vector is: data[i]*2^(exp) where the multiplication and exponentiation are using real (non-modular) arithmetic.

The BFP API keeps the hr field up-to-date with the current headroom of data[] so as to minimize precision loss as elements become small.

Public Members

int32_t *data

Pointer to the underlying element buffer.

exponent_t exp

Exponent associated with the vector.

headroom_t hr

Current headroom in the data[]

unsigned length

Current size of data[], expressed in elements

bfp_flags_e flags

BFP vector flags. Users should not normally modify these manually.

struct bfp_s16_t

#include <types.h> A block floating-point vector of 16-bit elements.

Initialized with the **bfp_s16_init()** function.

The logical quantity represented by each element of this vector is: $data[i] * 2^(exp)$ where the multiplication and exponentiation are using real (non-modular) arithmetic.

The BFP API keeps the hr field up-to-date with the current headroom of data[] so as to minimize precision loss as elements become small. $[bfp_s16_t]$

Public Members

int16_t *data

Pointer to the underlying element buffer.

exponent_t exp

Exponent associated with the vector.

headroom_t hr

Current headroom in the data[]

unsigned length

Current size of data[], expressed in elements

bfp_flags_e flags

BFP vector flags. Users should not normally modify these manually.

struct bfp_complex_s32_t

#include <types.h> [bfp_s16_t]

A block floating-point vector of complex 32-bit elements.

Initialized with the *bfp_complex_s32_init()* function.

The logical quantity represented by each element of this vector is: $data[k].re * 2^(exp) + i * data[k].im * 2^(exp)$ where the multiplication and exponentiation are using real (non-modular) arithmetic, and i is sqrt(-1)

The BFP API keeps the hr field up-to-date with the current headroom of data[] so as to minimize precision loss as elements become small. [$bfp_complex_s32_t$]

Public Members

complex_s32_t *data

Pointer to the underlying element buffer.

exponent_t exp

Exponent associated with the vector.

headroom_t hr

Current headroom in the data[]

unsigned length

Current size of data[], expressed in elements

bfp_flags_e flags

BFP vector flags. Users should not normally modify these manually.

struct bfp_complex_s16_t

#include <types.h> [bfp_complex_s32_t]

A block floating-point vector of complex 16-bit elements.

Initialized with the *bfp_complex_s16_init()* function.

The logical quantity represented by each element of this vector is: $data[k].re * 2^(exp) + i * data[k].im * 2^(exp)$ where the multiplication and exponentiation are using real (non-modular) arithmetic, and i is sqrt(-1)

The BFP API keeps the hr field up-to-date with the current headroom of data[] so as to minimize precision loss as elements become small. [$bfp_complex_s16_t$]

Public Members

int16_t *real

Pointer to the underlying element buffer.

int16_t *imag

Pointer to the underlying element buffer.

exponent_t exp

Exponent associated with the vector.

headroom_t hr

Current headroom in the data[]

unsigned length

Current size of data[], expressed in elements

bfp_flags_e flags

BFP vector flags. Users should not normally modify these manually.

4.1.4 Scalar Types (Integer)

group type_scalar_int

Typedefs

typedef int exponent_t

An exponent.

Many places in this API make use of integers representing the exponent associated with some floatingpoint value or block floating-point vector.

For a floating-point value $x \cdot 2^p$, p is the exponent, and may usually be positive or negative.

typedef unsigned headroom_t

Headroom of some integer or integer array.

Represents the headroom of a signed or unsigned integer, complex integer or channel pair, or the headroom of the mantissa array of a block floating-point vector.

typedef int right_shift_t

A rightwards arithmetic bit-shift.

Represents a right bit-shift to be applied to an integer. May be signed or unsigned, depending on context. If signed, negative values represent leftward bit-shifts.

See also:

left_shift_t

typedef int left_shift_t

A leftwards arithmetic bit-shift.

Represents a left bit-shift to be applied to an integer. May be signed or unsigned, depending on context. If signed, negative values represent rightward bit-shifts.

See also:

right_shift_t

struct complex_s64_t

#include <types.h> A complex number with a 64-bit real part and 64-bit imaginary part.

Public Members

int64_t re

Real Part.

int64_t im

Imaginary Part.

struct complex_s32_t

#include <types.h> A complex number with a 32-bit real part and 32-bit imaginary part.

Public Members

int32_t re Real Part.

int32_t im Imaginary Part.

struct complex_s16_t

#include <types.h> A complex number with a 16-bit real part and 16-bit imaginary part.

Public Members

int16_t re Real Part.

int16_t im Imaginary Part.

4.1.5 Scalar Types (Floating-Point)

group type_scalar_float

struct float_s32_t

#include <types.h> A floating-point scalar with a 32-bit mantissa.

Represents a (non-standard) floating-point value given by $M \cdot 2^x$, where M is the 32-bit mantissa mant, and x is the exponent exp.

To convert a $float_s32_t$ to a standard IEEE754 single-precision floating-point value (which may result in a loss of precision):

```
float to_ieee_float(float_s32_t x) {
    return ldexpf(x.mant, x.exp);
}
```

Public Members

int32_t mant 32-bit mantissa

exponent_t exp

exponent

struct float_s64_t

#include <types.h> A floating-point scalar with a 64-bit mantissa.

Represents a (non-standard) floating-point value given by $M \cdot 2^x$, where M is the 64-bit mantissa mant, and x is the exponent exp.

To convert a $float_s64_t$ to a standard IEEE754 double-precision floating-point value (which may result in a loss of precision):

```
double to_ieee_float(float_s64_t x) {
    return ldexp(x.mant, x.exp);
}
```

Public Members

int64_t mant 64-bit mantissa

exponent_t exp

exponent

structfloat_complex_s16_t

#include <types.h> A complex floating-point scalar with a complex 16-bit mantissa.

Represents a (non-standard) complex floating-point value given by $A + j \cdot B \cdot 2^x$, where A is mant.re, the 16-bit real part of the mantissa, B is mant.im, the 16-bit imaginary part of the mantissa, and x is the exponent exp.

Public Members

complex_s16_t mant

complex 16-bit mantissa

exponent_t exp

exponent

structfloat_complex_s32_t

#include <types.h> A complex floating-point scalar with a complex 32-bit mantissa.

Represents a (non-standard) complex floating-point value given by $A + j \cdot B \cdot 2^x$, where A is mant.re, the 32-bit real part of the mantissa, B is mant.im, the 32-bit imaginary part of the mantissa, and x is the exponent exp.

Public Members

complex_s32_t mant

complex 32-bit mantissa

exponent_t exp

exponent

${\tt structfloat_complex_s64_t}$

#include <types.h> A complex floating-point scalar with a complex 64-bit mantissa.

Represents a (non-standard) complex floating-point value given by $A + j \cdot B \cdot 2^x$, where A is mant.re, the 64-bit real part of the mantissa, B is mant.im, the 64-bit imaginary part of the mantissa, and x is the exponent exp.

Public Members

complex_s64_t mant

complex 64-bit mantissa

exponent_t exp

exponent

struct complex_float_t

#include <types.h>[bfp_complex_s16_t]

A complex number with a single-precision floating-point real part and a single-precision floating-point imaginary part.

Public Members

float re

Real Part.

floatim

Imaginary Part.

struct complex_double_t

#include <types.h> A complex number with a double-precision floating-point real part and a double-precision floating-point imaginary part.

Public Members

double re Real Part. double im

Imaginary Part.

4.1.6 Scalar Types (Fixed-Point)

group type_scalar_fixed

Typedefs

typedef int32_t q1_31

Q1.31 (Signed) Fixed-point value.

Represents a signed, 32-bit, real, fixed-point value with 31 fractional bits (i.e. an implicit exponent of -31).

Capable of representing values in the range $\left[-1.0, 1.0\right)$

typedef int32_t q2_30

Q2.30 (Signed) Fixed-point value.

Represents a signed, 32-bit, real, fixed-point value with 30 fractional bits (i.e. an implicit exponent of -30).

Capable of representing values in the range [-2.0, 2.0)

typedef int32_t q4_28

Q4.28 (Signed) Fixed-point value.

Represents a signed, 32-bit, real, fixed-point value with 28 fractional bits (i.e. an implicit exponent of -28).

Capable of representing values in the range [-8.0, 8.0)

typedef int32_t q8_24

Q8.24 (Signed) Fixed-point value.

Represents a signed, 32-bit, real, fixed-point value with 24 fractional bits (i.e. an implicit exponent of -24).

Capable of representing values in the range [-128.0, 128.0)

typedef uint32_t uq0_32

UQ0.32 (Unsigned) Fixed-point value.

Represents an unsigned, 32-bit, real, fixed-point value with 32 fractional bits (i.e. an implicit exponent of -32).

Capable of representing values in the range [0, 1.0)

typedef uint32_t uq1_31

UQ1.31 (Unsigned) Fixed-point value.

Represents an unsigned, 32-bit, real, fixed-point value with 31 fractional bits (i.e. an implicit exponent of -31).

Capable of representing values in the range [0, 2.0)

typedef uint32_t uq2_30

UQ2.30 (Unsigned) Fixed-point value.

Represents an unsigned, 32-bit, real, fixed-point value with 30 fractional bits (i.e. an implicit exponent of -30).

Capable of representing values in the range $\left[0, 4.0\right)$

typedef uint32_t uq4_28

UQ4.28 (Unsigned) Fixed-point value.

Represents an unsigned, 32-bit, real, fixed-point value with 28 fractional bits (i.e. an implicit exponent of -28).

Capable of representing values in the range [0, 16.0)

typedef uint32_t uq8_24

UQ8.24 (Unsigned) Fixed-point value.

Represents an unsigned, 32-bit, real, fixed-point value with 24 fractional bits (i.e. an implicit exponent of -24).

Capable of representing values in the range [0, 256.0)

typedef q1_31 sbrad_t

Specialized angular unit used by this library.

'sbrad' is a kind of modified binary radian (hence 'brad') which takes into account the symmetries of $sin(\theta)$.

Use *radians_to_sbrads()* to convert from radians to *sbrad_t*.

typedef q8_24 radian_q24_t

Angle measurement in radians using a Q8.24 representation.

4.1.7 Misc Types

group type_misc

```
struct split_acc_s32_t
```

#include <types.h> Holds a set of sixteen 32-bit accumulators in the XS3 VPU's internal format.

The XS3 VPU stores 32-bit accumulators with the most significant 16-bits stored in one 256-bit vector register (called vD), and the least significant 16-bit stored in another 256-bit register (called vR). This struct reflects that internal format, and is occasionally used to store intermediate results.

Note: vR is unsigned. This reflects the fact that a signed 16-bit integer 0xSTUVWXYZ is always exactly 0x0000WXYZ larger than 0xSTUV0000. To combine the upper and lower 16-bits of an accumulator, use (((int32_t)vD[k]) << 16) + vR[k].

Public Members

int16_t vD[16]

Most significant 16 bits of accumulators.

uint16_t vR[16]

Least significant 16 bits of accumulators.

4.2 Block Floating-Point API

4.2.1 BFP API Quick Reference

The tables below list the functions of the block floating-point API. The "EW" column indicates whether the operation acts element-wise.

The "Signature" column is intended as a hint which quickly conveys the kind of the conceptual inputs to and outputs from the operation. The signatures are only intended to convey how many (conceptual) inputs and outputs there are, and their dimensionality.

The functions themselves will typically take more arguments than these signatures indicate. Check the function's full documentation to get more detailed information.

The following symbols are used in the signatures:

Symbol	Description
S	A scalar input or output value.
V	A vector-valued input or output.
M	A matrix-valued input or output.
Ø	Placeholder indicating no input or output.

For example, the operation signature $(\mathbb{V} \times \mathbb{V} \times \mathbb{S}) \to \mathbb{V}$ indicates the operation takes two vector inputs and a scalar input, and the output is a vector.

- 32-Bit BFP Ops
- 16-Bit BFP Ops
- Complex 32-Bit BFP Ops
- Complex 16-Bit BFP Ops

32-Bit BFP API Quick Reference

Function	EW	_	Brief
bfp_s32_init()		$(\mathbb{V}\times\mathbb{S})\to\mathbb{V}$	Initialize (static)
bfp_s32_alloc()		$\varnothing \to \mathbb{V}$	Initialize (dynamic)
bfp_s32_dealloc()		$\mathbb{V} \to \varnothing$	Deinitialize
bfp_s32_set()	Х	$(\mathbb{V}\times\mathbb{S})\to\mathbb{V}$	Set All Elements
bfp_s32_use_exponent()		$(\mathbb{V}\times\mathbb{S})\to\mathbb{V}$	Force Exponent
bfp_s32_headroom()		$\mathbb{V} \to \mathbb{S}$	Get Headroom
bfp_s32_shl()	X	$(\mathbb{V}\times\mathbb{S})\to\mathbb{V}$	Shift Mantissas
bfp_s32_add()	X	$(\mathbb{V}\times\mathbb{V})\to\mathbb{V}$	Add Vector
bfp_s32_add_scalar()		$(\mathbb{V}\times\mathbb{S})\to\mathbb{V}$	Add Scalar
bfp_s32_sub()	Х	$(\mathbb{V}\times\mathbb{V})\to\mathbb{V}$	Subtract Vector
bfp_s32_mul()	Х	$(\mathbb{V}\times\mathbb{V})\to\mathbb{V}$	Multiply Vector
bfp_s32_macc()	X	$(\mathbb{V}\times\mathbb{V}\times\mathbb{V})\to\mathbb{V}$	Multiply-Accumulate
bfp_s32_nmacc()	X	$(\mathbb{V}\times\mathbb{V}\times\mathbb{V})\to\mathbb{V}$	Negated Multiply-Accumulate
bfp_s32_scale()		$(\mathbb{V}\times\mathbb{S})\to\mathbb{V}$	Multiply Scalar
bfp_s32_abs()	X	$\mathbb{V} \to \mathbb{V}$	Absolute Values
bfp_s32_sum()		$\mathbb{V} \to \mathbb{S}$	Sum Elements
bfp_s32_dot()		$(\mathbb{V}\times\mathbb{V})\to\mathbb{S}$	Inner Product
bfp_s32_clip()	X	$(\mathbb{V}\times\mathbb{S}\times\mathbb{S})\to\mathbb{V}$	Clip Bounds
<i>bfp_s32_rect()</i>	X	$\mathbb{V} \to \mathbb{V}$	Rectify Elements
bfp_s32_to_bfp_s16()		$\mathbb{V} \to \mathbb{V}$	Convert to 16-bit
bfp_s32_sqrt()	X	$\mathbb{V} \to \mathbb{V}$	Square Root
bfp_s32_inverse()	X	$\mathbb{V} \to \mathbb{V}$	Multiplicative Inverse
bfp_s32_abs_sum()		$\mathbb{V}\to\mathbb{S}$	Absolute Sum Elements
<i>bfp_s32_mean()</i>		$\mathbb{V}\to\mathbb{S}$	Vector Mean Value
bfp_s32_energy()		$\mathbb{V}\to\mathbb{S}$	Vector Energy
bfp_s32_rms()		$\mathbb{V}\to\mathbb{S}$	Vector RMS Value
bfp_s32_max()		$\mathbb{V}\to\mathbb{S}$	Vector Max Element
<i>bfp_s32_min()</i>		$\mathbb{V}\to\mathbb{S}$	Vector Min Element
<pre>bfp_s32_max_elementwise()</pre>	X	$(\mathbb{V}\times\mathbb{V})\to\mathbb{V}$	Elementwise Max
<pre>bfp_s32_min_elementwise()</pre>	Х	$(\mathbb{V}\times\mathbb{V})\to\mathbb{V}$	Elementwise Min
bfp_s32_argmax()		$\mathbb{V}\to\mathbb{S}$	Max Element Index
bfp_s32_argmin()		$\mathbb{V}\to\mathbb{S}$	Min Element Index
bfp_s32_convolve_valid()		$(\mathbb{V}\times\mathbb{V})\to\mathbb{V}$	Convolve With Kernel (Valid mode)
bfp_s32_convolve_same()		$(\mathbb{V}\times\mathbb{V})\to\mathbb{V}$	Convolve With Kernel (Same mode)

Table 4.3: 32-Bit BFP API - Quick Reference

16-Bit BFP API Quick Reference

Function	EW	Signature	Brief
bfp_s16_init()		$(\mathbb{V} \times \mathbb{S}) \to \mathbb{V}$	Initialize (static)
bfp_s16_alloc()		$\varnothing \to \mathbb{V}$	Initialize (dynamic)
bfp_s16_dealloc()		$\mathbb{V} \to \varnothing$	Deinitialize
bfp_s16_set()	X	$(\mathbb{V} \times \mathbb{S}) \to \mathbb{V}$	Set All Elements
bfp_s16_use_exponent()		$(\mathbb{V}\times\mathbb{S})\to\mathbb{V}$	Force Exponent
bfp_s16_headroom()		$\mathbb{V}\to\mathbb{S}$	Get Headroom
bfp_s16_shl()	Х	$(\mathbb{V}\times\mathbb{S})\to\mathbb{V}$	Shift Mantissas
bfp_s16_add()	Х	$(\mathbb{V}\times\mathbb{V})\to\mathbb{V}$	Add Vector
bfp_s16_add_scalar()		$(\mathbb{V}\times\mathbb{S})\to\mathbb{V}$	Add Scalar
bfp_s16_sub()	X	$(\mathbb{V} \times \mathbb{V}) \to \mathbb{V}$	Subtract Vector
bfp_s16_mul()	X	$(\mathbb{V}\times\mathbb{V})\to\mathbb{V}$	Multiply Vector
bfp_s16_macc()	X	$(\mathbb{V}\times\mathbb{V}\times\mathbb{V})\to\mathbb{V}$	Multiply-Accumulate
bfp_s16_nmacc()	Х	$(\mathbb{V}\times\mathbb{V}\times\mathbb{V})\to\mathbb{V}$	Negated Multiply-Accumulate
bfp_s16_scale()		$(\mathbb{V}\times\mathbb{S})\to\mathbb{V}$	Multiply Scalar
bfp_s16_abs()	X	$\mathbb{V} \to \mathbb{V}$	Absolute Values
bfp_s16_sum()		$\mathbb{V}\to\mathbb{S}$	Sum Elements
bfp_s16_dot()		$(\mathbb{V}\times\mathbb{V})\to\mathbb{S}$	Inner Product
bfp_s16_clip()	X	$(\mathbb{V}\times\mathbb{S}\times\mathbb{S})\to\mathbb{V}$	Clip Bounds
bfp_s16_rect()	X	$\mathbb{V} \to \mathbb{V}$	Rectify Elements
bfp_s16_to_bfp_s32()	X	$\mathbb{V} \to \mathbb{V}$	Convert to 32-bit
<i>bfp_s16_sqrt()</i>	X	$\mathbb{V} \to \mathbb{V}$	Square Root
bfp_s16_inverse()	X	$\mathbb{V} \to \mathbb{V}$	Multiplicative Inverse
bfp_s16_abs_sum()		$\mathbb{V} \to \mathbb{V}$	Absolute Sum Elements
bfp_s16_mean()		$\mathbb{V} \to \mathbb{V}$	Vector Mean Value
bfp_s16_energy()		$\mathbb{V}\to\mathbb{S}$	Vector Energy
bfp_s16_rms()		$\mathbb{V}\to\mathbb{S}$	Vector RMS Value
<i>bfp_s16_max()</i>		$\mathbb{V}\to\mathbb{S}$	Vector Max Element
bfp_s16_min()		$\mathbb{V}\to\mathbb{S}$	Vector Min Element
<pre>bfp_s16_max_elementwise()</pre>	X	$(\mathbb{V}\times\mathbb{V})\to\mathbb{V}$	Elementwise Max
<pre>bfp_s16_min_elementwise()</pre>	X	$(\mathbb{V}\times\mathbb{V})\to\mathbb{V}$	Elementwise Min
bfp_s16_argmax()		$\mathbb{V}\to\mathbb{S}$	Max Element Index
bfp_s16_argmin()		$\mathbb{V}\to\mathbb{S}$	Min Element Index
bfp_s16_accumulate()	X	$(\mathbb{V}\times\mathbb{V})\to\mathbb{V}$	Elementwise Accumulate

Table 4.4: 16-Bit BFP API - Quick Reference



Complex 32-bit BFP API Quick Reference

Function	EW	Signature	Brief
bfp_complex_s32_init()		$(\mathbb{V} \times \mathbb{S}) \to \mathbb{V}$	Initialize (static
bfp_complex_s32_alloc()		$\varnothing \to \mathbb{V}$	Initialize (dynamic
bfp_complex_s32_dealloc()		$\mathbb{V} \to \varnothing$	Deinitialize
bfp_complex_s32_set()	Х	$(\mathbb{V} \times \mathbb{S}) \to \mathbb{V}$	Set All Elements
<pre>bfp_complex_s32_use_exponent()</pre>		$(\mathbb{V} \times \mathbb{S}) \to \mathbb{V}$	Force Exponent
bfp_complex_s32_headroom()		$\mathbb{V} \to \mathbb{S}$	Get Headroom
bfp_complex_s32_shl()	Х	$(\mathbb{V}\times\mathbb{S})\to\mathbb{V}$	Shift Mantissas
bfp_complex_s32_real_mul()	Х	$(\mathbb{V}\times\mathbb{V})\to\mathbb{V}$	Real Vector Multiply
bfp_complex_s32_mul()	Х	$(\mathbb{V}\times\mathbb{V})\to\mathbb{V}$	Complex Vector Multiply
bfp_complex_s32_conj_mul()	Х	$(\mathbb{V}\times\mathbb{V})\to\mathbb{V}$	Complex Vector Conjugate Multiply
bfp_complex_s32_macc()	Х	$(\mathbb{V}\times\mathbb{V}\times\mathbb{V})\to\mathbb{V}$	Complex Vector Multiply-Accumulate
bfp_complex_s32_nmacc()	Х	$(\mathbb{V}\times\mathbb{V}\times\mathbb{V})\to\mathbb{V}$	Complex Vector Negated Multiply-
			Accumulate
bfp_complex_s32_conj_macc()	Х	$(\mathbb{V}\times\mathbb{V}\times\mathbb{V})\to\mathbb{V}$	Complex Vector Conjugate Multiply-
			Accumulate
bfp_complex_s32_conj_nmacc()	Х	$(\mathbb{V}\times\mathbb{V}\times\mathbb{V})\to\mathbb{V}$	Complex Vector Negated Conjugate
			Multiply-Accumulate
<pre>bfp_complex_s32_real_scale()</pre>		$(\mathbb{V}\times\mathbb{S})\to\mathbb{V}$	Real Scalar Multiply
<pre>bfp_complex_s32_scale()</pre>		$(\mathbb{V}\times\mathbb{S})\to\mathbb{V}$	Complex Scalar Multiply
bfp_complex_s32_add()	Х	$(\mathbb{V}\times\mathbb{V})\to\mathbb{V}$	Complex Vector Add
bfp_complex_s32_add_scalar()		$(\mathbb{V}\times\mathbb{S})\to\mathbb{V}$	Complex Scalar Add
bfp_complex_s32_sub()		$(\mathbb{V} \times \mathbb{V}) \to \mathbb{V}$	Complex Vector Subtract
bfp_complex_s32_to_bfp_complex_	s¥6()		Convert to 16-bit
<pre>bfp_complex_s32_squared_mag()</pre>	Х	$\mathbb{V} \to \mathbb{V}$	Squared Magnitude
bfp_complex_s32_mag()	Х	$\mathbb{V} \to \mathbb{V}$	Magnitude
bfp_complex_s32_sum()		$\mathbb{V}\to\mathbb{S}$	Vector Sum
<pre>bfp_complex_s32_conjugate()</pre>	Х	$\mathbb{V} \to \mathbb{V}$	Complex Conjugate
bfp_complex_s32_energy()		$\mathbb{V}\to\mathbb{S}$	Vector Energy
bfp_complex_s32_make()	Х	$(\mathbb{V} \times \mathbb{V}) \to \mathbb{V}$	Construct Complex From Real and Imag
<pre>bfp_complex_s32_real_part()</pre>	Х	$\mathbb{V} \to \mathbb{V}$	Real Part
<pre>bfp_complex_s32_imag_part()</pre>	Х	$\mathbb{V} \to \mathbb{V}$	Imag Part

Table 4.5: Complex 32-Bit BFP API - Quick Reference

Complex 16-bit BFP API Quick Reference

Function	EW	Signature	Brief
bfp_complex_s16_init()		$(\mathbb{V} \times \mathbb{S}) \to \mathbb{V}$	Initialize (static)
bfp_complex_s16_alloc()		$\varnothing \to \mathbb{V}$	Initialize (dynamic)
bfp_complex_s16_dealloc()		$\mathbb{V} \to \varnothing$	Deinitialize
bfp_complex_s16_set()	Х	$(\mathbb{V} \times \mathbb{S}) \to \mathbb{V}$	Set All Elements
<pre>bfp_complex_s16_use_exponent()</pre>		$(\mathbb{V} \times \mathbb{S}) \to \mathbb{V}$	Force Exponent
bfp_complex_s16_headroom()		$\mathbb{V} \to \mathbb{S}$	Get Headroom
<pre>bfp_complex_s16_shl()</pre>	Х	$(\mathbb{V} \times \mathbb{S}) \to \mathbb{V}$	Shift Mantissas
<pre>bfp_complex_s16_real_mul()</pre>	Х	$(\mathbb{V} \times \mathbb{V}) \to \mathbb{V}$	Real Vector Multiply
<pre>bfp_complex_s16_mul()</pre>	Х	$(\mathbb{V}\times\mathbb{V})\to\mathbb{V}$	Complex Vector Multiply
<pre>bfp_complex_s16_conj_mul()</pre>	Х	$(\mathbb{V}\times\mathbb{V})\to\mathbb{V}$	Complex Vector Conjugate Multiply
<pre>bfp_complex_s16_macc()</pre>	Х	$(\mathbb{V}\times\mathbb{V}\times\mathbb{V})\to\mathbb{V}$	Complex Vector Multiply-Accumulate
<pre>bfp_complex_s16_nmacc()</pre>	Х	$(\mathbb{V}\times\mathbb{V}\times\mathbb{V})\to\mathbb{V}$	Complex Vector Negated Multiply-
			Accumulate
<pre>bfp_complex_s16_conj_macc()</pre>	Х	$(\mathbb{V}\times\mathbb{V}\times\mathbb{V})\to\mathbb{V}$	Complex Vector Conjugate Multiply-
			Accumulate
bfp_complex_s16_conj_nmacc()	Х	$(\mathbb{V}\times\mathbb{V}\times\mathbb{V})\to\mathbb{V}$	Complex Vector Negated Conjugate
			Multiply-Accumulate
<pre>bfp_complex_s16_real_scale()</pre>		$(\mathbb{V}\times\mathbb{S})\to\mathbb{V}$	Real Scalar Multiply
bfp_complex_s16_scale()		$(\mathbb{V}\times\mathbb{S})\to\mathbb{V}$	Complex Scalar Multiply
<pre>bfp_complex_s16_add()</pre>	Х	$(\mathbb{V} \times \mathbb{V}) \to \mathbb{V}$	Complex Vector Add
bfp_complex_s16_add_scalar()		$(\mathbb{V}\times\mathbb{S})\to\mathbb{V}$	Complex Scalar Add
<pre>bfp_complex_s16_sub()</pre>		$(\mathbb{V}\times\mathbb{V})\to\mathbb{V}$	Complex Vector Subtract
<pre>bfp_complex_s16_to_bfp_complex_</pre>	s¥2()		Convert to 32-bit
<pre>bfp_complex_s16_squared_mag()</pre>	Х	$\mathbb{V} \to \mathbb{V}$	Squared Magnitude
bfp_complex_s16_sum()		$\mathbb{V}\to\mathbb{S}$	Vector Sum
<pre>bfp_complex_s16_mag()</pre>	Х	$\mathbb{V} \to \mathbb{V}$	Magnitude
<pre>bfp_complex_s16_conjugate()</pre>	Х	$\mathbb{V} \to \mathbb{V}$	Complex Conjugate
<pre>bfp_complex_s16_energy()</pre>		$\mathbb{V}\to\mathbb{S}$	Vector Energy

Table 4.6: Complex 16-Bit BFP API - Quick Reference

4.2.2 16-Bit Block Floating-Point API

group bfp_s16_api

Functions

Initialize a 16-bit BFP vector.

This function initializes each of the fields of BFP vector **a**.

data points to the memory buffer used to store elements of the vector, so it must be at least length2 bytes long, and must begin at a word-aligned address.

exp is the exponent assigned to the BFP vector. The logical value associated with the kth element of the vector after initialization is $data_k \cdot 2^{exp}$.

If calc_hr is false, a->hr is initialized to 0. Otherwise, the headroom of the the BFP vector is calculated and used to initialize a->hr.

Parameters

- a **[out]** BFP vector to initialize
- data [in] int16_t buffer used to back a
- exp [in] Exponent of BFP vector
- length [in] Number of elements in the BFP vector
- calc_hr [in] Boolean indicating whether the HR of the BFP vector should be calculated

bfp_s16_t bfp_s16_alloc(const unsigned length)

Dynamically allocate a 16-bit BFP vector from the heap.

If allocation was unsuccessful, the data field of the returned vector will be NULL, and the length field will be zero. Otherwise, data will point to the allocated memory and the length field will be the user-specified length. The length argument must not be zero.

Neither the BFP exponent, headroom, nor the elements of the allocated mantissa vector are set by this function. To set the BFP vector elements to a known value, use $bfp_s16_set()$ on the retuned BFP vector.

BFP vectors allocated using this function must be deallocated using *bfp_s16_dealloc()* to avoid a memory leak.

To initialize a BFP vector using static memory allocation, use *bfp_s16_init()* instead.

See also:

bfp_s16_dealloc, bfp_s16_init

Note: Dynamic allocation of BFP vectors relies on allocation from the heap, and offers no guarantees about the execution time. Use of this function in any time-critical section of code is highly discouraged.

Parameters

• length - [in] The length of the BFP vector to be allocated (in elements)

Returns

16-bit BFP vector

void bfp_s16_dealloc(bfp_s16_t *vector)

Deallocate a 16-bit BFP vector allocated by *bfp_s16_alloc()*.

Use this function to free the heap memory allocated by *bfp_s16_alloc()*.

BFP vectors whose mantissa buffer was (successfully) dynamically allocated have a flag set which indicates as much. This function can safely be called on any bfp_s16_t which has not had its flags or data manually manipulated, including:

• *bfp_s16_t* resulting from a successful call to *bfp_s16_alloc()*

- bfp_s16_t resulting from an unsuccessful call to bfp_s16_alloc()
- bfp_s16_t initialized with a call to bfp_s16_init()

In the latter two cases, this function does nothing. In the former, the data, length and flags fields of vector are cleared to zero.

See also:

bfp_s16_alloc

Parameters

• vector - [in] BFP vector to be deallocated.

void bfp_s16_set(bfp_s16_t *a, const int16_t b, const exponent_t exp)

Set all elements of a 16-bit BFP vector to a specified value.

The exponent of a is set to exp, and each element's mantissa is set to b.

After performing this operation, all elements will represent the same value $b \cdot 2^{exp}$.

a must have been initialized (see *bfp_s16_init(*)).

Parameters

- a [out] BFP vector to update
- ь [in] New value each mantissa is set to
- exp [in] New exponent for the BFP vector

headroom_t bfp_s16_headroom(bfp_s16_t *b)

Get the headroom of a 16-bit BFP vector.

The headroom of a vector is the number of bits its elements can be left-shifted without losing any information. It conveys information about the range of values that vector may contain, which is useful for determining how best to preserve precision in potentially lossy block floating-point operations.

In a BFP context, headroom applies to mantissas only, not exponents.

In particular, if the 16-bit mantissa vector \bar{x} has N bits of headroom, then for any element x_k of \bar{x}

 $-2^{15-N} \le x_k \le 2^{15-N}$

And for any element $X_k = x_k \cdot 2^{x_exp}$ of a complex BFP vector \bar{X}

 $-2^{15+x_exp-N} < X_k < 2^{15+x_exp-N}$

This function determines the headroom of b, updates b->hr with that value, and then returns b->hr.

Parameters

• b - BFP vector to get the headroom of

Returns

Headroom of BFP vector b

void bfp_s16_use_exponent(bfp_s16_t *a, const exponent_t exp)

Modify a 16-bit BFP vector to use a specified exponent.

This function forces BFP vector \bar{A} to use a specified exponent. The mantissa vector \bar{a} will be bit-shifted left or right to compensate for the changed exponent.

This function can be used, for example, before calling a fixed-point arithmetic function to ensure the underlying mantissa vector has the needed Q-format. As another example, this may be useful when communicating with peripheral devices (e.g. via I2S) that require sample data to be in a specified format.

Note that this sets the *current* encoding, and does not *fix* the exponent permanently (i.e. subsequent operations may change the exponent as usual).

If the required fixed-point Q-format is QX.Y, where Y is the number of fractional bits in the resulting mantissas, then the associated exponent (and value for parameter exp) is -Y.

a points to input BFP vector \overline{A} , with mantissa vector \overline{a} and exponent a_exp . a is updated in place to produce resulting BFP vector $\overline{\tilde{A}}$ with mantissa vector $\overline{\tilde{a}}$ and exponent \tilde{a}_exp .

exp is \tilde{a}_{exp} , the required exponent. $\Delta p = \tilde{a}_{exp} - a_{exp}$ is the required change in exponent.

If $\Delta p = 0$, the BFP vector is left unmodified.

If $\Delta p > 0$, the required exponent is larger than the current exponent and an arithmetic right-shift of Δp bits is applied to the mantissas \bar{a} . When applying a right-shift, precision may be lost by discarding the Δp least significant bits.

If $\Delta p < 0$, the required exponent is smaller than the current exponent and a left-shift of Δp bits is applied to the mantissas \bar{a} . When left-shifting, saturation logic will be applied such that any element that can't be represented exactly with the new exponent will saturate to the 16-bit saturation bounds.

The exponent and headroom of a are updated by this function.

Operation Performed:

$$\begin{split} \Delta p &= \tilde{a}_exp - a_exp \\ \tilde{a_k} \leftarrow sat_{16}(a_k \cdot 2^{-\Delta p}) \\ & \text{for } k \in 0 \dots (N-1) \\ & \text{where } N \text{ is the length of } \bar{A} \text{ (in elements)} \end{split}$$

Parameters

- a **[inout]** Input BFP vector \overline{A} / Output BFP vector \overline{A}
- exp **[in]** The required exponent, \tilde{a}_{exp}

void bfp_s16_sh1(bfp_s16_t *a, const bfp_s16_t *b, const left_shift_t b_shl)

Apply a left-shift to the mantissas of a 16-bit BFP vector.

Each mantissa of input BFP vector \overline{B} is left-shifted **b_shl** bits and stored in the corresponding element of output BFP vector \overline{A} .

This operation can be used to add or remove headroom from a BFP vector.

b_shl is the number of bits that each mantissa will be left-shifted. This shift is signed and arithmetic, so negative values for b_shl will right-shift the mantissas.

a and b must have been initialized (see *bfp_s16_init()*), and must be the same length.

This operation can be performed safely in-place on b.

Note that this operation bypasses the logic protecting the caller from saturation or underflows. Output values saturate to the symmetric 16-bit range (the open interval $(-2^{15}, 2^{15})$). To avoid saturation, **b_shl** should be no greater than the headroom of **b** (**b**->h**r**).



Operation Performed:

 $\begin{array}{l} a_k \leftarrow sat_{16}(\lfloor b_k \cdot 2^{b_shl} \rfloor) \\ \text{ for } k \in 0 \dots (N-1) \\ \text{ where } N \text{ is the length of } \bar{B} \\ \text{ and } b_k \text{ and } a_k \text{ are the } k \text{th mantissas from } \bar{B} \text{ and } \bar{A} \text{ respectively} \end{array}$

Parameters

- a **[out]** Output BFP vector \overline{A}
- ъ **[in]** Input BFP vector \overline{B}
- **b_shl [in]** Signed arithmetic left-shift to be applied to mantissas of \overline{B} .

void bfp_s16_add(bfp_s16_t *a, const bfp_s16_t *b, const bfp_s16_t *c)

Add two 16-bit BFP vectors together.

Add together two input BFP vectors \overline{B} and \overline{C} and store the result in BFP vector \overline{A} .

a, b and c must have been initialized (see *bfp_s16_init(*)), and must be the same length.

This operation can be performed safely in-place on ${\tt b}$ or c.

Operation Performed:

 $\bar{A} \leftarrow \bar{B} + \bar{C}$

Parameters

- a **[out]** Output BFP vector \overline{A}
- ъ **[in]** Input BFP vector \overline{B}
- c [in] Input BFP vector \bar{C}

void bfp_s16_add_scalar(bfp_s16_t *a, const bfp_s16_t *b, const float c)

Add a scalar to a 16-bit BFP vector.

Add a real scalar c to input BFP vector \overline{B} and store the result in BFP vector \overline{A} .

a, and b must have been initialized (see *bfp_s16_init()*), and must be the same length.

This operation can be performed safely in-place on ъ.

Operation Performed:

 $\bar{A} \leftarrow \bar{B} + c$

Parameters

- a **[out]** Output BFP vector \bar{A}
- ъ **[in]** Input BFP vector \bar{B}
- c [in] Input scalar c



void bfp_s16_sub(bfp_s16_t *a, const bfp_s16_t *b, const bfp_s16_t *c)

Subtract one 16-bit BFP vector from another.

Subtract input BFP vector \overline{C} from input BFP vector \overline{C} and store the result in BFP vector \overline{A} .

a, **b** and **c** must have been initialized (see *bfp_s16_init()*), and must be the same length.

This operation can be performed safely in-place on ъ or с.

Operation Performed:

 $\bar{A} \leftarrow \bar{B} - \bar{C}$

Parameters

- a **[out]** Output BFP vector \bar{A}
- ъ **[in]** Input BFP vector \overline{B}
- c [in] Input BFP vector \bar{C}

void bfp_s16_mul(bfp_s16_t *a, const bfp_s16_t *b, const bfp_s16_t *c)

Multiply one 16-bit BFP vector by another element-wise.

Multiply each element of input BFP vector \overline{B} by the corresponding element of input BFP vector \overline{C} and store the results in output BFP vector \overline{A} .

a, b and c must have been initialized (see *bfp_s16_init()*), and must be the same length.

This operation can be performed safely in-place on ъ or с.

Operation Performed:

 $\begin{array}{l} A_k \leftarrow B_k \cdot C_k \\ \text{for } k \in 0 \dots (N-1) \\ \text{where } N \text{ is the length of } \bar{B} \text{ and } \bar{C} \end{array}$

Parameters

- a Output BFP vector \bar{A}
- ъ Input BFP vector \bar{B}
- + c Input BFP vector \bar{C}

void bfp_s16_macc(bfp_s16_t *acc, const bfp_s16_t *b, const bfp_s16_t *c)

Multiply one 16-bit BFP vector by another element-wise and add the result to a third vector.

Operation Performed:

 $\begin{array}{l} A_k \leftarrow A_k + B_k \cdot C_k \\ \text{for } k \in 0 \dots (N-1) \\ \text{where } N \text{ is the length of } \bar{B} \text{ and } \bar{C} \end{array}$

Parameters

- acc [inout] Input/Output accumulator BFP vector \bar{A}
- ъ **[in]** Input BFP vector \overline{B}
- c [in] Input BFP vector \bar{C}

void bfp_s16_nmacc(bfp_s16_t *acc, const bfp_s16_t *b, const bfp_s16_t *c)

Multiply one 16-bit BFP vector by another element-wise and subtract the result from a third vector.

Operation Performed:

 $\begin{array}{l} A_k \leftarrow A_k - B_k \cdot C_k \\ \text{for } k \in 0 \dots (N-1) \\ \text{where } N \text{ is the length of } \bar{B} \text{ and } \bar{C} \end{array}$

Parameters

- acc [inout] Input/Output accumulator BFP vector \bar{A}
- ъ **[in]** Input BFP vector \overline{B}
- c [in] Input BFP vector \bar{C}

void bfp_s16_scale(bfp_s16_t *a, const bfp_s16_t *b, const float alpha)

Multiply a 16-bit BFP vector by a scalar.

Multiply input BFP vector \overline{B} by scalar $\alpha \cdot 2^{\alpha exp}$ and store the result in output BFP vector \overline{A} .

a and b must have been initialized (see *bfp_s16_init()*), and must be the same length.

alpha represents the scalar $\alpha \cdot 2^{\alpha_exp}$, where α is alpha.mant and α_exp is alpha.exp.

This operation can be performed safely in-place on ъ.

Operation Performed:

 $\bar{A} \leftarrow \bar{B} \cdot (\alpha \cdot 2^{\alpha _exp})$

Parameters

- a **[out]** Output BFP vector \bar{A}
- ъ **[in]** Input BFP vector \overline{B}
- alpha **[in]** Scalar by which \overline{B} is multiplied

void bfp_s16_abs(bfp_s16_t *a, const bfp_s16_t *b)

Get the absolute values of elements of a 16-bit BFP vector.

Compute the absolute value of each element B_k of input BFP vector \overline{B} and store the results in output BFP vector \overline{A} .

a and b must have been initialized (see *bfp_s16_init()*), and must be the same length.

This operation can be performed safely in-place on ъ.

Operation Performed:

 $A_k \leftarrow |B_k|$

for
$$k \in 0 \dots (N-1)$$

where N is the length of \bar{B}

Parameters

- a **[out]** Output BFP vector \overline{A}
- ъ **[in]** Input BFP vector \overline{B}

float_s32_t bfp_s16_sum(const bfp_s16_t *b)

Sum the elements of a 16-bit BFP vector.

Sum the elements of input BFP vector \overline{B} to get a result $A = a \cdot 2^{a_exp}$, which is returned. The returned value has a 32-bit mantissa.

ь must have been initialized (see *bfp_s16_init(*)).

Operation Performed:

$$A \leftarrow \sum_{k=0}^{N-1} \left(B_k \right)$$

where N is the length of \bar{B}

Parameters

• ъ – **[in]** Input BFP vector \overline{B}

Returns

A, the sum of elements of $ar{B}$

float_s64_t bfp_s16_dot(const bfp_s16_t *b, const bfp_s16_t *c)

Compute the inner product of two 16-bit BFP vectors.

Adds together the element-wise products of input BFP vectors \overline{B} and \overline{C} for a result $A = a \cdot 2^{a_exp}$, where a is the 64-bit mantissa of the result and a_exp is its associated exponent. A is returned.

b and c must have been initialized (see *bfp_s16_init()*), and must be the same length.

Operation Performed:

$$a \cdot 2^{a_exp} \leftarrow \sum_{k=0}^{N-1} (B_k \cdot C_k)$$

where N is the length of \bar{B} and \bar{C}

Parameters

- ъ **[in]** Input BFP vector \overline{B}
- c [in] Input BFP vector \bar{C}

Returns

A, the inner product of vectors \bar{B} and \bar{C}



Clamp the elements of a 16-bit BFP vector to a specified range.

Each element A_k of output BFP vector \overline{A} is set to the corresponding element B_k of input BFP vector \overline{B} if it is in the range $[L \cdot 2^{bound_exp}, U \cdot 2^{bound_exp}]$, otherwise it is set to the nearest value inside that range.

a and b must have been initialized (see *bfp_s16_init()*), and must be the same length.

This operation can be performed safely in-place on ъ.

Operation Performed:

$$\begin{split} A_k \leftarrow \begin{cases} L \cdot 2^{bound_exp} & B_k < L \cdot 2^{bound_exp} \\ U \cdot 2^{bound_exp} & B_k > U \cdot 2^{bound_exp} \\ B_k & otherwise \end{cases} \\ \text{for } k \in 0 \dots (N-1) \\ \text{where } N \text{ is the length of } \bar{B} \end{split}$$

Parameters

- a **[out]** Output BFP vector \bar{A}
- ъ **[in]** Input BFP vector \overline{B}
- lower_bound [in] Mantissa of the lower clipping bound, L
- upper_bound [in] Mantissa of the upper clipping bound, U
- bound_exp [in] Shared exponent of the clipping bounds

void bfp_s16_rect(bfp_s16_t *a, const bfp_s16_t *b)

Rectify a 16-bit BFP vector.

Each element A_k of output BFP vector \overline{A} is set to the corresponding element B_k of input BFP vector \overline{B} if it is non-negative, otherwise it is set to 0.

a and b must have been initialized (see *bfp_s16_init()*), and must be the same length.

This operation can be performed safely in-place on ъ.

Operation Performed:

$$\begin{split} A_k \leftarrow \begin{cases} 0 & B_k < 0 \\ B_k & otherwise \\ & \text{for } k \in 0 \dots (N-1) \\ & \text{where } N \text{ is the length of } \bar{B} \end{split}$$

Parameters

- a **[out]** Output BFP vector \bar{A}
- ъ **[in]** Input BFP vector \overline{B}

void bfp_s16_to_bfp_s32(bfp_s32_t *a, const bfp_s16_t *b)

Convert a 16-bit BFP vector into a 32-bit BFP vector.

Increases the bit-depth of each 16-bit element B_k of input BFP vector \overline{B} to 32 bits, and stores the 32-bit result in the corresponding element A_k of output BFP vector \overline{A} .

a and b must have been initialized (see *bfp_s16_init(*) and *bfp_s32_init(*)), and must be the same length.

Operation Performed:

 $\begin{array}{c} A_k \stackrel{32-bit}{\leftarrow} B_k \\ \text{ for } k \in 0 \dots (N-1) \\ \text{ where } N \text{ is the length of } \bar{B} \end{array}$

Parameters

• a – **[out]** Output BFP vector \overline{A}

• ъ – **[in]** Input BFP vector \overline{B}

void bfp_s16_sqrt(bfp_s16_t *a, const bfp_s16_t *b)

Get the square roots of elements of a 16-bit BFP vector.

Computes the square root of each element B_k of input BFP vector \overline{B} and stores the results in output BFP vector \overline{A} .

a and b must have been initialized (see *bfp_s16_init()*), and must be the same length.

This operation can be performed safely in-place on ъ.

Operation Performed:

 $\begin{array}{l} A_k \leftarrow \sqrt{B_k} \\ & \text{for } k \in 0 \dots (N-1) \\ & \text{where } N \text{ is the length of } \bar{B} \end{array}$

Notes

- Only the XMATH_BFP_SQRT_DEPTH_S16 (see xmath_conf.h) most significant bits of each result are computed.
- This function only computes real roots. For any $B_k < 0$, the corresponding output A_k is set to 0.

Parameters

- a **[out]** Output BFP vector \overline{A}
- ъ **[in]** Input BFP vector \bar{B}



void bfp_s16_inverse(bfp_s16_t *a, const bfp_s16_t *b)

Get the inverses of elements of a 16-bit BFP vector.

Computes the inverse of each element B_k of input BFP vector \overline{B} and stores the results in output BFP vector \overline{A} .

a and b must have been initialized (see *bfp_s16_init()*), and must be the same length.

This operation can be performed safely in-place on ъ.

Operation Performed:

 $\begin{array}{l} A_k \leftarrow B_k^{-1} \\ \text{for } k \in 0 \ ... \ (N-1) \\ \text{where } N \text{ is the length of } \bar{B} \end{array}$

Parameters

• a – **[out]** Output BFP vector \bar{A}

• ъ – **[in]** Input BFP vector \overline{B}

float_s32_t bfp_s16_abs_sum(const bfp_s16_t *b)

Sum the absolute values of elements of a 16-bit BFP vector.

Sum the absolute values of elements of input BFP vector \overline{B} for a result $A = a \cdot 2^{a_exp}$, where a is a 32-bit mantissa and a_exp is its associated exponent. A is returned.

ь must have been initialized (see *bfp_s16_init(*)).

Operation Performed:

$$A \leftarrow \sum_{k=0}^{N-1} |A_k|$$

where N is the length of \bar{B}

Parameters

• ъ – **[in]** Input BFP vector \overline{B}

Returns

A, the sum of absolute values of elements of \bar{B}

float bfp_s16_mean(const bfp_s16_t *b)

Get the mean value of a 16-bit BFP vector.

Computes $A = a \cdot 2^{a_exp}$, the mean value of elements of input BFP vector \overline{B} , where *a* is the 16-bit mantissa of the result, and a_exp is its associated exponent. *A* is returned.

ь must have been initialized (see *bfp_s16_init(*)).

$$A \leftarrow \frac{1}{N} \sum_{k=0}^{N-1} \left(B_k \right)$$

where N is the length of \bar{B}

Parameters

• ъ – **[in]** Input BFP vector \overline{B}

Returns

A, the mean value of \bar{B} 's elements

float_s64_t bfp_s16_energy(const bfp_s16_t *b)

Get the energy (sum of squared of elements) of a 16-bit BFP vector.

Computes $A = a \cdot 2^{a_exp}$, the sum of squares of elements of input BFP vector \overline{B} , where *a* is the 64-bit mantissa of the result, and a_exp is its associated exponent. *A* is returned.

ь must have been initialized (see *bfp_s16_init(*)).

Operation Performed:

$$A \leftarrow \sum_{k=0}^{N-1} \left(B_k^2 \right)$$

where N is the length of \bar{B}

Parameters

• ъ – **[in]** Input BFP vector \overline{B}

Returns

A, \bar{B} 's energy

float_s32_t bfp_s16_rms(const bfp_s16_t *b)

Get the RMS value of elements of a 16-bit BFP vector.

Computes $A = a \cdot 2^{a_exp}$, the RMS value of elements of input BFP vector \overline{B} , where *a* is the 32-bit mantissa of the result, and a_exp is its associated exponent. *A* is returned.

The RMS (root-mean-square) value of a vector is the square root of the sum of the squares of the vector's elements.

ь must have been initialized (see *bfp_s16_init(*)).

Operation Performed:

$$A \leftarrow \sqrt{\frac{1}{N} \sum_{k=0}^{N-1} (B_k^2)}$$

where N is the length of \bar{B}

• **b** – **[in]** Input BFP vector \overline{B}

Returns

A , the RMS value of $\bar{B}{}^{\prime}{\rm s}$ elements

float bfp_s16_max(const bfp_s16_t *b)

Get the maximum value of a 16-bit BFP vector.

Finds *A*, the maximum value among elements of input BFP vector \overline{B} . *A* is returned by this function. **b** must have been initialized (see *bfp_s16_init(*)).

Operation Performed:

 $\begin{aligned} A \leftarrow max\left(B_0, B_1, ..., B_{N-1}\right) \\ \text{where } N \text{ is the length of } \bar{B} \end{aligned}$

Parameters

• ъ – [in] Input vector

Returns

A, the value of \bar{B} 's maximum element

void bfp_s16_max_elementwise(bfp_s16_t *a, const bfp_s16_t *b, const bfp_s16_t *c)

Get the element-wise maximum of two 16-bit BFP vectors.

Each element of output vector \bar{A} is set to the maximum of the corresponding elements in the input vectors \bar{B} and \bar{C} .

a, b and c must have been initialized (see *bfp_s16_init()*), and must be the same length.

This operation can be performed safely in-place on ъ, but not on с.

Operation Performed:

 $\begin{aligned} A_k \leftarrow max(B_k,C_k) \\ \text{for } k \in 0 \dots (N-1) \\ \text{where } N \text{ is the length of } \bar{B} \text{ and } \bar{C} \end{aligned}$

Parameters

- a Output BFP vector \bar{A}
- **b** Input BFP vector \bar{B}
- c Input BFP vector \bar{C}

float bfp_s16_min(const bfp_s16_t *b)

Get the minimum value of a 16-bit BFP vector.

Finds *A*, the minimum value among elements of input BFP vector \overline{B} . *A* is returned by this function. **b** must have been initialized (see *bfp_s16_init()*).

 $A \leftarrow \min(B_0, B_1, ..., B_{N-1})$ where N is the length of \overline{B}

Parameters

• ъ – [in] Input vector

Returns

A, the value of \bar{B} 's minimum element

void bfp_s16_min_elementwise(bfp_s16_t *a, const bfp_s16_t *b, const bfp_s16_t *c)

Get the element-wise minimum of two 16-bit BFP vectors.

Each element of output vector \bar{A} is set to the minimum of the corresponding elements in the input vectors \bar{B} and \bar{C} .

a, b and c must have been initialized (see *bfp_s16_init(*)), and must be the same length.

This operation can be performed safely in-place on ъ, but not on с.

Operation Performed:

 $\begin{array}{l} A_k \leftarrow \min(B_k,C_k) \\ \text{ for } k \in 0 \dots (N-1) \\ \text{ where } N \text{ is the length of } \bar{B} \text{ and } \bar{C} \end{array}$

Parameters

- a Output BFP vector \bar{A}
- **b** Input BFP vector \bar{B}
- c Input BFP vector \bar{C}

unsigned bfp_s16_argmax(const bfp_s16_t *b)

Get the index of the maximum value of a 16-bit BFP vector.

Finds *a*, the index of the maximum value among the elements of input BFP vector \overline{B} . *a* is returned by this function.

If i is the value returned, then the maximum value in \overline{B} is ldexp(b->data[i],b->exp).

Operation Performed:

 $\begin{aligned} a \leftarrow argmax_k \ (b_k) \\ & \text{for } k \in 0 \dots (N-1) \\ & \text{where } N \text{ is the length of } \bar{B} \end{aligned}$

Notes

• If there is a tie for maximum value, the lowest tying index is returned.

• ъ – [in] Input vector

Returns

a, the index of the maximum value from $ar{B}$

unsigned bfp_s16_argmin(const bfp_s16_t *b)

Get the index of the minimum value of a 16-bit BFP vector.

Finds *a*, the index of the minimum value among the elements of input BFP vector \overline{B} . *a* is returned by this function.

If i is the value returned then the minimum value in \overline{B} is ldexp(b->data[i], b->exp).

Operation Performed:

 $\begin{aligned} a \leftarrow argmin_k \left(b_k \right) \\ & \text{for } k \in 0 \dots \left(N-1 \right) \\ & \text{where } N \text{ is the length of } \bar{B} \end{aligned}$

Notes

• If there is a tie for minimum value, the lowest tying index is returned.

Parameters

• ъ – [in] Input vector

Returns

a, the index of the minimum value from $ar{B}$

headroom_t bfp_s16_accumulate(split_acc_s32_t a[], const exponent_t a_exp, const bfp_s16_t *b)

Accumulate a 16-bit BFP vector into a 32-bit accumulator vector.

This function is used for efficiently accumulating a series of 16-bit BFP vectors into a 32-bit vector. Each call to this function adds a BFP vector \overline{B} into the persistent 32-bit accumulator vector \overline{A} .

Eventually the value of \overline{A} will be needed for something other than simple accumulation, which requires converting from the XS3-native split accumulator representation given by the *split_acc_s32_t* struct, into a standard vector of *int32_t*. This can be accomplished using *vect_s32_merge_accs()*. From there, the *int32_t* vector can be dropped to a 16-bit vector with *vect_s32_to_vect_s16()* if needed.

Note, in order for this operation to work, $b_{exp} - a_{exp}$ must be no greater than 14.

Operation Performed:

 $\bar{A} \leftarrow \bar{A} + \bar{B}$

Proper use of this function requires some book-keeping on the part of the caller. In particular, the caller is responsible for tracking the exponent and monitoring the headroom of the accumulator vector \bar{A} .

Usage

To begin a sequence of accumulation, start by clearing the contents of \overline{A} to all zeros. Then, an appropriate exponent for \overline{A} must be chosen. The only hard constraint is that the accumulator exponent, a_exp must be within 14 of \overline{B} 's exponent, b_exp. If b_exp is unknown, the caller may choose to wait until the first \overline{B} is available before initializing a_exp.

As vectors are accumulated into \bar{A} with multiple calls to this function, it becomes possible for \bar{A} to saturate for some element. Each call to this function returns the headroom of \bar{A} (note: no more than 15 bits of headroom will be reported). If \bar{A} has at least 1 bit of headroom, then a call to this function is guarranteed not to saturate.

The larger a_exp is compared to each b_exp , the more 16-bit vectors can be accumulated before saturation becomes possible (and by virtue of that, the more efficiently accumulation can take place.). On the other hand, as long as $a_exp \le b_exp$, there is no precision loss during accumulation. It is the responsibility of the caller to manage this trade-off.

If and when this function reports that \overline{A} has 0 headroom, if further accumulation is needed, the caller can handle this by increasing **a_exp**. Increasing **a_exp** will require that the contents of the mantissa vector \overline{a} be right-shifted to avoid corrupting the value of \overline{A} , making room for further accumulation in the process. Shifting the split accumulators can be accomplished with a call to vect_split_acc_s32_shr().

Finally, when accumulation is complete or the accumulator values must be used elsewhere, the split accumulator vector can be converted to simple int32_t vector with a call to vect_s32_merge_accs().

Parameters

- a [inout] Mantissas of accumulator vector \bar{A}
- a_exp [in] Exponent of accumulator vector \bar{A}
- b [in] Input vector \overline{B}

Returns

Headroom of \overline{A} (up to 15 bits)

4.2.3 32-Bit Block Floating-Point API

group bfp_s32_api

Functions

void bfp_s32_init(bfp_s32_t *a, int32_t *data, const exponent_t exp, const unsigned length, const unsigned calc_hr)

Initialize a 32-bit BFP vector.

This function initializes each of the fields of BFP vector **a**.

data points to the memory buffer used to store elements of the vector, so it must be at least length
 4 bytes long, and must begin at a word-aligned address.

exp is the exponent assigned to the BFP vector. The logical value associated with the kth element of the vector after initialization is $data_k \cdot 2^{exp}$.

If calc_hr is false, a->hr is initialized to 0. Otherwise, the headroom of the the BFP vector is calculated and used to initialize a->hr.

Parameters

• a - [out] BFP vector to initialize

- data [in] int32_t buffer used to back a
- exp [in] Exponent of BFP vector
- length [in] Number of elements in the BFP vector
- calc_hr [in] Boolean indicating whether the HR of the BFP vector should be calculated

bfp_s32_t bfp_s32_alloc(unsigned length)

Dynamically allocate a 32-bit BFP vector from the heap.

If allocation was unsuccessful, the data field of the returned vector will be NULL, and the length field will be zero. Otherwise, data will point to the allocated memory and the length field will be the user-specified length. The length argument must not be zero.

Neither the BFP exponent, headroom, nor the elements of the allocated mantissa vector are set by this function. To set the BFP vector elements to a known value, use *bfp_s32_set()* on the retuned BFP vector.

BFP vectors allocated using this function must be deallocated using *bfp_s32_dealloc()* to avoid a memory leak.

To initialize a BFP vector using static memory allocation, use *bfp_s32_init()* instead.

See also:

bfp_s32_dealloc, bfp_s32_init

Note: This function always allocates an extra 2 elements so that $bfp_fft_unpack_mono()$ can safely be used, but these two elements will NOT be reflected in the returned vector length.

Note: Dynamic allocation of BFP vectors relies on allocation from the heap, and offers no guarantees about the execution time. Use of this function in any time-critical section of code is highly discouraged.

Parameters

• length – **[in]** The length of the BFP vector to be allocated (in elements)

Returns

32-bit BFP vector

void bfp_s32_dealloc(bfp_s32_t *vector)

Deallocate a 32-bit BFP vector allocated by *bfp_s32_alloc()*.

Use this function to free the heap memory allocated by *bfp_s32_alloc()*.

BFP vectors whose mantissa buffer was (successfully) dynamically allocated have a flag set which indicates as much. This function can safely be called on any *bfp_s32_t* which has not had its flags or data manually manipulated, including:

- bfp_s32_t resulting from a successful call to bfp_s32_alloc()
- bfp_s32_t resulting from an unsuccessful call to bfp_s32_alloc()

bfp_s32_t initialized with a call to bfp_s32_init()

In the latter two cases, this function does nothing. In the former, the data, length and flags fields of vector are cleared to zero.

See also:

bfp_s32_alloc

Parameters

• vector - **[in]** BFP vector to be deallocated.

void bfp_s32_set(bfp_s32_t *a, const int32_t b, const exponent_t exp)

Set all elements of a 32-bit BFP vector to a specified value.

The exponent of a is set to exp, and each element's mantissa is set to b.

After performing this operation, all elements will represent the same value $b \cdot 2^{exp}$.

a must have been initialized (see *bfp_s32_init(*)).

Parameters

- a [out] BFP vector to update
- b [in] New value each mantissa is set to
- exp [in] New exponent for the BFP vector

void bfp_s32_use_exponent(bfp_s32_t *a, const exponent_t exp)

Modify a 32-bit BFP vector to use a specified exponent.

This function forces BFP vector \overline{A} to use a specified exponent. The mantissa vector \overline{a} will be bit-shifted left or right to compensate for the changed exponent.

This function can be used, for example, before calling a fixed-point arithmetic function to ensure the underlying mantissa vector has the needed Q-format. As another example, this may be useful when communicating with peripheral devices (e.g. via I2S) that require sample data to be in a specified format.

Note that this sets the *current* encoding, and does not *fix* the exponent permanently (i.e. subsequent operations may change the exponent as usual).

If the required fixed-point Q-format is QX.Y, where Y is the number of fractional bits in the resulting mantissas, then the associated exponent (and value for parameter exp) is -Y.

a points to input BFP vector \overline{A} , with mantissa vector \overline{a} and exponent a_exp . a is updated in place to produce resulting BFP vector \widetilde{A} with mantissa vector \widetilde{a} and exponent \widetilde{a}_exp .

exp is \tilde{a}_{exp} , the required exponent. $\Delta p = \tilde{a}_{exp} - a_{exp}$ is the required change in exponent.

If $\Delta p = 0$, the BFP vector is left unmodified.

If $\Delta p > 0$, the required exponent is larger than the current exponent and an arithmetic right-shift of Δp bits is applied to the mantissas \bar{a} . When applying a right-shift, precision may be lost by discarding the Δp least significant bits.

If $\Delta p < 0$, the required exponent is smaller than the current exponent and a left-shift of Δp bits is applied to the mantissas \bar{a} . When left-shifting, saturation logic will be applied such that any element that can't be represented exactly with the new exponent will saturate to the 32-bit saturation bounds.

The exponent and headroom of a are updated by this function.

$$\begin{split} \Delta p &= \tilde{a}_exp - a_exp \\ \tilde{a_k} \leftarrow sat_{32}(a_k \cdot 2^{-\Delta p}) \\ &\text{ for } k \in 0 \dots (N-1) \\ &\text{ where } N \text{ is the length of } \bar{A} \text{ (in elements)} \end{split}$$

Parameters

- a [inout] Input BFP vector \overline{A} / Output BFP vector \widetilde{A}
- exp [in] The required exponent, \tilde{a}_{exp}

headroom_t bfp_s32_headroom(bfp_s32_t *b)

Get the headroom of a 32-bit BFP vector.

The headroom of a vector is the number of bits its elements can be left-shifted without losing any information. It conveys information about the range of values that vector may contain, which is useful for determining how best to preserve precision in potentially lossy block floating-point operations.

In a BFP context, headroom applies to mantissas only, not exponents.

In particular, if the 32-bit mantissa vector \bar{x} has N bits of headroom, then for any element x_k of \bar{x}

 $-2^{31-N} \le x_k < 2^{31-N}$

And for any element $X_k = x_k \cdot 2^{x_exp}$ of a complex BFP vector \bar{X}

 $-2^{31+x_exp-N} < X_k < 2^{31+x_exp-N}$

This function determines the headroom of b, updates b->hr with that value, and then returns b->hr.

Parameters

• ъ – BFP vector to get the headroom of

Returns

Headroom of BFP vector b

void bfp_s32_sh1(bfp_s32_t *a, const bfp_s32_t *b, const left_shift_t b_shl)

Apply a left-shift to the mantissas of a 32-bit BFP vector.

Each mantissa of input BFP vector \overline{B} is left-shifted **b_shl** bits and stored in the corresponding element of output BFP vector \overline{A} .

This operation can be used to add or remove headroom from a BFP vector.

b_shl is the number of bits that each mantissa will be left-shifted. This shift is signed and arithmetic, so negative values for b_shl will right-shift the mantissas.

a and b must have been initialized (see *bfp_s32_init(*)), and must be the same length.

This operation can be performed safely in-place on b.

Note that this operation bypasses the logic protecting the caller from saturation or underflows. Output values saturate to the symmetric 32-bit range (the open interval $(-2^{31}, 2^{31})$). To avoid saturation, **b_sh1** should be no greater than the headroom of **b** (**b**->h**r**).

 $\begin{array}{l} a_k \leftarrow sat_{32}(\lfloor b_k \cdot 2^{b_shl} \rfloor) \\ \text{ for } k \in 0 \dots (N-1) \\ \text{ where } N \text{ is the length of } \bar{B} \\ \text{ and } b_k \text{ and } a_k \text{ are the } k\text{th mantissas from } \bar{B} \text{ and } \bar{A} \text{ respectively} \end{array}$

Parameters

- a **[out]** Output BFP vector \bar{A}
- ъ **[in]** Input BFP vector \overline{B}
- $b_{shl} [in]$ Signed arithmetic left-shift to be applied to mantissas of \overline{B} .

void bfp_s32_add(bfp_s32_t *a, const bfp_s32_t *b, const bfp_s32_t *c)

Add two 32-bit BFP vectors together.

Add together two input BFP vectors \bar{B} and \bar{C} and store the result in BFP vector \bar{A} .

a, b and c must have been initialized (see *bfp_s32_init()*), and must be the same length.

This operation can be performed safely in-place on ъ or с.

Operation Performed:

 $\bar{A} \leftarrow \bar{B} + \bar{C}$

Parameters

- a **[out]** Output BFP vector \bar{A}
- ъ **[in]** Input BFP vector \overline{B}
- c [in] Input BFP vector \bar{C}

void bfp_s32_add_scalar(bfp_s32_t *a, const bfp_s32_t *b, const float_s32_t c)

Add a scalar to a 32-bit BFP vector.

Add a real scalar c to input BFP vector \overline{B} and store the result in BFP vector \overline{A} .

a, and b must have been initialized (see *bfp_s32_init(*)), and must be the same length.

This operation can be performed safely in-place on b.

Operation Performed:

 $\bar{A} \leftarrow \bar{B} + c$

- a **[out]** Output BFP vector \bar{A}
- ъ **[in]** Input BFP vector \overline{B}
- c [in] Input scalar c

void bfp_s32_sub(bfp_s32_t *a, const bfp_s32_t *b, const bfp_s32_t *c)

Subtract one 32-bit BFP vector from another.

Subtract input BFP vector \overline{C} from input BFP vector \overline{C} and store the result in BFP vector \overline{A} .

a, **b** and **c** must have been initialized (see *bfp_s32_init(*)), and must be the same length.

This operation can be performed safely in-place on ъ or с.

Operation Performed:

 $\bar{A} \leftarrow \bar{B} - \bar{C}$

Parameters

- a **[out]** Output BFP vector \bar{A}
- ъ **[in]** Input BFP vector \overline{B}
- c [in] Input BFP vector \bar{C}

void bfp_s32_mul(bfp_s32_t *a, const bfp_s32_t *b, const bfp_s32_t *c)

Multiply one 32-bit BFP vector by another element-wise.

Multiply each element of input BFP vector \overline{B} by the corresponding element of input BFP vector \overline{C} and store the results in output BFP vector \overline{A} .

a, **b** and **c** must have been initialized (see *bfp_s32_init(*)), and must be the same length.

This operation can be performed safely in-place on ъ or с.

Operation Performed:

 $\begin{array}{l} A_k \leftarrow B_k \cdot C_k \\ \text{for } k \in 0 \dots (N-1) \\ \text{where } N \text{ is the length of } \bar{B} \text{ and } \bar{C} \end{array}$

Parameters

- a Output BFP vector \bar{A}
- **b** Input BFP vector \bar{B}
- c Input BFP vector \bar{C}

void bfp_s32_macc(bfp_s32_t *acc, const bfp_s32_t *b, const bfp_s32_t *c)

Multiply one 32-bit BFP vector by another element-wise and add the result to a third vector.

Operation Performed:

 $\begin{array}{l} A_k \leftarrow A_k + B_k \cdot C_k \\ \text{for } k \in 0 \dots (N-1) \\ \text{where } N \text{ is the length of } \bar{B} \text{ and } \bar{C} \end{array}$

- acc [inout] Input/Output accumulator BFP vector \bar{A}
- ъ **[in]** Input BFP vector \overline{B}
- c [in] Input BFP vector \bar{C}

void bfp_s32_nmacc(bfp_s32_t *acc, const bfp_s32_t *b, const bfp_s32_t *c)

Multiply one 32-bit BFP vector by another element-wise and subtract the result from a third vector.

Operation Performed:

 $\begin{array}{l} A_k \leftarrow A_k - B_k \cdot C_k \\ \text{for } k \in 0 \dots (N-1) \\ \text{where } N \text{ is the length of } \bar{B} \text{ and } \bar{C} \end{array}$

Parameters

- acc [inout] Input/Output accumulator BFP vector \bar{A}
- ъ **[in]** Input BFP vector \overline{B}
- c [in] Input BFP vector \bar{C}

void bfp_s32_scale(bfp_s32_t *a, const bfp_s32_t *b, const float_s32_t alpha)

Multiply a 32-bit BFP vector by a scalar.

Multiply input BFP vector \overline{B} by scalar $\alpha \cdot 2^{\alpha_{-}exp}$ and store the result in output BFP vector \overline{A} .

a and b must have been initialized (see *bfp_s32_init()*), and must be the same length.

alpha represents the scalar $\alpha \cdot 2^{\alpha_exp}$, where α is alpha.mant and α_exp is alpha.exp.

This operation can be performed safely in-place on ъ.

Operation Performed:

 $\bar{A} \leftarrow \bar{B} \cdot (\alpha \cdot 2^{\alpha exp})$

Parameters

- a **[out]** Output BFP vector \bar{A}
- ъ **[in]** Input BFP vector \overline{B}
- alpha **[in]** Scalar by which \overline{B} is multiplied

void bfp_s32_abs(bfp_s32_t *a, const bfp_s32_t *b)

Get the absolute values of elements of a 32-bit BFP vector.

Compute the absolute value of each element B_k of input BFP vector \overline{B} and store the results in output BFP vector \overline{A} .

a and b must have been initialized (see *bfp_s32_init()*), and must be the same length.

This operation can be performed safely in-place on ъ.

 $A_k \leftarrow |B_k|$ for $k \in 0 \dots (N-1)$ where N is the length of \bar{B}

Parameters

- a **[out]** Output BFP vector \bar{A}
- ъ **[in]** Input BFP vector \overline{B}

float_s64_t bfp_s32_sum(const bfp_s32_t *b)

Sum the elements of a 32-bit BFP vector.

Sum the elements of input BFP vector \overline{B} to get a result $A = a \cdot 2^{a_exp}$, which is returned. The returned value has a 64-bit mantissa.

ь must have been initialized (see *bfp_s32_init(*)).

Operation Performed:

$$A \leftarrow \sum_{k=0}^{N-1} \left(B_k \right)$$

where N is the length of \bar{B}

Parameters

• ъ – **[in]** Input BFP vector \bar{B}

Returns

A, the sum of elements of $ar{B}$

float_s64_t bfp_s32_dot(const bfp_s32_t *b, const bfp_s32_t *c)

Compute the inner product of two 32-bit BFP vectors.

Adds together the element-wise products of input BFP vectors \overline{B} and \overline{C} for a result $A = a \cdot 2^{a_exp}$, where a is the 64-bit mantissa of the result and a_exp is its associated exponent. A is returned.

ь and с must have been initialized (see *bfp_s32_init(*)), and must be the same length.

Operation Performed:

$$a \cdot 2^{a_exp} \leftarrow \sum_{k=0}^{N-1} (B_k \cdot C_k)$$

where N is the length of \bar{B} and \bar{C}

Parameters

- ъ **[in]** Input BFP vector \overline{B}
- c [in] Input BFP vector \bar{C}

Returns

A, the inner product of vectors \bar{B} and \bar{C}



Clamp the elements of a 32-bit BFP vector to a specified range.

Each element A_k of output BFP vector \overline{A} is set to the corresponding element B_k of input BFP vector \overline{B} if it is in the range $[L \cdot 2^{bound_exp}, U \cdot 2^{bound_exp}]$, otherwise it is set to the nearest value inside that range.

a and b must have been initialized (see *bfp_s32_init()*), and must be the same length.

This operation can be performed safely in-place on ъ.

Operation Performed:

$$\begin{split} A_k \leftarrow \begin{cases} L \cdot 2^{bound_exp} & B_k < L \cdot 2^{bound_exp} \\ U \cdot 2^{bound_exp} & B_k > U \cdot 2^{bound_exp} \\ B_k & otherwise \end{cases} \\ \text{for } k \in 0 \dots (N-1) \\ \text{where } N \text{ is the length of } \bar{B} \end{split}$$

Parameters

- a **[out]** Output BFP vector \bar{A}
- ъ **[in]** Input BFP vector \overline{B}
- lower_bound [in] Mantissa of the lower clipping bound, L
- upper_bound [in] Mantissa of the upper clipping bound, U
- bound_exp [in] Shared exponent of the clipping bounds

void bfp_s32_rect(bfp_s32_t *a, const bfp_s32_t *b)

Rectify a 32-bit BFP vector.

Each element A_k of output BFP vector \overline{A} is set to the corresponding element B_k of input BFP vector \overline{B} if it is non-negative, otherwise it is set to 0.

a and b must have been initialized (see *bfp_s32_init()*), and must be the same length.

This operation can be performed safely in-place on b.

Operation Performed:

$$\begin{split} A_k \leftarrow \begin{cases} 0 & B_k < 0 \\ B_k & otherwise \\ & \text{for } k \in 0 \dots (N-1) \\ & \text{where } N \text{ is the length of } \bar{B} \end{split}$$

- a **[out]** Output BFP vector \bar{A}
- ъ **[in]** Input BFP vector \bar{B}

void bfp_s32_to_bfp_s16(bfp_s16_t *a, const bfp_s32_t *b)

Convert a 32-bit BFP vector into a 16-bit BFP vector.

Reduces the bit-depth of each 32-bit element B_k of input BFP vector \overline{B} to 16 bits, and stores the 16-bit result in the corresponding element A_k of output BFP vector \overline{A} .

a and b must have been initialized (see *bfp_s32_init(*) and *bfp_s16_init(*)), and must be the same length.

As much precision as possible will be retained.

Operation Performed:

 $\begin{array}{c} A_k \stackrel{16-bit}{\longleftarrow} B_k \\ & \text{for } k \in 0 \dots (N-1) \\ & \text{where } N \text{ is the length of } \bar{B} \end{array}$

Parameters

- a **[out]** Output BFP vector \bar{A}
- ъ **[in]** Input BFP vector \overline{B}

void bfp_s32_sqrt(bfp_s32_t *a, const bfp_s32_t *b)

Get the square roots of elements of a 32-bit BFP vector.

Computes the square root of each element B_k of input BFP vector \overline{B} and stores the results in output BFP vector \overline{A} .

a and b must have been initialized (see *bfp_s32_init()*), and must be the same length.

This operation can be performed safely in-place on b.

Operation Performed:

 $A_k \leftarrow \sqrt{B_k}$ for $k \in 0 \dots (N-1)$ where N is the length of \bar{B}

Notes

- Only the XMATH_BFP_SQRT_DEPTH_S32 (see xmath_conf.h) most significant bits of each result are computed.
- This function only computes real roots. For any $B_k < 0$, the corresponding output A_k is set to 0.

- a **[out]** Output BFP vector \bar{A}
- ъ **[in]** Input BFP vector \overline{B}

void bfp_s32_inverse(bfp_s32_t *a, const bfp_s32_t *b)

Get the inverses of elements of a 32-bit BFP vector.

Computes the inverse of each element B_k of input BFP vector \overline{B} and stores the results in output BFP vector \overline{A} .

a and b must have been initialized (see *bfp_s32_init()*), and must be the same length.

This operation can be performed safely in-place on ъ.

Operation Performed:

 $\begin{array}{l} A_k \leftarrow B_k^{-1} \\ \text{ for } k \in 0 \ ... \ (N-1) \\ \text{ where } N \text{ is the length of } \bar{B} \end{array}$

Parameters

• a – **[out]** Output BFP vector \bar{A}

• ъ – **[in]** Input BFP vector \overline{B}

float_s64_t bfp_s32_abs_sum(const bfp_s32_t *b)

Sum the absolute values of elements of a 32-bit BFP vector.

Sum the absolute values of elements of input BFP vector \overline{B} for a result $A = a \cdot 2^{a_exp}$, where a is a 64-bit mantissa and a_exp is its associated exponent. A is returned.

ь must have been initialized (see *bfp_s32_init(*)).

Operation Performed:

$$A \leftarrow \sum_{k=0}^{N-1} |A_k|$$

where N is the length of \bar{B}

Parameters

• ъ – **[in]** Input BFP vector \overline{B}

Returns

A, the sum of absolute values of elements of \bar{B}

float_s32_t bfp_s32_mean(const bfp_s32_t *b)

Get the mean value of a 32-bit BFP vector.

Computes $A = a \cdot 2^{a_exp}$, the mean value of elements of input BFP vector \overline{B} , where *a* is the 32-bit mantissa of the result, and a_exp is its associated exponent. *A* is returned.

b must have been initialized (see *bfp_s32_init(*)).

$$A \leftarrow \frac{1}{N} \sum_{k=0}^{N-1} \left(B_k \right)$$

where N is the length of \bar{B}

Parameters

• ъ – **[in]** Input BFP vector \bar{B}

Returns

A, the mean value of \bar{B} 's elements

float_s64_t bfp_s32_energy(const bfp_s32_t *b)

Get the energy (sum of squared of elements) of a 32-bit BFP vector.

Computes $A = a \cdot 2^{a_exp}$, the sum of squares of elements of input BFP vector \overline{B} , where *a* is the 64-bit mantissa of the result, and a_exp is its associated exponent. *A* is returned.

ь must have been initialized (see *bfp_s32_init(*)).

Operation Performed:

$$A \leftarrow \sum_{k=0}^{N-1} \left(B_k^2 \right)$$

where N is the length of \bar{B}

Parameters

• ъ – **[in]** Input BFP vector \overline{B}

Returns

A, \bar{B} 's energy

float_s32_t bfp_s32_rms(const bfp_s32_t *b)

Get the RMS value of elements of a 32-bit BFP vector.

Computes $A = a \cdot 2^{a_exp}$, the RMS value of elements of input BFP vector \overline{B} , where a is the 32-bit mantissa of the result, and a_exp is its associated exponent. A is returned.

The RMS (root-mean-square) value of a vector is the square root of the sum of the squares of the vector's elements.

ь must have been initialized (see *bfp_s32_init(*)).

Operation Performed:

$$A \leftarrow \sqrt{\frac{1}{N} \sum_{k=0}^{N-1} (B_k^2)}$$

where N is the length of \bar{B}

• ъ – **[in]** Input BFP vector \overline{B}

Returns

A , the RMS value of $\bar{B}{}^{\prime}{\rm s}$ elements

float_s32_t bfp_s32_max(const bfp_s32_t *b)

Get the maximum value of a 32-bit BFP vector.

Finds *A*, the maximum value among elements of input BFP vector \overline{B} . *A* is returned by this function. b must have been initialized (see *bfp_s32_init(*)).

Operation Performed:

 $A \leftarrow max (B_0, B_1, ..., B_{N-1})$ where N is the length of \overline{B}

Parameters

• ъ – [in] Input vector

Returns

A, the value of \bar{B} 's maximum element

void bfp_s32_max_elementwise(bfp_s32_t *a, const bfp_s32_t *b, const bfp_s32_t *c)

Get the element-wise maximum of two 32-bit BFP vectors.

Each element of output vector \bar{A} is set to the maximum of the corresponding elements in the input vectors \bar{B} and \bar{C} .

a, b and c must have been initialized (see *bfp_s32_init()*), and must be the same length.

This operation can be performed safely in-place on ъ, but not on с.

Operation Performed:

 $\begin{aligned} A_k \leftarrow max(B_k,C_k) \\ \text{for } k \in 0 \dots (N-1) \\ \text{where } N \text{ is the length of } \bar{B} \text{ and } \bar{C} \end{aligned}$

Parameters

- a Output BFP vector \bar{A}
- **b** Input BFP vector \bar{B}
- c Input BFP vector \bar{C}

float_s32_t bfp_s32_min(const bfp_s32_t *b)

Get the minimum value of a 32-bit BFP vector.

Finds *A*, the minimum value among elements of input BFP vector \overline{B} . *A* is returned by this function. **b** must have been initialized (see *bfp_s32_init()*).

 $A \leftarrow \min(B_0, B_1, ..., B_{N-1})$ where N is the length of \overline{B}

Parameters

• ъ – [in] Input vector

Returns

A, the value of \bar{B} 's minimum element

void bfp_s32_min_elementwise(bfp_s32_t *a, const bfp_s32_t *b, const bfp_s32_t *c)

Get the element-wise minimum of two 32-bit BFP vectors.

Each element of output vector \bar{A} is set to the minimum of the corresponding elements in the input vectors \bar{B} and \bar{C} .

a, b and c must have been initialized (see *bfp_s32_init(*)), and must be the same length.

This operation can be performed safely in-place on b, but not on c.

Operation Performed:

 $\begin{array}{l} A_k \leftarrow \min(B_k,C_k) \\ \text{ for } k \in 0 \dots (N-1) \\ \text{ where } N \text{ is the length of } \bar{B} \text{ and } \bar{C} \end{array}$

Parameters

- a Output BFP vector \bar{A}
- ъ Input BFP vector \bar{B}
- c Input BFP vector \bar{C}

unsigned bfp_s32_argmax(const bfp_s32_t *b)

Get the index of the maximum value of a 32-bit BFP vector.

Finds a, the index of the maximum value among the elements of input BFP vector \overline{B} . a is returned by this function.

If i is the value returned, then the maximum value in \overline{B} is ldexp(b->data[i], b->exp).

Operation Performed:

 $\begin{aligned} a \leftarrow argmax_k \ (b_k) \\ & \text{for } k \in 0 \dots (N-1) \\ & \text{where } N \text{ is the length of } \bar{B} \end{aligned}$

Notes

• If there is a tie for maximum value, the lowest tying index is returned.

• ъ – [in] Input vector

Returns

a, the index of the maximum value from $ar{B}$

unsigned bfp_s32_argmin(const bfp_s32_t *b)

Get the index of the minimum value of a 32-bit BFP vector.

Finds *a*, the index of the minimum value among the elements of input BFP vector \overline{B} . *a* is returned by this function.

If i is the value returned, then the minimum value in \overline{B} is ldexp(b->data[i], b->exp).

Operation Performed:

 $\begin{aligned} a \leftarrow argmin_k \left(b_k \right) \\ & \text{for } k \in 0 \dots \left(N-1 \right) \\ & \text{where } N \text{ is the length of } \bar{B} \end{aligned}$

Notes

• If there is a tie for minimum value, the lowest tying index is returned.

Parameters

• ъ – [in] Input vector

Returns

a, the index of the minimum value from $ar{B}$

Convolve a 32-bit BFP vector with a short convolution kernel ("valid" mode).

Input BFP vector \bar{X} is convolved with a short fixed-point convolution kernel \bar{b} to produce output BFP vector \bar{Y} . In other words, this function applies the *K*th-order FIR filter with coefficients given by \bar{b} to the input signal \bar{X} . The convolution is "valid" in the sense that no output elements are emitted where the filter taps extend beyond the bounds of the input vector, resulting in an output vector \bar{Y} with fewer elements.

The maximum filter order K supported by this function is 7.

y is the output vector \overline{Y} . If input \overline{X} has N elements, and the filter has K coefficients, then \overline{Y} has N - 2P elements, where $P = \lfloor K/2 \rfloor$.

x is the input vector \bar{X} with length N and elements.

b_q30[] is the vector \overline{b} of filter coefficients. The coefficients of \overline{b} are encoded in a Q2.30 fixed-point format. The effective value of the *i*th coefficient is then $b_i \cdot 2^{-30}$.

b_length is the length K of \overline{b} in elements (i.e. the number of filter taps). **b_length** must be one of $\{1,3,5,7\}$.

$$Y_k \leftarrow \sum_{l=0}^{K-1} (X_{(k+l)} \cdot b_l \cdot 2^{-30})$$

for $k \in 0 \dots (N-2P)$
where $P = |K/2|$

Parameters

- y [out] Output BFP vector \bar{Y}
- x [in] Input BFP vector \bar{X}
- Ъ_q30 **[in]** Convolution kernel \bar{b}
- + b_length [in] The number of elements K in \bar{b}

void bfp_s32_convolve_same(bfp_s32_t *y, const bfp_s32_t *x, const int32_t b_q30[], const unsigned b_length, const pad_mode_e padding_mode)

Convolve a 32-bit BFP vector with a short convolution kernel ("same" mode).

Input BFP vector \bar{X} is convolved with a short fixed-point convolution kernel \bar{b} to produce output BFP vector \bar{Y} . In other words, this function applies the *K*th-order FIR filter with coefficients given by \bar{b} to the input signal \bar{X} . The convolution mode is "same" in that the input vector is effectively padded such that the input and output vectors are the same length. The padding behavior is one of those given by pad_mode_e.

The maximum filter order K supported by this function is 7.

y and x are the output and input BFP vectors \bar{Y} and \bar{X} respectively.

b_q30[] is the vector \bar{b} of filter coefficients. The coefficients of \bar{b} are encoded in a Q2.30 fixed-point format. The effective value of the *i*th coefficient is then $b_i \cdot 2^{-30}$.

b_length is the length K of \overline{b} in elements (i.e. the number of filter taps). **b_length** must be one of $\{1,3,5,7\}$.

padding_mode is one of the values from the *pad_mode_e* enumeration. The padding mode indicates the filter input values for filter taps that have extended beyond the bounds of the input vector \overline{X} . See *pad_mode_e* for a list of supported padding modes and associated behaviors.

Operation Performed:

$$\begin{split} \tilde{x}_i &= \begin{cases} \text{determined by padding mode} & i < 0\\ \text{determined by padding mode} & i \geq N\\ x_i & otherwise \end{cases}\\ y_k \leftarrow \sum_{l=0}^{K-1} (\tilde{x}_{(k+l-P)} \cdot b_l \cdot 2^{-30})\\ \text{for } k \in 0 \dots (N-2P)\\ \text{where } P &= \lfloor K/2 \rfloor \end{split}$$

Note: Unlike *bfp_s32_convolve_valid()*, this operation *cannot* be performed safely in-place on x



Parameters

- y [out] Output BFP vector \bar{Y}
- $\mathbf{x} [in]$ Input BFP vector \bar{X}
- $b_q30 [in]$ Convolution kernel \bar{b}
- **b_length [in]** The number of elements K in \bar{b}
- padding_mode [in] The padding mode to be applied at signal boundaries

4.2.4 Complex 16-Bit Block Floating-Point API

group bfp_complex_s16_api

Functions

Initialize a complex 16-bit BFP vector.

This function initializes each of the fields of BFP vector a.

Unlike complex 32-bit BFP vectors $(bfp_complex_s16_t)$, for the sake of various optimizations the real and imaginary parts of elements' mantissas are stored in separate memory buffers.

real_data points to the memory buffer used to store the real part of each mantissa. It must be at least length * 2 bytes long, and must begin at a word-aligned address.

imag_data points to the memory buffer used to store the imaginary part of each mantissa. It must be at least length * 2 bytes long, and must begin at a word-aligned address.

exp is the exponent assigned to the BFP vector. The logical value associated with the kth element of the vector after initialization is $data_k \cdot 2^{exp}$.

If calc_hr is false, a->hr is initialized to 0. Otherwise, the headroom of the the BFP vector is calculated and used to initialize a->hr.

Parameters

- a [out] BFP vector to initialize
- real_data [in] int16_t buffer used to back the real part of a
- imag_data [in] int16_t buffer used to back the imaginary part of a
- exp [in] Exponent of BFP vector
- length **[in]** Number of elements in BFP vector
- calc_hr [in] Boolean indicating whether the HR of the BFP vector should be calculated

bfp_complex_s16_t bfp_complex_s16_alloc(const unsigned length)

Dynamically allocate a complex 16-bit BFP vector from the heap.

If allocation was unsuccessful, the real and imag fields of the returned vector will be NULL, and the length field will be zero. Otherwise, real and imag will point to the allocated memory and the length field will be the user-specified length. The length argument must not be zero.

This function allocates a single block of memory for both the real and imaginary parts of the BFP vector. Because all BFP functions require the mantissa buffers to begin at a word- aligned address, if length is odd, this function will allocate an extra int16_t element for the buffer.

Neither the BFP exponent, headroom, nor the elements of the allocated mantissa vector are set by this function. To set the BFP vector elements to a known value, use *bfp_complex_s16_set()* on the retuned BFP vector.

BFP vectors allocated using this function must be deallocated using *bfp_complex_s16_dealloc()* to avoid a memory leak.

To initialize a BFP vector using static memory allocation, use *bfp_complex_s16_init()* instead.

See also:

bfp_complex_s16_dealloc, bfp_complex_s16_init

Note: Dynamic allocation of BFP vectors relies on allocation from the heap, and offers no guarantees about the execution time. Use of this function in any time-critical section of code is highly discouraged.

Parameters

• length - [in] The length of the BFP vector to be allocated (in elements)

Returns

Complex 16-bit BFP vector

void bfp_complex_s16_dealloc(bfp_complex_s16_t *vector)

Deallocate a complex 16-bit BFP vector allocated by *bfp_complex_s16_alloc()*.

Use this function to free the heap memory allocated by *bfp_complex_s16_alloc()*.

BFP vectors whose mantissa buffer was (successfully) dynamically allocated have a flag set which indicates as much. This function can safely be called on any *bfp_complex_s16_t* which has not had its flags or real manually manipulated, including:

- bfp_complex_s16_t resulting from a successful call to bfp_complex_s16_alloc()
- *bfp_complex_s16_t* resulting from an unsuccessful call to *bfp_complex_s16_alloc()*
- bfp_complex_s16_t initialized with a call to bfp_complex_s16_init()

In the latter two cases, this function does nothing. In the former, the real, imag, length and flags fields of vector are cleared to zero.

See also:

bfp_complex_s16_alloc

Parameters

• vector - [in] BFP vector to be deallocated.

void bfp_complex_s16_set(bfp_complex_s16_t *a, const complex_s16_t b, const exponent_t exp)
Set all elements of a complex 16-bit BFP vector to a specified value.

The exponent of a is set to exp, and each element's mantissa is set to b.

After performing this operation, all elements will represent the same value $b \cdot 2^{exp}$.

a must have been initialized (see bfp_complex_s16_init()).

Parameters

- a **[out]** BFP vector to update
- b [in] New value each complex mantissa is set to
- exp [in] New exponent for the BFP vector

void bfp_complex_s16_use_exponent(bfp_complex_s16_t *a, const exponent_t exp)

Modify a complex 16-bit BFP vector to use a specified exponent.

This function forces complex BFP vector \bar{A} to use a specified exponent. The mantissa vector \bar{a} will be bit-shifted left or right to compensate for the changed exponent.

This function can be used, for example, before calling a fixed-point arithmetic function to ensure the underlying mantissa vector has the needed Q-format. As another example, this may be useful when communicating with peripheral devices (e.g. via I2S) that require sample data to be in a specified format.

Note that this sets the *current* encoding, and does not *fix* the exponent permanently (i.e. subsequent operations may change the exponent as usual).

If the required fixed-point Q-format is QX.Y, where Y is the number of fractional bits in the resulting mantissas, then the associated exponent (and value for parameter exp) is -Y.

a points to input BFP vector \overline{A} , with complex mantissa vector \overline{a} and exponent a_exp . a is updated in place to produce resulting BFP vector $\overline{\tilde{A}}$ with complex mantissa vector $\overline{\tilde{a}}$ and exponent $\overline{a_exp}$.

exp is \tilde{a}_{exp} , the required exponent. $\Delta p = \tilde{a}_{exp} - a_{exp}$ is the required change in exponent.

If $\Delta p = 0$, the BFP vector is left unmodified.

If $\Delta p > 0$, the required exponent is larger than the current exponent and an arithmetic right-shift of Δp bits is applied to the mantissas \bar{a} . When applying a right-shift, precision may be lost by discarding the Δp least significant bits.

If $\Delta p < 0$, the required exponent is smaller than the current exponent and a left-shift of Δp bits is applied to the mantissas \bar{a} . When left-shifting, saturation logic will be applied such that any element that can't be represented exactly with the new exponent will saturate to the 16-bit saturation bounds.

The exponent and headroom of a are updated by this function.

Operation Performed:

 $\begin{aligned} \Delta p &= \tilde{a}_exp - a_exp \\ \tilde{a_k} \leftarrow sat_{16}(a_k \cdot 2^{-\Delta p}) \\ &\text{for } k \in 0 \dots (N-1) \\ &\text{where } N \text{ is the length of } \bar{A} \text{ (in elements)} \end{aligned}$

Parameters

• a – [inout] Input BFP vector \bar{A} / Output BFP vector \bar{A}

• exp – [in] The required exponent, \tilde{a}_{exp}

headroom_t bfp_complex_s16_headroom(bfp_complex_s16_t *b)

Get the headroom of a complex 16-bit BFP vector.

The headroom of a complex vector is the number of bits that the real and imaginary parts of each of its elements can be left-shifted without losing any information. It conveys information about the range of values that vector may contain, which is useful for determining how best to preserve precision in potentially lossy block floating-point operations.

In a BFP context, headroom applies to mantissas only, not exponents.

In particular, if the complex 16-bit mantissa vector \bar{x} has N bits of headroom, then for any element x_k of \bar{x}

$$-2^{15-N} \le Re\{x_k\} < 2^{15-N}$$

and

 $-2^{15-N} \le Im\{x_k\} < 2^{15-N}$

And for any element $X_k = x_k \cdot 2^{x_exp}$ of a complex BFP vector \bar{X}

 $-2^{15+x_exp-N} < Re\{X_k\} < 2^{15+x_exp-N}$

and

 $-2^{15+x_exp-N} < Im\{X_k\} < 2^{15+x_exp-N}$

This function determines the headroom of b, updates b->hr with that value, and then returns b->hr.

Parameters

• b – complex BFP vector to get the headroom of

Returns

Headroom of complex BFP vector b

void bfp_complex_s16_sh1(bfp_complex_s16_t *a, const bfp_complex_s16_t *b, const left_shift_t b_shl)

Apply a left-shift to the mantissas of a complex 16-bit BFP vector.

Each complex mantissa of input BFP vector \overline{B} is left-shifted **b_shl** bits and stored in the corresponding element of output BFP vector \overline{A} .

This operation can be used to add or remove headroom from a BFP vector.

b_shr is the number of bits that the real and imaginary parts of each mantissa will be left-shifted. This shift is signed and arithmetic, so negative values for **b_sh1** will right-shift the mantissas.

a and b must have been initialized (see *bfp_complex_s16_init(*)), and must be the same length.

This operation can be performed safely in-place on b.

Note that this operation bypasses the logic protecting the caller from saturation or underflows. Output values saturate to the symmetric 16-bit range (the open interval $(-2^{15}, 2^{15})$). To avoid saturation, **b_shl** should be no greater than the headroom of **b** (**b**->h**r**).

$$\begin{split} Re\{a_k\} &\leftarrow sat_{16}(\lfloor Re\{b_k\} \cdot 2^{b_shl} \rfloor)\\ Im\{a_k\} &\leftarrow sat_{16}(\lfloor Im\{b_k\} \cdot 2^{b_shl} \rfloor)\\ \text{for } k \in 0 \dots (N-1)\\ \text{where } N \text{ is the length of } \bar{B}\\ \text{ and } b_k \text{ and } a_k \text{ are the } k\text{th mantissas from } \bar{B} \text{ and } \bar{A} \text{ respectively} \end{split}$$

Parameters

- a [out] Complex output BFP vector \bar{A}
- ъ **[in]** Complex input BFP vector \overline{B}
- $b_{shl} [in]$ Signed arithmetic left-shift to be applied to mantissas of \overline{B} .

void bfp_complex_s16_real_mul(*bfp_complex_s16_t* *a, const *bfp_complex_s16_t* *b, const *bfp_s16_t* *c) Multiply a complex 16-bit BFP vector element-wise by a real 16-bit BFP vector.

Each complex output element A_k of complex output BFP vector \bar{A} is set to the complex product of B_k and C_k , the corresponding elements of complex input BFP vector \bar{B} and real input BFP vector \bar{C} respectively.

a, b and c must have been initialized (see *bfp_complex_s16_init()* and *bfp_s16_init()*), and must be the same length.

This operation can be performed safely in-place on b.

Operation Performed:

$$A_k \leftarrow B_k \cdot C_k$$

for $k \in 0 \dots (N-1)$

where N is the length of \bar{B} and \bar{C}

Parameters

- a [out] Output complex BFP vector \bar{A}
- ь [in] Input complex BFP vector \bar{B}
- c [in] Input real BFP vector \bar{C}

Multiply one complex 16-bit BFP vector element-wise another.

Each complex output element A_k of complex output BFP vector \overline{A} is set to the complex product of B_k and C_k , the corresponding elements of complex input BFP vectors \overline{B} and \overline{C} respectively.

a, b and c must have been initialized (see *bfp_complex_s16_init()*), and must be the same length.

This operation can be performed safely in-place on ${\tt b}$ or ${\tt c}.$

 $A_k \leftarrow B_k \cdot C_k$ for $k \in 0 \dots (N-1)$ where N is the length of \bar{B} and \bar{C}

Parameters

- a **[out]** Output complex BFP vector \bar{A}
- ъ **[in]** Input complex BFP vector \overline{B}
- c [in] Input complex BFP vector \bar{C}

Multiply one complex 16-bit BFP vector element-wise by the complex conjugate of another.

Each complex output element A_k of complex output BFP vector \overline{A} is set to the complex product of B_k , the corresponding element of complex input BFP vectors \overline{B} , and $(C_k)^*$, the complex conjugate of the corresponding element of complex input BFP vector \overline{C} .

Operation Performed:

 $\begin{aligned} A_k &\leftarrow B_k \cdot (C_k)^* \\ & \text{for } k \in 0 \dots (N-1) \\ & \text{where } N \text{ is the length of } \bar{B} \text{ and } \bar{C} \\ & \text{and } (C_k)^* \text{ is the complex conjugate of } C_k \end{aligned}$

Parameters

- a **[out]** Output complex BFP vector \bar{A}
- ъ **[in]** Input complex BFP vector \overline{B}
- c **[in]** Input complex BFP vector \overline{C}

Multiply one complex 16-bit BFP vector by another element-wise and add the result to a third vector.

Operation Performed:

 $\begin{array}{l} A_k \leftarrow A_k + (B_k \cdot C_k) \\ \text{for } k \in 0 \dots (N-1) \\ \text{where } N \text{ is the length of } \bar{B} \text{ and } \bar{C} \end{array}$

- acc [inout] Input/Output accumulator complex BFP vector \bar{A}
- ь **[in]** Input complex BFP vector \overline{B}
- c [in] Input complex BFP vector \bar{C}

Multiply one complex 16-bit BFP vector by another element-wise and subtract the result from a third vector.

Operation Performed:

 $\begin{aligned} A_k \leftarrow A_k - (B_k \cdot C_k) \\ \text{for } k \in 0 \dots (N-1) \\ \text{where } N \text{ is the length of } \bar{B} \text{ and } \bar{C} \end{aligned}$

Parameters

- acc **[inout]** Input/Output accumulator complex BFP vector \bar{A}
- ъ **[in]** Input complex BFP vector \overline{B}
- c [in] Input complex BFP vector \bar{C}

Multiply one complex 16-bit BFP vector by the complex conjugate of another element-wise and add the result to a third vector.

Operation Performed:

$$\begin{split} A_k &\leftarrow A_k + (B_k \cdot C_k^*) \\ & \text{for } k \in 0 \dots (N-1) \\ & \text{where } N \text{ is the length of } \bar{B} \text{ and } \bar{C} \\ & \text{and } (C_k)^* \text{ is the complex conjugate of } C_k \end{split}$$

Parameters

- acc **[inout]** Input/Output accumulator complex BFP vector \bar{A}
- ъ [in] Input complex BFP vector \overline{B}
- c [in] Input complex BFP vector \bar{C}

Multiply one complex 16-bit BFP vector by the complex conjugate of another element-wise and sub-tract the result from a third vector.

Operation Performed:

 $\begin{array}{l} A_k \leftarrow A_k - (B_k \cdot C_k^*) \\ \text{for } k \in 0 \dots (N-1) \\ \text{where } N \text{ is the length of } \bar{B} \text{ and } \bar{C} \\ \text{and } (C_k)^* \text{ is the complex conjugate of } C_k \end{array}$



Parameters

- acc [inout] Input/Output accumulator complex BFP vector \bar{A}
- ь **[in]** Input complex BFP vector \overline{B}
- c [in] Input complex BFP vector \bar{C}

Multiply a complex 16-bit BFP vector by a real scalar.

Each complex output element A_k of complex output BFP vector \overline{A} is set to the complex product of B_k , the corresponding element of complex input BFP vector \overline{B} , and real scalar $\alpha \cdot 2^{\alpha_exp}$, where α and α_exp are the mantissa and exponent respectively of parameter alpha. a and b must have been initialized (see *bfp_complex_s16_init()*), and must be the same length.

This operation can be performed safely in-place on ъ.

Operation Performed:

 $\bar{A} \leftarrow \bar{B} \cdot (\alpha \cdot 2^{\alpha exp})$

Parameters

- a **[out]** Output complex BFP vector \bar{A}
- ь **[in]** Input complex BFP vector \overline{B}
- alpha **[in]** Real scalar by which \overline{B} is multiplied

void bfp_complex_s16_scale(bfp_complex_s16_t *a, const bfp_complex_s16_t *b, const float_complex_s16_t alpha)

Multiply a complex 16-bit BFP vector by a complex scalar.

Each complex output element A_k of complex output BFP vector \overline{A} is set to the complex product of B_k , the corresponding element of complex input BFP vector \overline{B} , and complex scalar $\alpha \cdot 2^{\alpha_- exp}$, where α and $\alpha_- exp$ are the complex mantissa and exponent respectively of parameter alpha.

a and b must have been initialized (see *bfp_complex_s16_init()*), and must be the same length.

This operation can be performed safely in-place on b.

Operation Performed:

 $\bar{A} \leftarrow \bar{B} \cdot (\alpha \cdot 2^{\alpha exp})$

- a **[out]** Output complex BFP vector \bar{A}
- ь [in] Input complex BFP vector \bar{B}
- alpha [in] Complex scalar by which \bar{B} is multiplied

void bfp_complex_s16_add(bfp_complex_s16_t *a, const bfp_complex_s16_t *b, const bfp_complex_s16_t *c)

Add one complex 16-bit BFP vector to another.

Each complex output element A_k of complex output BFP vector \overline{A} is set to the sum of B_k and C_k , the corresponding elements of complex input BFP vectors \overline{B} and \overline{C} respectively.

a, b and c must have been initialized (see *bfp_complex_s16_init(*)), and must be the same length.

This operation can be performed safely in-place on ъ or с.

Operation Performed:

 $\bar{A} \leftarrow \bar{B} + \bar{C}$

Parameters

- a **[out]** Output complex BFP vector \bar{A}
- **b [in]** Input complex BFP vector \overline{B}
- c [in] Input complex BFP vector \bar{C}

Add a complex scalar to a complex 16-bit BFP vector.

Add a real scalar c to input BFP vector \overline{B} and store the result in BFP vector \overline{A} .

a, and b must have been initialized (see *bfp_complex_s16_init()*), and must be the same length.

This operation can be performed safely in-place on b.

Operation Performed:

 $\bar{A} \leftarrow \bar{B} + c$

Parameters

- a [out] Output complex BFP vector \bar{A}
- ь [in] Input complex BFP vector \bar{B}
- c **[in]** Input complex scalar c

void bfp_complex_s16_sub(bfp_complex_s16_t *a, const bfp_complex_s16_t *b, const bfp_complex_s16_t *c)

Subtract one complex 16-bit BFP vector from another.

Each complex output element A_k of complex output BFP vector \overline{A} is set to the difference between B_k and C_k , the corresponding elements of complex input BFP vectors \overline{B} and \overline{C} respectively.

a, b and c must have been initialized (see *bfp_complex_s16_init()*), and must be the same length.

This operation can be performed safely in-place on ъ or с.

 $\bar{A} \leftarrow \bar{B} - \bar{C}$

Parameters

- a [out] Output complex BFP vector \bar{A}
- ь **[in]** Input complex BFP vector \bar{B}
- c [in] Input complex BFP vector \bar{C}

void bfp_complex_s16_to_bfp_complex_s32(bfp_complex_s32_t *a, const bfp_complex_s16_t *b)

Convert a complex 16-bit BFP vector to a complex 32-bit BFP vector.

Each complex 32-bit output element A_k of complex output BFP vector \overline{A} is set to the value of B_k , the corresponding element of complex 16-bit input BFP vector \overline{B} , sign-extended to 32 bits.

a and b must have been initialized (see *bfp_complex_s32_init()* and *bfp_complex_s16_init()*), and must be the same length.

Operation Performed:

 $\begin{array}{c} A_k \stackrel{32-bit}{\longleftarrow} B_k \\ \text{for } k \in 0 \dots (N-1) \\ \text{where } N \text{ is the length of } \bar{B} \end{array}$

Parameters

- a [out] Output complex 32-bit BFP vector \bar{A}
- ъ [in] Input complex 16-bit BFP vector \bar{B}

void bfp_complex_s16_squared_mag(bfp_s16_t *a, const bfp_complex_s16_t *b)

Get the squared magnitude of each element of a complex 16-bit BFP vector.

Each element A_k of real output BFP vector \overline{A} is set to the squared magnitude of B_k , the corresponding element of complex input BFP vector \overline{B} .

a and b must have been initialized (see *bfp_s16_init() bfp_complex_s16_init()*), and must be the same length.

Operation Performed:

$$\begin{split} A_k &\leftarrow B_k \cdot (B_k)^* \\ & \text{for } k \in 0 \dots (N-1) \\ & \text{where } N \text{ is the length of } \bar{B} \\ & \text{and } (B_k)^* \text{ is the complex conjugate of } B_k \end{split}$$

- a **[out]** Output real BFP vector \bar{A}
- ь [in] Input complex BFP vector \bar{B}



void bfp_complex_s16_mag(bfp_s16_t *a, const bfp_complex_s16_t *b)

Get the magnitude of each element of a complex 16-bit BFP vector.

Each element A_k of real output BFP vector \overline{A} is set to the magnitude of B_k , the corresponding element of complex input BFP vector \overline{B} .

a and b must have been initialized (see *bfp_s16_init() bfp_complex_s16_init()*), and must be the same length.

Operation Performed:

 $A_k \leftarrow |B_k|$ for $k \in 0 \dots (N-1)$ where N is the length of \bar{B}

Parameters

• a – **[out]** Output real BFP vector \bar{A}

• ъ – **[in]** Input complex BFP vector \overline{B}

float_complex_s32_t bfp_complex_s16_sum(const bfp_complex_s16_t *b)

Get the sum of elements of a complex 16-bit BFP vector.

The elements of complex input BFP vector \overline{B} are summed together. The result is a complex 32-bit floating-point scalar *a*, which is returned.

ь must have been initialized (see *bfp_complex_s16_init(*)).

Operation Performed:

$$a \leftarrow \sum_{k=0}^{N-1} (b_k \cdot 2^{B_exp})$$

for $k \in 0 \dots (N-1)$
where N is the length of \bar{B}

Parameters

• ь – **[in]** Input complex BFP vector \overline{B}

Returns

a, the sum of vector \bar{B} 's elements

void bfp_complex_s16_conjugate(bfp_complex_s16_t *a, const bfp_complex_s16_t *b)

Get the complex conjugate of each element of a complex 16-bit BFP vector.

Each element A_k of complex output BFP vector \overline{A} is set to the complex conjugate of B_k , the corresponding element of complex input BFP vector \overline{B} .



 $\begin{array}{l} A_k \leftarrow B_k^* \\ & \text{for } k \in 0 \dots (N-1) \\ & \text{where } N \text{ is the length of } \bar{B} \text{ and } \bar{C} \\ & \text{and } B_k^* \text{ is the complex conjugate of } B_k \end{array}$

Parameters

- a **[out]** Output complex BFP vector \bar{A}
- **b [in]** Input complex BFP vector \overline{B}

float_s64_t bfp_complex_s16_energy(const bfp_complex_s16_t *b)

Get the energy of a complex 16-bit BFP vector.

The energy of a complex 16-bit BFP vector here is the sum of the squared magnitudes of each of the vector's elements.

Operation Performed:

$$a \leftarrow \sum_{k=0}^{N-1} \left(\left| b_k \cdot 2^{B_{-}exp} \right|^2 \right)$$
for $k \in 0 \dots (N-1)$ where N is the length of \bar{B}

Parameters

• ъ – **[in]** Input complex BFP vector \bar{B}

Returns

a , the energy of vector \bar{B}

4.2.5 Complex 32-Bit Block Floating-Point API

group bfp_complex_s32_api

Functions

Initialize a 32-bit complex BFP vector.

This function initializes each of the fields of a.

Unlike $bfp_complex_s16_t$, complex 32-bit BFP vectors use a single buffer to store the real and imaginary parts of each mantissa, such that the imaginary part of element k follows the real part of element k in memory. data points to the memory buffer used to store elements of the vector, and must be at least length * 8 bytes long.



exp is the exponent assigned to the BFP vector. The logical value associated with the kth complex element of the vector after initialization will be $(data_{2k} + i \cdot data_{2k+1}) \cdot 2^{exp}$.

If calc_hr is false, a->hr is initialized to 0. Otherwise, the headroom of the the BFP vector is calculated and used to initialize a->hr.

Parameters

- a **[out]** BFP vector struct to initialize
- data **[in]** complex_s32_t buffer used to back a
- exp [in] Exponent of BFP vector
- length **[in]** Number of elements in BFP vector
- calc_hr [in] Boolean indicating whether the HR of the BFP vector should be calculated

bfp_complex_s32_t bfp_complex_s32_alloc(const unsigned length)

Dynamically allocate a complex 32-bit BFP vector from the heap.

If allocation was unsuccessful, the data field of the returned vector will be NULL, and the length field will be zero. Otherwise, data will point to the allocated memory and the length field will be the user-specified length. The length argument must not be zero.

Neither the BFP exponent, headroom, nor the elements of the allocated mantissa vector are set by this function. To set the BFP vector elements to a known value, use *bfp_complex_s32_set()* on the retuned BFP vector.

BFP vectors allocated using this function must be deallocated using *bfp_complex_s32_dealloc()* to avoid a memory leak.

To initialize a BFP vector using static memory allocation, use *bfp_complex_s32_init()* instead.

See also:

bfp_complex_s32_dealloc, bfp_complex_s32_init

Note: Dynamic allocation of BFP vectors relies on allocation from the heap, and offers no guarantees about the execution time. Use of this function in any time-critical section of code is highly discouraged.

Parameters

• length - [in] The length of the BFP vector to be allocated (in elements)

Returns

Complex 32-bit BFP vector

void bfp_complex_s32_dealloc(bfp_complex_s32_t *vector)

Deallocate a complex 32-bit BFP vector allocated by *bfp_complex_s32_alloc()*.

Use this function to free the heap memory allocated by *bfp_complex_s32_alloc()*.

BFP vectors whose mantissa buffer was (successfully) dynamically allocated have a flag set which indicates as much. This function can safely be called on any *bfp_complex_s32_t* which has not had its flags or data manually manipulated, including:

• *bfp_complex_s32_t* resulting from a successful call to *bfp_complex_s32_alloc()*

- *bfp_complex_s32_t* resulting from an unsuccessful call to *bfp_complex_s32_alloc()*
- bfp_complex_s32_t initialized with a call to bfp_complex_s32_init()

In the latter two cases, this function does nothing. In the former, the data, length and flags fields of vector are cleared to zero.

See also:

bfp_complex_s32_alloc

Parameters

• vector - [in] BFP vector to be deallocated.

void bfp_complex_s32_set(bfp_complex_s32_t *a, const complex_s32_t b, const exponent_t exp)

Set all elements of a complex 32-bit BFP vector to a specified value.

The exponent of a is set to exp, and each element's mantissa is set to b.

After performing this operation, all elements will represent the same value $b \cdot 2^{exp}$.

a must have been initialized (see *bfp_complex_s32_init(*)).

Parameters

- a **[out]** BFP vector to update
- b [in] New value each complex mantissa is set to
- exp [in] New exponent for the BFP vector

void bfp_complex_s32_use_exponent(bfp_complex_s32_t *a, const exponent_t exp)

Modify a complex 32-bit BFP vector to use a specified exponent.

This function forces complex BFP vector \overline{A} to use a specified exponent. The mantissa vector \overline{a} will be bit-shifted left or right to compensate for the changed exponent.

This function can be used, for example, before calling a fixed-point arithmetic function to ensure the underlying mantissa vector has the needed Q-format. As another example, this may be useful when communicating with peripheral devices (e.g. via I2S) that require sample data to be in a specified format.

Note that this sets the *current* encoding, and does not *fix* the exponent permanently (i.e. subsequent operations may change the exponent as usual).

If the required fixed-point Q-format is QX.Y, where Y is the number of fractional bits in the resulting mantissas, then the associated exponent (and value for parameter exp) is -Y.

a points to input BFP vector \overline{A} , with complex mantissa vector \overline{a} and exponent a_exp . a is updated in place to produce resulting BFP vector \widetilde{A} with complex mantissa vector \widetilde{a} and exponent \widetilde{a}_exp .

exp is \tilde{a}_{exp} , the required exponent. $\Delta p = \tilde{a}_{exp} - a_{exp}$ is the required change in exponent.

If $\Delta p = 0$, the BFP vector is left unmodified.

If $\Delta p > 0$, the required exponent is larger than the current exponent and an arithmetic right-shift of Δp bits is applied to the mantissas \bar{a} . When applying a right-shift, precision may be lost by discarding the Δp least significant bits.

If $\Delta p < 0$, the required exponent is smaller than the current exponent and a left-shift of Δp bits is applied to the mantissas \bar{a} . When left-shifting, saturation logic will be applied such that any element that can't be represented exactly with the new exponent will saturate to the 32-bit saturation bounds.

The exponent and headroom of a are updated by this function.

Operation Performed:

$$\begin{split} \Delta p &= \tilde{a}_exp - a_exp \\ \tilde{a_k} \leftarrow sat_{32}(a_k \cdot 2^{-\Delta p}) \\ & \text{for } k \in 0 \dots (N-1) \\ & \text{where } N \text{ is the length of } \bar{A} \text{ (in elements)} \end{split}$$

Parameters

• a – [inout] Input BFP vector \bar{A} / Output BFP vector \tilde{A}

• exp – **[in]** The required exponent, \tilde{a}_{exp}

headroom_t bfp_complex_s32_headroom(bfp_complex_s32_t *b)

Get the headroom of a complex 32-bit BFP vector.

The headroom of a complex vector is the number of bits that the real and imaginary parts of each of its elements can be left-shifted without losing any information. It conveys information about the range of values that vector may contain, which is useful for determining how best to preserve precision in potentially lossy block floating-point operations.

In a BFP context, headroom applies to mantissas only, not exponents.

In particular, if the complex 32-bit mantissa vector \bar{x} has N bits of headroom, then for any element x_k of \bar{x}

$$-2^{31-N} \le Re\{x_k\} < 2^{31-N}$$

and

 $-2^{31-N} < Im\{x_k\} < 2^{31-N}$

And for any element $X_k = x_k \cdot 2^{x_exp}$ of a complex BFP vector \bar{X}

 $-2^{31+x_exp-N} \le Re\{X_k\} < 2^{31+x_exp-N}$

and

 $-2^{31+x_exp-N} \le Im\{X_k\} < 2^{31+x_exp-N}$

This function determines the headroom of b, updates b->hr with that value, and then returns b->hr.

Parameters

• b – complex BFP vector to get the headroom of

Returns

Headroom of complex BFP vector **b**

void bfp_complex_s32_sh1(*bfp_complex_s32_t* *a, const *bfp_complex_s32_t* *b, const *left_shift_t* b_shl) Apply a left-shift to the mantissas of a complex 32-bit BFP vector.

Each complex mantissa of input BFP vector \overline{B} is left-shifted **b_shl** bits and stored in the corresponding element of output BFP vector \overline{A} .

This operation can be used to add or remove headroom from a BFP vector.

b_shl is the number of bits that the real and imaginary parts of each mantissa will be left-shifted. This shift is signed and arithmetic, so negative values for b_shl will right-shift the mantissas.



a and b must have been initialized (see *bfp_complex_s32_init()*), and must be the same length.

This operation can be performed safely in-place on b.

Note that this operation bypasses the logic protecting the caller from saturation or underflows. Output values saturate to the symmetric 32-bit range (the open interval $(-2^{31}, 2^{31})$). To avoid saturation, **b_sh1** should be no greater than the headroom of **b** (**b**->h**r**).

Operation Performed:

$$\begin{split} Re\{a_k\} &\leftarrow sat_{32}(\lfloor Re\{b_k\} \cdot 2^{b_shl} \rfloor)\\ Im\{a_k\} &\leftarrow sat_{32}(\lfloor Im\{b_k\} \cdot 2^{b_shl} \rfloor)\\ \text{for } k &\in 0 \dots (N-1)\\ \text{where } N \text{ is the length of } \bar{B}\\ \text{ and } b_k \text{ and } a_k \text{ are the } k\text{th mantissas from } \bar{B} \text{ and } \bar{A} \text{ respectively} \end{split}$$

Parameters

- a **[out]** Complex output BFP vector \bar{A}
- ъ **[in]** Complex input BFP vector \overline{B}
- $b_{shl} [in]$ Signed arithmetic left-shift to be applied to mantissas of \overline{B} .

Multiply a complex 32-bit BFP vector element-wise by a real 32-bit BFP vector.

Each complex output element A_k of complex output BFP vector \bar{A} is set to the complex product of B_k and C_k , the corresponding elements of complex input BFP vector \bar{B} and real input BFP vector \bar{C} respectively.

a, b and c must have been initialized (see *bfp_complex_s32_init()* and *bfp_s32_init()*), and must be the same length.

This operation can be performed safely in-place on b.

Operation Performed:

 $A_k \leftarrow B_k \cdot C_k$ for $k \in 0 \dots (N-1)$ where N is the length of \bar{B} and \bar{C}

Parameters

- a **[out]** Output complex BFP vector \bar{A}
- ь [in] Input complex BFP vector \overline{B}
- c **[in]** Input real BFP vector \bar{C}

void bfp_complex_s32_mul(bfp_complex_s32_t *a, const bfp_complex_s32_t *b, const bfp_complex_s32_t *c)

Multiply one complex 32-bit BFP vector element-wise by another.

Each complex output element A_k of complex output BFP vector \overline{A} is set to the complex product of B_k and C_k , the corresponding elements of complex input BFP vectors \overline{B} and \overline{C} respectively.

a, b and c must have been initialized (see *bfp_complex_s32_init()*), and must be the same length.

This operation can be performed safely in-place on b or c.

Operation Performed:

 $\begin{array}{l} A_k \leftarrow B_k \cdot C_k \\ \text{for } k \in 0 \dots (N-1) \\ \text{where } N \text{ is the length of } \bar{B} \text{ and } \bar{C} \end{array}$

Parameters

- a **[out]** Output complex BFP vector \bar{A}
- **b [in]** Input complex BFP vector \overline{B}
- c **[in]** Input complex BFP vector \overline{C}

Multiply one complex 32-bit BFP vector element-wise by the complex conjugate of another.

Each complex output element A_k of complex output BFP vector \overline{A} is set to the complex product of B_k , the corresponding element of complex input BFP vectors \overline{B} , and $(C_k)^*$, the complex conjugate of the corresponding element of complex input BFP vector \overline{C} .

a, b and c must have been initialized (see *bfp_complex_s32_init()*), and must be the same length.

This operation can be performed safely in-place on ъ or с.

Operation Performed:

$$\begin{split} A_k &\leftarrow B_k \cdot (C_k)^* \\ & \text{for } k \in 0 \dots (N-1) \\ & \text{where } N \text{ is the length of } \bar{B} \text{ and } \bar{C} \\ & \text{and } (C_k)^* \text{ is the complex conjugate of } C_k \end{split}$$

Parameters

- a **[out]** Output complex BFP vector \bar{A}
- **b [in]** Input complex BFP vector \overline{B}
- c [in] Input complex BFP vector \bar{C}

Multiply one complex 32-bit BFP vector by another element-wise and add the result to a third vector.

Operation Performed:

 $\begin{array}{l} A_k \leftarrow A_k + (B_k \cdot C_k) \\ & \text{for } k \in 0 \dots (N-1) \\ & \text{where } N \text{ is the length of } \bar{B} \text{ and } \bar{C} \end{array}$

Parameters

- acc **[inout]** Input/Output accumulator complex BFP vector \bar{A}
- ъ **[in]** Input complex BFP vector \overline{B}
- c **[in]** Input complex BFP vector \overline{C}

Multiply one complex 32-bit BFP vector by another element-wise and subtract the result from a third vector.

Operation Performed:

 $\begin{aligned} A_k &\leftarrow A_k - (B_k \cdot C_k) \\ & \text{for } k \in 0 \dots (N-1) \\ & \text{where } N \text{ is the length of } \bar{B} \text{ and } \bar{C} \end{aligned}$

Parameters

- acc **[inout]** Input/Output accumulator complex BFP vector \bar{A}
- ъ **[in]** Input complex BFP vector \overline{B}
- c [in] Input complex BFP vector \overline{C}

Multiply one complex 32-bit BFP vector by the complex conjugate of another element-wise and add the result to a third vector.

Operation Performed:

 $\begin{array}{l} A_k \leftarrow A_k + (B_k \cdot C_k^*) \\ \text{for } k \in 0 \dots (N-1) \\ \text{where } N \text{ is the length of } \bar{B} \text{ and } \bar{C} \\ \text{and } (C_k)^* \text{ is the complex conjugate of } C_k \end{array}$

Parameters

- acc **[inout]** Input/Output accumulator complex BFP vector \bar{A}
- **b [in]** Input complex BFP vector \overline{B}
- c **[in]** Input complex BFP vector \overline{C}

Multiply one complex 32-bit BFP vector by the complex conjugate of another element-wise and sub-tract the result from a third vector.

Operation Performed:

$$\begin{split} A_k &\leftarrow A_k - (B_k \cdot C_k^*) \\ & \text{for } k \in 0 \dots (N-1) \\ & \text{where } N \text{ is the length of } \bar{B} \text{ and } \bar{C} \\ & \text{and } (C_k)^* \text{ is the complex conjugate of } C_k \end{split}$$

Parameters

- acc [inout] Input/Output accumulator complex BFP vector \bar{A}
- **b [in]** Input complex BFP vector \overline{B}
- c [in] Input complex BFP vector \bar{C}

Multiply a complex 32-bit BFP vector by a real scalar.

Each complex output element A_k of complex output BFP vector \overline{A} is set to the complex product of B_k , the corresponding element of complex input BFP vector \overline{B} , and real scalar $\alpha \cdot 2^{\alpha_exp}$, where α and α_exp are the mantissa and exponent respectively of parameter alpha.

a and b must have been initialized (see *bfp_complex_s32_init()*), and must be the same length.

This operation can be performed safely in-place on b.

Operation Performed:

 $\bar{A} \leftarrow \bar{B} \cdot (\alpha \cdot 2^{\alpha_exp})$

Parameters

- a **[out]** Output complex BFP vector \bar{A}
- **b [in]** Input complex BFP vector \overline{B}
- alpha **[in]** Real scalar by which \overline{B} is multiplied

void bfp_complex_s32_scale(bfp_complex_s32_t *a, const bfp_complex_s32_t *b, const float_complex_s32_t alpha)

Multiply a complex 32-bit BFP vector by a complex scalar.

Each complex output element A_k of complex output BFP vector \overline{A} is set to the complex product of B_k , the corresponding element of complex input BFP vector \overline{B} , and complex scalar $\alpha \cdot 2^{\alpha_exp}$, where α and α_exp are the complex mantissa and exponent respectively of parameter alpha.

a and b must have been initialized (see *bfp_complex_s32_init()*), and must be the same length.

This operation can be performed safely in-place on ъ.

Operation Performed:

 $\bar{A} \leftarrow \bar{B} \cdot (\alpha \cdot 2^{\alpha exp})$

Parameters

- a **[out]** Output complex BFP vector \bar{A}
- ъ **[in]** Input complex BFP vector \overline{B}
- alpha **[in]** Complex scalar by which \overline{B} is multiplied

void bfp_complex_s32_add(bfp_complex_s32_t *a, const bfp_complex_s32_t *b, const bfp_complex_s32_t *c)

Add one complex 32-bit BFP vector to another.

Each complex output element A_k of complex output BFP vector \overline{A} is set to the sum of B_k and C_k , the corresponding elements of complex input BFP vectors \overline{B} and \overline{C} respectively.

a, b and c must have been initialized (see *bfp_complex_s32_init(*)), and must be the same length.

This operation can be performed safely in-place on ъ or с.

Operation Performed:

 $\bar{A} \leftarrow \bar{B} + \bar{C}$

Parameters

- a **[out]** Output complex BFP vector \bar{A}
- ъ **[in]** Input complex BFP vector \overline{B}
- c [in] Input complex BFP vector \bar{C}

void bfp_complex_s32_add_scalar(bfp_complex_s32_t *a, const bfp_complex_s32_t *b, const float_complex_s32_t c)

Add a complex scalar to a complex 32-bit BFP vector.

Add a real scalar c to input BFP vector \overline{B} and store the result in BFP vector \overline{A} .

a, and b must have been initialized (see *bfp_complex_s32_init()*), and must be the same length.

This operation can be performed safely in-place on b.

Operation Performed:

 $\bar{A} \leftarrow \bar{B} + c$

Parameters

- a [out] Output complex BFP vector \bar{A}
- ъ **[in]** Input complex BFP vector \bar{B}
- c [in] Input complex scalar c

void bfp_complex_s32_sub(bfp_complex_s32_t *a, const bfp_complex_s32_t *b, const bfp_complex_s32_t *c)

Subtract one complex 32-bit BFP vector from another.

Each complex output element A_k of complex output BFP vector \overline{A} is set to the difference between B_k and C_k , the corresponding elements of complex input BFP vectors \overline{B} and \overline{C} respectively.

a, b and c must have been initialized (see *bfp_complex_s32_init(*)), and must be the same length.

This operation can be performed safely in-place on ъ or с.

Operation Performed:

 $\bar{A} \leftarrow \bar{B} - \bar{C}$

Parameters

- a **[out]** Output complex BFP vector \bar{A}
- ь **[in]** Input complex BFP vector \overline{B}
- c [in] Input complex BFP vector \bar{C}

void bfp_complex_s32_to_bfp_complex_s16(bfp_complex_s16_t *a, const bfp_complex_s32_t *b)
Convert a complex 32-bit BFP vector to a complex 16-bit BFP vector.

Each complex 16-bit output element A_k of complex output BFP vector \overline{A} is set to the value of B_k , the corresponding element of complex 32-bit input BFP vector \overline{B} , with its bit-depth reduced to 16 bits.

a and b must have been initialized (see *bfp_complex_s16_init(*) and *bfp_complex_s32_init(*)), and must be the same length.

This function preserves as much precision as possible.

Operation Performed:

 $\begin{array}{c} A_k \stackrel{16-bit}{\longleftarrow} B_k \\ & \text{for } k \in 0 \dots (N-1) \\ & \text{where } N \text{ is the length of } \bar{B} \end{array}$

Parameters

- a **[out]** Output complex 16-bit BFP vector \bar{A}
- ь **[in]** Input complex 32-bit BFP vector \overline{B}

void bfp_complex_s32_squared_mag(bfp_s32_t *a, const bfp_complex_s32_t *b)

Get the squared magnitude of each element of a complex 32-bit BFP vector.

Each element A_k of real output BFP vector \overline{A} is set to the squared magnitude of B_k , the corresponding element of complex input BFP vector \overline{B} .

a and b must have been initialized (see *bfp_s32_init() bfp_complex_s32_init()*), and must be the same length.

Operation Performed:

$$\begin{split} A_k &\leftarrow B_k \cdot (B_k)^* \\ & \text{for } k \in 0 \dots (N-1) \\ & \text{where } N \text{ is the length of } \bar{B} \\ & \text{and } (B_k)^* \text{ is the complex conjugate of } B_k \end{split}$$

Parameters

- a **[out]** Output real BFP vector \bar{A}
- **b [in]** Input complex BFP vector \overline{B}

void bfp_complex_s32_mag(bfp_s32_t *a, const bfp_complex_s32_t *b)

Get the magnitude of each element of a complex 32-bit BFP vector.

Each element A_k of real output BFP vector \overline{A} is set to the magnitude of B_k , the corresponding element of complex input BFP vector \overline{B} .

a and b must have been initialized (see *bfp_s32_init() bfp_complex_s32_init()*), and must be the same length.

Operation Performed:

 $\begin{array}{l} A_k \leftarrow |B_k| \\ & \text{for } k \in 0 \dots (N-1) \\ & \text{where } N \text{ is the length of } \bar{B} \end{array}$

Parameters

- a **[out]** Output real BFP vector \bar{A}
- ь [in] Input complex BFP vector \bar{B}

float_complex_s64_t bfp_complex_s32_sum(const bfp_complex_s32_t *b)

Get the sum of elements of a complex 32-bit BFP vector.

The elements of complex input BFP vector \overline{B} are summed together. The result is a complex 64-bit floating-point scalar *a*, which is returned.

ь must have been initialized (see bfp_complex_s32_init()).

Operation Performed:

$$\begin{aligned} a \leftarrow \sum_{k=0}^{N-1} \left(b_k \cdot 2^{B_exp} \right) \\ \text{for } k \in 0 \dots (N-1) \\ \text{where } N \text{ is the length of } \bar{B} \end{aligned}$$

Parameters

• ъ – **[in]** Input complex BFP vector \bar{B}

Returns

a, the sum of vector \bar{B} 's elements

void bfp_complex_s32_conjugate(bfp_complex_s32_t *a, const bfp_complex_s32_t *b)

Get the complex conjugate of each element of a complex 32-bit BFP vector.

Each element A_k of complex output BFP vector \overline{A} is set to the complex conjugate of B_k , the corresponding element of complex input BFP vector \overline{B} .

Operation Performed:

 $\begin{array}{l} A_k \leftarrow B_k^* \\ \text{for } k \in 0 \dots (N-1) \\ \text{where } N \text{ is the length of } \bar{B} \text{ and } \bar{C} \\ \text{and } B_k^* \text{ is the complex conjugate of } B_k \end{array}$

Parameters

• a – **[out]** Output complex BFP vector \bar{A}

• ь – **[in]** Input complex BFP vector \bar{B}

float_s64_t bfp_complex_s32_energy(const bfp_complex_s32_t *b)

Get the energy of a complex 32-bit BFP vector.

The energy of a complex 32-bit BFP vector here is the sum of the squared magnitudes of each of the vector's elements.

Operation Performed:

$$a \leftarrow \sum_{k=0}^{N-1} \left(\left| b_k \cdot 2^{B_{-}exp} \right|^2 \right)$$

for $k \in 0 \dots (N-1)$
where N is the length of \bar{B}

Parameters

• ь – **[in]** Input complex BFP vector \bar{B}

Returns

a, the energy of vector $ar{B}$

void bfp_complex_s32_make(bfp_complex_s32_t *a, const bfp_s32_t *b, const bfp_s32_t *c)

Create complex 32-bit BFP vector from real and imaginary parts.

Create a complex 32-bit BFP vector as the sum of a real vector \bar{B} and imaginary vector $\bar{C}i$.

a, b and c must have been initialized (see *bfp_complex_s32_init(*) and *bfp_s32_init(*)), must be the same length. &a->data[0] must be a double-word-aligned address.

Operation Performed:

 $\bar{A} \leftarrow \bar{B} + \bar{C}i$



- a [out] Complex BFP output vector \bar{A}
- $\mathbf{b} [in]$ Real BFP input vector \overline{B}
- c [in] Real BFP input vector \bar{C}

void bfp_complex_s32_real_part(bfp_s32_t *a, const bfp_complex_s32_t *b)

Extract the real part of a complex 32-bit BFP vector.

This function populates the real 32-bit BFP vector \overline{A} with the real part of complex 32-bit BFP vector \overline{B} . &b->data[0] must be a double-word-aligned address.

Operation Performed:

 $\bar{A} \leftarrow Real\{\bar{B}\}$

Parameters

- a **[out]** Real BFP output vector \bar{A}
- ъ **[in]** Complex BFP input vector \overline{B}

void bfp_complex_s32_imag_part(bfp_s32_t *a, const bfp_complex_s32_t *b)

Extract the imaginary part of a complex 32-bit BFP vector.

This function populates the real 32-bit BFP vector \bar{A} with the imaginary part of complex 32-bit BFP vector \bar{B} .

&b->data[0] must be a double-word-aligned address.

Operation Performed:

 $\bar{A} \leftarrow Imag\{\bar{B}\}$

Parameters

- + a **[out]** Real BFP output vector \bar{A}
- **b [in]** Complex BFP input vector \overline{B}

4.3 Discrete Cosine Transform API

4.3.1 DCT API Quick Reference

Note: The forward DCTs are Type-II. The inverse of the Type-II DCT is the Type-III DCT, so Type-II and Type-III are supported here.

Brief	Forward Function	Inverse Function
6-point DCT	dct6_forward()	<pre>dct6_inverse()</pre>
8-point DCT	dct8_forward()	<pre>dct8_inverse()</pre>
12-point DCT	dct12_forward()	dct12_inverse()
16-point DCT	dct16_forward()	<pre>dct16_inverse()</pre>
24-point DCT	dct24_forward()	dct24_inverse()
32-point DCT	dct32_forward()	<pre>dct32_inverse()</pre>
48-point DCT	dct48_forward()	<pre>dct48_inverse()</pre>
64-point DCT	dct64_forward()	<pre>dct64_inverse()</pre>
8-by-8 2-dimensional DCT	dct8x8_forward()	<pre>dct8x8_inverse()</pre>

Table 4.7: DCT Functions - Quick Reference

group dct_api

Functions

```
void dct6_forward(int32_t y[6], const int32_t x[6])
```

6-point 32-bit forward DCT.

This function performs a 6-point forward type-II DCT on input vector \bar{x} , and populates output vector \bar{y} with the result. To avoid possible overflow or saturation, output \bar{y} is scaled down by a factor of 2^4 (see $dct6_exp$).

This operation may be safely performed in-place if x and y point to the same vector.

x and y must point to 8-byte-aligned addresses.

Operation Performed:

$$y_k \leftarrow \frac{1}{2^4} \left(2 \sum_{n=0}^{N-1} x_n \cos\left(k\pi \frac{2n+1}{2N}\right) \right)$$

for $k = 0, 1, \dots, (N-1)$
with $N = 6$

Parameters

• y – **[out]** Output vector \bar{y}

• x – [in] Input vector \bar{x}

Throws ET_LOAD_STORE

Raised if x or y is not double word-aligned (See Note: Vector Alignment)

void dct8_forward(int32_t y[8], const int32_t x[8])

8-point 32-bit forward DCT.

This function performs a 8-point forward type-II DCT on input vector \bar{x} , and populates output vector \bar{y} with the result. To avoid possible overflow or saturation, output \bar{y} is scaled down by a factor of 2^4 (see *dct8_exp*).

This operation may be safely performed in-place if x and y point to the same vector.

x and y must point to 8-byte-aligned addresses.

$$y_k \leftarrow \frac{1}{2^4} \left(2 \sum_{n=0}^{N-1} x_n \cos\left(k\pi \frac{2n+1}{2N}\right) \right)$$

for $k = 0, 1, \dots, (N-1)$
with $N = 8$



- + y [out] Output vector \bar{y}
- $\mathbf{x} [in]$ Input vector \bar{x}

Throws ET_LOAD_STORE

Raised if x or y is not double word-aligned (See Note: Vector Alignment)

void dct12_forward(int32_t y[12], const int32_t x[12])

12-point 32-bit forward DCT.

This function performs a 12-point forward type-II DCT on input vector \bar{x} , and populates output vector \bar{y} with the result. To avoid possible overflow or saturation, output \bar{y} is scaled down by a factor of 2^7 (see *dct12_exp*).

This operation may be safely performed in-place if x and y point to the same vector.

x and y must point to 8-byte-aligned addresses.

Operation Performed:

$$y_k \leftarrow \frac{1}{2^7} \left(2 \sum_{n=0}^{N-1} x_n \cos\left(k\pi \frac{2n+1}{2N}\right) \right)$$

for $k = 0, 1, \dots, (N-1)$
with $N = 12$

Parameters

- y [out] Output vector \bar{y}
- x [in] Input vector \bar{x}

Throws ET_LOAD_STORE

Raised if x or y is not double word-aligned (See Note: Vector Alignment)

void dct16_forward(int32_t y[16], const int32_t x[16])

16-point 32-bit forward DCT.

This function performs a 16-point forward type-II DCT on input vector \bar{x} , and populates output vector \bar{y} with the result. To avoid possible overflow or saturation, output \bar{y} is scaled down by a factor of 2^7 (see *dct16_exp*).

This operation may be safely performed in-place if x and y point to the same vector.

x and y must point to 8-byte-aligned addresses.

$$y_k \leftarrow \frac{1}{2^7} \left(2 \sum_{n=0}^{N-1} x_n \cos\left(k\pi \frac{2n+1}{2N}\right) \right)$$

for $k = 0, 1, \dots, (N-1)$
with $N = 16$



- + y [out] Output vector \bar{y}
- $\mathbf{x} [in]$ Input vector \bar{x}

Throws ET_LOAD_STORE

Raised if x or y is not double word-aligned (See Note: Vector Alignment)

void dct24_forward(int32_t y[24], const int32_t x[24])

24-point 32-bit forward DCT.

This function performs a 24-point forward type-II DCT on input vector \bar{x} , and populates output vector \bar{y} with the result. To avoid possible overflow or saturation, output \bar{y} is scaled down by a factor of 2^{10} (see *dct24_exp*).

This operation may be safely performed in-place if x and y point to the same vector.

x and y must point to 8-byte-aligned addresses.

Operation Performed:

$$y_k \leftarrow \frac{1}{2^{10}} \left(2 \sum_{n=0}^{N-1} x_n \cos\left(k\pi \frac{2n+1}{2N}\right) \right)$$

for $k = 0, 1, \dots, (N-1)$
with $N = 24$

Parameters

• y – [out] Output vector \bar{y}

• x – [in] Input vector \bar{x}

Throws ET_LOAD_STORE

Raised if x or y is not double word-aligned (See Note: Vector Alignment)

void dct32_forward(int32_t y[32], const int32_t x[32])

32-point 32-bit forward DCT.

This function performs a 32-point forward type-II DCT on input vector \bar{x} , and populates output vector \bar{y} with the result. To avoid possible overflow or saturation, output \bar{y} is scaled down by a factor of 2^{10} (see *dct32_exp*).

This operation may be safely performed in-place if x and y point to the same vector.

x and y must point to 8-byte-aligned addresses.

$$y_k \leftarrow \frac{1}{2^{10}} \left(2 \sum_{n=0}^{N-1} x_n \cos\left(k\pi \frac{2n+1}{2N}\right) \right)$$

for $k = 0, 1, \dots, (N-1)$
with $N = 32$



- y [out] Output vector \bar{y}
- $\mathbf{x} [in]$ Input vector \bar{x}

Throws ET_LOAD_STORE

Raised if x or y is not double word-aligned (See Note: Vector Alignment)

void dct48_forward(int32_t y[48], const int32_t x[48])

48-point 32-bit forward DCT.

This function performs a 48-point forward type-II DCT on input vector \bar{x} , and populates output vector \bar{y} with the result. To avoid possible overflow or saturation, output \bar{y} is scaled down by a factor of 2^{13} (see *dct48_exp*).

This operation may be safely performed in-place if x and y point to the same vector.

x and y must point to 8-byte-aligned addresses.

Operation Performed:

$$y_k \leftarrow \frac{1}{2^{13}} \left(2 \sum_{n=0}^{N-1} x_n \cos\left(k\pi \frac{2n+1}{2N}\right) \right)$$

for $k = 0, 1, \dots, (N-1)$
with $N = 48$

Parameters

• y – [out] Output vector \bar{y}

• $\mathbf{x} - [in]$ Input vector \bar{x}

Throws ET_LOAD_STORE

Raised if x or y is not double word-aligned (See Note: Vector Alignment)

void dct64_forward(int32_t y[64], const int32_t x[64])

64-point 32-bit forward DCT.

This function performs a 64-point forward type-II DCT on input vector \bar{x} , and populates output vector \bar{y} with the result. To avoid possible overflow or saturation, output \bar{y} is scaled down by a factor of 2^{13} (see *dct64_exp*).

This operation may be safely performed in-place if x and y point to the same vector.

x and y must point to 8-byte-aligned addresses.

$$y_k \leftarrow \frac{1}{2^{13}} \left(2 \sum_{n=0}^{N-1} x_n \cos\left(k\pi \frac{2n+1}{2N}\right) \right)$$

for $k = 0, 1, \dots, (N-1)$
with $N = 64$



- y [out] Output vector \bar{y}
- $\mathbf{x} [in]$ Input vector \bar{x}

Throws ET_LOAD_STORE

Raised if x or y is not double word-aligned (See Note: Vector Alignment)

void dct6_inverse(int32_t y[6], const int32_t x[6])

6-point 32-bit inverse DCT.

This function performs a 6-point inverse DCT (same as type-III DCT) on input vector \bar{x} , and populates output vector \bar{y} with the result.

This operation may be safely performed in-place if x and y point to the same vector.

x and y must point to 8-byte-aligned addresses.

Operation Performed:

$$y_k \leftarrow \frac{1}{N} \left(\frac{x_0}{2} + \sum_{n=1}^{N-1} x_n \cos\left(n\pi \frac{2k+1}{2N}\right) \right)$$

for $k = 0, 1, \dots, (N-1)$
with $N = 6$

Parameters

• y – [out] Output vector \bar{y}

+ x – [in] Input vector \bar{x}

Throws ET_LOAD_STORE

Raised if x or y is not double word-aligned (See Note: Vector Alignment)

void dct8_inverse(int32_t y[8], const int32_t x[8])

8-point 32-bit inverse DCT.

This function performs a 8-point inverse DCT (same as type-III DCT) on input vector \bar{x} , and populates output vector \bar{y} with the result.

This operation may be safely performed in-place if x and y point to the same vector.

x and y must point to 8-byte-aligned addresses.

Operation Performed:

$$y_k \leftarrow \frac{1}{N} \left(\frac{x_0}{2} + \sum_{n=1}^{N-1} x_n \cos\left(n\pi \frac{2k+1}{2N}\right) \right)$$

for $k = 0, 1, \dots, (N-1)$
with $N = 8$

Parameters

- y -[out] Output vector \bar{y}
- $\mathbf{x} [in]$ Input vector \bar{x}

Throws ET_LOAD_STORE

Raised if x or y is not double word-aligned (See Note: Vector Alignment)

void dct12_inverse(int32_t y[12], const int32_t x[12])

12-point 32-bit inverse DCT.

This function performs a 12-point inverse DCT (same as type-III DCT) on input vector \bar{x} , and populates output vector \bar{y} with the result.

This operation may be safely performed in-place if x and y point to the same vector.

x and y must point to 8-byte-aligned addresses.

Operation Performed:

$$y_k \leftarrow \frac{1}{N} \left(\frac{x_0}{2} + \sum_{n=1}^{N-1} x_n \cos\left(n\pi \frac{2k+1}{2N}\right) \right)$$

for $k = 0, 1, \dots, (N-1)$
with $N = 12$

Parameters

• y – **[out]** Output vector \bar{y}

• x – [in] Input vector \bar{x}

Throws ET_LOAD_STORE

Raised if x or y is not double word-aligned (See Note: Vector Alignment)

void dct16_inverse(int32_t y[16], const int32_t x[16])

16-point 32-bit inverse DCT.

This function performs a 16-point inverse DCT (same as type-III DCT) on input vector \bar{x} , and populates output vector \bar{y} with the result.

This operation may be safely performed in-place if x and y point to the same vector.

x and y must point to 8-byte-aligned addresses.

Operation Performed:

$$y_k \leftarrow \frac{1}{N} \left(\frac{x_0}{2} + \sum_{n=1}^{N-1} x_n \cos\left(n\pi \frac{2k+1}{2N}\right) \right)$$

for $k = 0, 1, \dots, (N-1)$
with $N = 16$

Parameters

• y – **[out]** Output vector \bar{y}



• x – [in] Input vector \bar{x}

Throws ET_LOAD_STORE

Raised if x or y is not double word-aligned (See Note: Vector Alignment)

void dct24_inverse(int32_t y[24], const int32_t x[24])

24-point 32-bit inverse DCT.

This function performs a 24-point inverse DCT (same as type-III DCT) on input vector \bar{x} , and populates output vector \bar{y} with the result.

This operation may be safely performed in-place if x and y point to the same vector.

x and y must point to 8-byte-aligned addresses.

Operation Performed:

$$y_k \leftarrow \frac{1}{N} \left(\frac{x_0}{2} + \sum_{n=1}^{N-1} x_n \cos\left(n\pi \frac{2k+1}{2N}\right) \right)$$

for $k = 0, 1, \dots, (N-1)$
with $N = 24$

Parameters

• y – **[out]** Output vector \bar{y}

• $\mathbf{x} - [in]$ Input vector \bar{x}

Throws ET_LOAD_STORE

Raised if x or y is not double word-aligned (See Note: Vector Alignment)

void dct32_inverse(int32_t y[32], const int32_t x[32])

32-point 32-bit inverse DCT.

This function performs a 32-point inverse DCT (same as type-III DCT) on input vector \bar{x} , and populates output vector \bar{y} with the result.

This operation may be safely performed in-place if x and y point to the same vector.

x and y must point to 8-byte-aligned addresses.

Operation Performed:

$$y_k \leftarrow \frac{1}{N} \left(\frac{x_0}{2} + \sum_{n=1}^{N-1} x_n \cos\left(n\pi \frac{2k+1}{2N}\right) \right)$$

for $k = 0, 1, \dots, (N-1)$
with $N = 32$

Parameters

- y **[out]** Output vector \bar{y}
- x [in] Input vector \bar{x}



Throws ET_LOAD_STORE

Raised if x or y is not double word-aligned (See Note: Vector Alignment)

void dct48_inverse(int32_t y[48], const int32_t x[48])

48-point 32-bit inverse DCT.

This function performs a 48-point inverse DCT (same as type-III DCT) on input vector \bar{x} , and populates output vector \bar{y} with the result.

This operation may be safely performed in-place if x and y point to the same vector.

x and y must point to 8-byte-aligned addresses.

Operation Performed:

$$y_k \leftarrow \frac{1}{N} \left(\frac{x_0}{2} + \sum_{n=1}^{N-1} x_n \cos\left(n\pi \frac{2k+1}{2N}\right) \right)$$

for $k = 0, 1, \dots, (N-1)$
with $N = 48$

Parameters

- y **[out]** Output vector \bar{y}
- $\mathbf{x} [in]$ Input vector \bar{x}

Throws ET_LOAD_STORE

Raised if x or y is not double word-aligned (See Note: Vector Alignment)

void dct64_inverse(int32_t y[64], const int32_t x[64])

64-point 32-bit inverse DCT.

This function performs a 64-point inverse DCT (same as type-III DCT) on input vector \bar{x} , and populates output vector \bar{y} with the result.

This operation may be safely performed in-place if x and y point to the same vector.

x and y must point to 8-byte-aligned addresses.

Operation Performed:

$$y_k \leftarrow \frac{1}{N} \left(\frac{x_0}{2} + \sum_{n=1}^{N-1} x_n \cos\left(n\pi \frac{2k+1}{2N}\right) \right)$$

for $k = 0, 1, \dots, (N-1)$
with $N = 64$

Parameters

- y **[out]** Output vector \bar{y}
- x [in] Input vector \bar{x}

Throws ET_LOAD_STORE

Raised if x or y is not double word-aligned (See Note: Vector Alignment)

headroom_t dct8x8_forward(int8_t y[8][8], const int8_t x[8][8], const right_shift_t sat)

8-by-8 2D 8-bit forward DCT.

This function performs a 2-dimensional 8-by-8 type-II DCT on 8-bit input tensor \bar{x} (with elements x_{rc}). Output tensor \bar{y} (with elements y_{rc}) is populated with the result.

This 2D DCT is performed by first applying a 1D 8-point DCT across each row of \bar{x} , and then applying a 1D 8-point DCT to each column of that intermediate tensor.

The output is scaled by a factor of 2^{-sat-8} . With sat = 0 this scaling is just enough to avoid any possible saturation. If saturation is considered acceptable, or known *a priori* to not be possible, negative values for sat can be used to increase precision on the output.

This operation may be safely performed in-place if x and y point to the same vector.

x and y must point to 8-byte-aligned addresses.

Operation Performed:

 $y_{rc} \leftarrow \frac{4\sum_{m=0}^{N-1}\sum_{n=0}^{N-1} \left(x_{mn}\cos\left(c\pi\frac{2n+1}{2N}\right)\cos\left(r\pi\frac{2m+1}{2N}\right)\right)}{2^{\mathtt{sat}+8}}$

for
$$r, c \in \{0, 1, \dots, (N-1)\}$$

with $N = 8$

Parameters

- y **[out]** Output vector \bar{y}
- $\mathbf{x} [in]$ Input vector \bar{x}
- sat [in] Additional output scaling exponent.

Throws ET_LOAD_STORE

Raised if x or y is not double word-aligned (See Note: Vector Alignment)

headroom_t dct8x8_inverse(int8_t y[8][8], const int8_t x[8][8], const right_shift_t sat)

8-by-8 2D 8-bit inverse DCT.

This function performs a 2-dimensional 8-by-8 type-III (inverse) DCT on 8-bit input tensor \bar{x} (with elements x_{rc}). Output tensor \bar{y} (with elements y_{rc}) is populated with the result.

This 2D DCT is performed by first applying a 1D 8-point DCT across each row of \bar{x} , and then applying a 1D 8-point DCT to each column of that intermediate tensor.

The output is scaled by a factor of 2^{-sat} . With sat = 0 this scaling is just enough to avoid any possible saturation. If saturation is considered acceptable, or known *a priori* to not be possible, negative values for sat can be used to increase precision on the output.

This operation may be safely performed in-place if x and y point to the same vector.

x and y must point to 8-byte-aligned addresses.

Operation Performed:

$$y_{rc} \leftarrow \frac{\frac{1}{N^2} \sum_{m=0}^{N-1} \sum_{n=0}^{N-1} \left(x_{mn} \cos\left(n\pi \frac{2c+1}{2N}\right) \cos\left(m\pi \frac{2r+1}{2N}\right) \right)}{2^{\text{sat}}}$$

for $r, c \in \{0, 1, \dots, (N-1)\}$
with $N = 8$

Parameters

- y [out] Output vector \bar{y}
- x [in] Input vector \bar{x}
- sat [in] Additional output scaling exponent.

Throws ET_LOAD_STORE

Raised if x or y is not double word-aligned (See Note: Vector Alignment)

Variables

static const exponent_t dct6_exp = 4

Scaling exponent associated with dct6_forward()

Let \bar{x} be the input to $dct6_forward()$ and \bar{y} the output. If x_exp and y_exp are the exponents associated with \bar{x} and \bar{y} respectively, then the following relation holds: $y_exp = x_exp + dct6_exp$

static const exponent_t dct8_exp = 4

Scaling exponent associated with dct8_forward()

Let \bar{x} be the input to $dct6_forward()$ and \bar{y} the output. If x_exp and y_exp are the exponents associated with \bar{x} and \bar{y} respectively, then the following relation holds: $y_exp = x_exp + dct8_exp$

static const exponent_t dct12_exp = 7

Scaling exponent associated with dct12_forward()

Let \bar{x} be the input to $dct12_forward()$ and \bar{y} the output. If x_exp and y_exp are the exponents associated with \bar{x} and \bar{y} respectively, then the following relation holds: $y_exp = x_exp + dct12_exp$

static const exponent_t dct16_exp = 7

Scaling exponent associated with dct16_forward()

Let \bar{x} be the input to $dct16_forward()$ and \bar{y} the output. If x_exp and y_exp are the exponents associated with \bar{x} and \bar{y} respectively, then the following relation holds: $y_exp = x_exp + dct16_exp$

static const exponent_t dct24_exp = 10

Scaling exponent associated with dct24_forward()

Let \bar{x} be the input to $dct24_forward()$ and \bar{y} the output. If x_exp and y_exp are the exponents associated with \bar{x} and \bar{y} respectively, then the following relation holds: $y_exp = x_exp + dct24_exp$

static const exponent_t dct32_exp = 10

Scaling exponent associated with dct32_forward()

Let \bar{x} be the input to $dct32_forward()$ and \bar{y} the output. If x_exp and y_exp are the exponents associated with \bar{x} and \bar{y} respectively, then the following relation holds: $y_exp = x_exp + dct32_exp$

static const exponent_t dct48_exp = 13

Scaling exponent associated with *dct48_forward()*

Let \bar{x} be the input to $dct_{48_forward}()$ and \bar{y} the output. If x_exp and y_exp are the exponents associated with \bar{x} and \bar{y} respectively, then the following relation holds: $y_exp = x_exp + dct_{48_exp}$

static const exponent_t dct64_exp = 13

Scaling exponent associated with *dct64_forward()*

Let \bar{x} be the input to $dct64_forward()$ and \bar{y} the output. If x_exp and y_exp are the exponents associated with \bar{x} and \bar{y} respectively, then the following relation holds: $y_exp = x_exp + dct64_exp$

4.4 Fast Fourier Transform API

4.4.1 FFT API Quick Reference

Brief	Forward Function	Inverse Function
BFP FFT on single real signal	<pre>bfp_fft_forward_mono()</pre>	<pre>bfp_fft_inverse_mono()</pre>
BFP FFT on single complex signal	<pre>bfp_fft_forward_complex()</pre>	<pre>bfp_fft_inverse_complex()</pre>
BFP FFT on pair of real signals	<pre>bfp_fft_forward_stereo()</pre>	<pre>bfp_fft_inverse_stereo()</pre>
BFP spectrum packing	<pre>bfp_fft_unpack_mono()</pre>	<pre>bfp_fft_pack_mono()</pre>
Low-level decimation-in-time FFT	<pre>fft_dit_forward()</pre>	<pre>fft_dit_inverse()</pre>
Low-level decimation-in-frequency FFT	<pre>fft_dif_forward()</pre>	<pre>fft_dif_inverse()</pre>
FFT on real signal of float	fft_f32_forward()	fft_f32_inverse()

Table 4.8: FFT Functions - Quick Reference

group fft_api

Functions

bfp_complex_s32_t *bfp_fft_forward_mono(bfp_s32_t *x)

Performs a forward real Discrete Fourier Transform on a real 32-bit sequence.

Performs an *N*-point forward real DFT on the real 32-bit BFP vector \mathbf{x} , where *N* is \mathbf{x} ->length. The operation is performed in-place, resulting in an *N*/2-element complex 32-bit BFP vector.

The operation performed is:

$$X[f] = \sum_{n=0}^{N-1} \left(x[n] \cdot e^{-j2\pi f n/N} \right)$$
 for $0 \le f \le N/2$

where x[n] is the BFP vector initially represented by x, and X[f] is the DFT of x[n] represented by the returned pointer.

The exponent, headroom, length and data contents of x are all updated by this function, though x->data will continue to point to the same address.

x->length must be a power of 2, and must be no larger than (1<<MAX_DIT_FFT_LOG2).

This function returns a $bfp_complex_s32_t$ pointer. This points to the same address as . This is intended as a convenience for user code.

Upon completion, the spectrum data is encoded in x->data as specified for real DFTs in Spectrum Packing. That is, x->data[f] for 1 <= f < (x->length) represent X[f] for $1 \leq f < (N/2)$ and x->data[0] represents X[0] + jX[N/2].

Example

```
// Initialize time domain data with samples.
int32_t buffer[N] = { ... };
bfp_s32_t samples;
bfp_s32_init(&samples, buffer, 0, N, 1);
// Perform the forward DFT
{
    bfp_complex_s32_t* spectrum = bfp_fft_forward_mono(&samples);
    // `samples` should no longer be used.
    // Operate on frequency domain data using `spectrum`
    ...
    // Perform the inverse DFT to go back to time domain
    bfp_fft_inverse_mono(spectrum); // returns (bfp_s32_t*) which is theu
    ...
    ...
    ...
    // Use `samples` again to use new time domain data.
...
```

Parameters

• $\mathbf{x} - [\text{inout}]$ The BFP vector x[n] to be DFTed.

Returns

Address of input BFP vector x, cast as bfp_complex_s32_t*.

bfp_s32_t *bfp_fft_inverse_mono(bfp_complex_s32_t *x)

Performs an inverse real Discrete Fourier Transform on a complex 32-bit sequence.

Performs an *N*-point inverse real DFT on the real 32-bit BFP vector \mathbf{x} , where *N* is 2*x->length. The operation is performed in-place, resulting in an *N*-element real 32-bit BFP vector.

The operation performed is:

$$x[n] = \sum_{f=0}^{N/2} \left(X[f] \cdot e^{j2\pi f n/N} \right)$$

for $0 \le n < N$

where X[f] is the BFP vector initially represented by x, and x[n] is the IDFT of X[f] represented by the returned pointer.

The exponent, headroom, length and data contents of x are all updated by this function, though x->data will continue to point to the same address.

x->length must be a power of 2, and must be no larger than (1<<(MAX_DIT_FFT_LOG2-1)).

This function returns a bfp_s32_t pointer. This points to the same address as . This is intended as a convenience for user code.

When calling, the spectrum data must be encoded in x->data as specified for real DFTs in Spectrum Packing. That is, x->data[f] for 1 <= f < (x->length) represent X[f] for $1 \le f < N/2$, and x->data[0] represents X[0] + jX[N/2].

Example

```
// Initialize time domain data with samples.
int32_t buffer[N] = { ... };
bfp_s32_t samples;
bfp_s32_init(&samples, buffer, 0, N, 1);
// Perform the forward DFT
ſ
    bfp_complex_s32_t* spectrum = bfp_fft_forward_mono(&samples);
    // `samples` should no longer be used.
    // Operate on frequency domain data using `spectrum`
    . . .
    // Perform the inverse DFT to go back to time domain
    bfp_fft_inverse_mono(spectrum); // returns (bfp_s32_t*) which is the__
\rightarrow address of `samples`
}
// Use `samples` again to use new time domain data.
. . .
```

Parameters

• $\mathbf{x} - [\text{inout}]$ The BFP vector X[f] to be IDFTed.

Returns

Address of input BFP vector x, cast as bfp_s32_t*.

void bfp_fft_forward_complex(bfp_complex_s32_t *x)

Performs a forward complex Discrete Fourier Transform on a complex 32-bit sequence.

Performs an *N*-point forward complex DFT on the complex 32-bit BFP vector **x**, where *N* is **x**->length. The operation is performed in-place.

The operation performed is:

$$X[f] = \sum_{n=0}^{N-1} \left(x[n] \cdot e^{-j2\pi f n/N} \right)$$

for $0 < f < N$

where x[n] is the BFP vector initially represented by x, and X[f] is the DFT of x[n], also represented by x upon completion.

The exponent, headroom and data contents of x are updated by this function. x->data will continue to point to the same address.

x->length (N) must be a power of 2, and must be no larger than (1<<MAX_DIT_FFT_LOG2).

Upon completion, the spectrum data is encoded in x as specified in Spectrum Packing. That is, x->data[f] for 0 <= f < (x->length) represent X[f] for $0 \le f < N$.

Example

```
// Initialize complex time domain data with samples.
complex_s32_t buffer[N] = { ... };
bfp_complex_s32_t vector;
bfp_complex_s32_init(&vector, buffer, 0, N, 1);
// Perform the forward DFT
bfp_fft_forward_mono(&vector);
// Operate on frequency domain data
...
// Perform the inverse DFT to go back to time domain
bfp_fft_inverse_mono(&vector);
// `vector` contains (complex) time-domain data again
...
```

Parameters

• $\mathbf{x} - [\text{inout}]$ The BFP vector x[n] to be DFTed.

void bfp_fft_inverse_complex(bfp_complex_s32_t *x)

Performs an inverse complex Discrete Fourier Transform on a complex 32-bit sequence.

Performs an *N*-point inverse complex DFT on the complex 32-bit BFP vector **x**, where *N* is **x**->length. The operation is performed in-place.

The operation performed is:

$$x[n] = \sum_{f=0}^{N-1} \left(X[f] \cdot e^{j2\pi f n/N} \right)$$
 for $0 < f < N$

where X[f] is the BFP vector initially represented by x, and x[n] is the DFT of X[f], also represented by x upon completion.



The exponent, headroom and data contents of x are updated by this function. x->data will continue to point to the same address.

x->length must be a power of 2, and must be no larger than (1<<MAX_DIT_FFT_LOG2).

The data initially encoded in x are interpreted as specified in Spectrum Packing. That is, x->data[f] for 0 <= f < (x->length) represent X[f] for $0 \le f < N$.

Example

```
// Initialize complex time domain data with samples.
complex_s32_t buffer[N] = { ... };
bfp_complex_s32_t vector;
bfp_complex_s32_init(&vector, buffer, 0, N, 1);
// Perform the forward DFT
bfp_fft_forward_mono(&vector);
// Operate on frequency domain data
...
// Perform the inverse DFT to go back to time domain
bfp_fft_inverse_mono(&vector);
// `vector` contains (complex) time-domain data again
...
```

Parameters

• $\mathbf{x} - [\text{inout}]$ The BFP vector x[n] to be IDFTed.

void bfp_fft_forward_stereo(bfp_s32_t *a, bfp_s32_t *b, complex_s32_t scratch[])

Performs a forward real Discrete Fourier Transform on a pair of real 32-bit sequences.

Performs an *N*-point forward real DFT on the real 32-bit BFP vectors \bar{a} and \bar{b} , where *N* is a->length (which must equal b->length). The resulting spectra, \bar{A} and \bar{B} , are placed in a and b. Each spectrum is a *N*/2-element complex 32-bit BFP vectors. To access the spectrum, the pointers a and b should be cast to bfp_complex_s32_t* following a call to this function.

The operation performed is:

$$\begin{split} A[f] &= \sum_{n=0}^{N-1} \left(a[n] \cdot e^{-j2\pi f n/N} \right) \text{ for } 0 \le f \le N/2 \\ B[f] &= \sum_{n=0}^{N-1} \left(b[n] \cdot e^{-j2\pi f n/N} \right) \text{ for } 0 \le f \le N/2 \end{split}$$

where a[n] and b[n] are the two time-domain sequences represented by input BFP vectors **a** and **b**, and A[f] and B[f] are the DFT of a[n] and b[n] respectively.

a->length (N) must be equal to b->length, must be a power of 2, and must be no larger than(1<<MAX_DIT_FFT_LOG2)`.

The parameters and are used as both inputs and outputs. To access the result of the FFT, **a** and **b** should be cast to $bfp_complex_s32_t^*$. The structs' metadata (e.g. exp, hr, length) are updated by this function to reflect this change of interpretation. The bfp_s32_t references should be considered corrupted after this call (at least until $bfp_ff_inverse_stereo()$ is called).

The spectrum data is encoded in a->data and b->data as specified for real DFTs in Spectrum Packing. That is, a->data[f] for 1 <= f < (a->length) represent A[f] for $1 \le f < (N/2)$ and a->data[0] represents A[0] + jA[N/2]. Likewise for the encoding of b->data.



This function requires a scratch buffer large enough to contain $N comp lex_{s32_t}$ elements.

Deprecated:

Example

```
// Initialize time domain data with samples.
int32_t bufferA[N] = \{ \dots \};
int32_t bufferB[N] = { ... };
complex_s32_t scratch[N]; // scratch buffer -- contents don't matter
bfp_s32_t channel_A, channel_B;
bfp_s32_init(&channel_A, buffer, 0, N, 1);
bfp_s32_init(&channel_B, buffer, 0, N, 1);
// Perform the forward DFT
bfp_fft_forward_stereo(&channel_A, &channel_B, scratch);
// channel_A and channel_B should now be considered clobbered as the structs<sub>11</sub>
→are now
// effectively bfp_complex_s32_t
bfp_complex_s32_t* chanA = (bfp_complex_s32_t*) &channel_A;
bfp_complex_s32_t* chanB = (bfp_complex_s32_t*) &channel_B;
// Operate on frequency domain data using `chanA` and `chanB`
// Perform the inverse DFT to go back to time domain
bfp_fft_inverse_stereo(&chanA, &chanB, scratch);
// Use channel_A and channel_B again to use new time domain data.
. . .
```

// Suppress this from generated documentation for the time being //

Note:

Use of this function is not currently recommended. It functions correctly, but a recent change in this library's API (namely, dropping support for channel-pair vectors) means this function is no more computationally efficient than calling $bfp_fft_forward_mono()$ on each input vector separately. Additionally, this function currently requires a scratch buffer, whereas the mono FFT does not.

Parameters

- a **[inout]** [Input] Time-domain BFP vector \bar{a} . [Output] Frequency domain BFP vector \bar{A}
- **b [inout]** [Input] Time-domain BFP vector \overline{b} . [Output] Frequency domain BFP vector \overline{B}
- scratch Scratch buffer of at least a->length complex_s32_t elements

Performs an inverse real Discrete Fourier Transform on a pair of complex 32-bit sequences.

Performs an *N*-point inverse real DFT on the 32-bit complex BFP vectors \overline{A} and \overline{B} (A_fft and B_fft respectively), where *N* is A_fft->length. The resulting real signals, \overline{a} and \overline{b} , are placed in A_fft and B_fft. Each time-domain result is a *N*/2-element real 32-bit BFP vectors. To access the spectrum, the pointers A_fft and B_fft should be cast to bfp_s32_t* following a call to this function.

The operation performed is:

$$\begin{split} a[n] &= \sum_{f=0}^{N/2-1} \left(A[f] \cdot e^{j2\pi f n/N} \right) \text{ for } 0 \le n < N \\ b[n] &= \sum_{f=0}^{N/2-1} \left(B[f] \cdot e^{j2\pi f n/N} \right) \text{ for } 0 \le n < N \end{split}$$

where A[f] and B[f] are the frequency spectra represented by BFP vectors A_fft and B_fft, and a[n] and b[n] are the IDFT of A[f] and B[f].

A_fft->length (N) must be a power of 2, and must be no larger than (1<<(MAX_DIT_FFT_LOG2-1)).

The parameters and are used as both inputs and outputs. To access the result of the IFFT, A_fft and B_fft should be cast to bfp_s32_t *. The structs' metadata (e.g. exp, hr, length) are updated by this function to reflect this change of interpretation. The $bfp_complex_s32_t$ references should be considered corrupted after this call.

The spectrum data encoded in A_fft->data and A_fft->data are interpreted as specified for real DFTs in Spectrum Packing. That is, A_fft->data[f] for 1 <= f < (a->length) represent A[f] for 1 $\leq f < (N/2)$ and A_fft->data[0] represents A[0] + jA[N/2]. Likewise for the encoding of B_fft->data.

This function requires a scratch buffer large enough to contain $2N \ comp \ lex_s 32_t$ elements.

Deprecated:

Example

```
// Initialize time domain data with samples.
int32_t bufferA[N] = \{ \dots \};
int32_t bufferB[N] = { ... };
complex_s32_t scratch[N]; // scratch buffer -- contents don't matter
bfp_s32_t channel_A, channel_B;
bfp_s32_init(&channel_A, buffer, 0, N, 1);
bfp_s32_init(&channel_B, buffer, 0, N, 1);
// Perform the forward DFT
bfp_fft_forward_stereo(&channel_A, &channel_B, scratch);
// channel_A and channel_B should now be considered clobbered as the structs_
→are now
// effectively bfp_complex_s32_t
bfp_complex_s32_t* chanA = (bfp_complex_s32_t*) &channel_A;
bfp_complex_s32_t* chanB = (bfp_complex_s32_t*) &channel_B;
// Operate on frequency domain data using `chanA` and `chanB`
// Perform the inverse DFT to go back to time domain
```

(continues on next page)

(continued from previous page)

```
bfp_fft_inverse_stereo(&chanA, &chanB, scratch);
```

// Use channel_A and channel_B again to use new time domain data. \ldots

// Suppress this from generated documentation for the time being //

Note:

Use of this function is not currently recommended. It functions correctly, but a recent change in this library's API (namely, dropping support for channel-pair vectors) means this function is no more computationally efficient than calling $bfp_fft_forward_mono()$ on each input vector separately. Additionally, this function currently requires a scratch buffer, whereas the mono FFT does not.

Parameters

- A_fft [inout] [Input] Freq-domain BFP vector \bar{A} . [Output] Time domain BFP vector \bar{b}
- B_fft [inout] [Input] Freq-domain BFP vector \bar{b} . [Output] Time domain BFP vector \bar{b}
- scratch Scratch buffer of at least 2*A_fft->length complex_s32_t elements

void bfp_fft_unpack_mono(bfp_complex_s32_t *x)

Unpack the spectrum resulting from *bfp_fft_forward_mono()*.

The DFT of a real signal is periodic with period FFT_N (the FFT length) and has a complex conjugate symmetry about index 0. These two properties guarantee that the imaginary part of both the DC component (index 0) and the Nyquist component (index FFT_N/2) of the spectrum are zero. To compute the forward FFT in-place, *bfp_fft_forward_mono()* packs the real part of the Nyquist rate component of the output spectrum into the imaginary part of the DC component.

This may be undesirable when operating on the signal's complex spectrum. Use this function to unpack the Nyquist component. This function will also adjust the BFP vector's length to reflect this unpacking.

NOTE: If you intend to unpack the spectrum using this function, the buffer for the time-domain BFP vector must have length FFT_N+2, rather than FFT_N (int32_t elements), but these should NOT be reflected in the time-domain BFP vector's length field.

$Re\{x_{N/2}\}$	$\leftarrow Im\{x_0\}$
$Im\{x_0\}$	$\leftarrow 0$
$Im\{x_{N/2}\}$	$\leftarrow 0$
x.length	$\leftarrow x.length + 1$

NOTE: Before *bfp_fft_inverse_mono()* may be applied, *bfp_fft_pack_mono()* must be called, as the inverse FFT expects the data to be packed.

See also:

bfp_fft_forward_mono, bfp_fft_pack_mono

Parameters

• x - [inout] The spectrum to be unpacked

void bfp_fft_pack_mono(bfp_complex_s32_t *x)

Pack the spectrum resulting from *bfp_fft_unpack_mono()*.

This function applies the reverse process of *bfp_fft_unpack_mono()*, to prepare it for an inverse FFT using *bfp_fft_inverse_mono()*.

See also:

bfp_fft_inverse_mono, bfp_fft_unpack_mono

Parameters

• x - [inout] The spectrum to be packed

void fft_dit_forward(complex_s32_t x[], const unsigned N, headroom_t *hr, exponent_t *exp)

Compute a forward DFT using the decimation-in-time FFT algorithm.

This function computes the N-point forward DFT of a complex input signal using the decimation-intime FFT algorithm. The result is computed in-place.

Conceptually, the operation performed is the following:

$$X[f] = \frac{1}{2^{\alpha}} \sum_{n=0}^{N-1} \left(x[n] \cdot e^{-j2\pi f n/N} \right) \text{ for } 0 \le f < N$$

x[] is interpreted to be a block floating-point vector with shared exponent *exp and with *hr bits of headroom initially in x[]. During computation, this function monitors the headroom of the data and compensates to avoid overflows and underflows by bit-shifting the data up or down as appropriate. In the equation above, α represents the (net) number of bits that the data was right-shifted by.

Upon completion, *hr is updated with the final headroom in x[], and the exponent *exp is incremented by α .

Note: In order to guarantee that saturation will not occur, x[] must have an *initial* headroom of at least 2 bits.

Parameters

- x [inout] The N-element complex input vector to be transformed.
- N [in] The size of the DFT to be performed.
- hr [inout] Pointer to the initial headroom in x[].
- exp [inout] Pointer to the initial exponent associated with x[].

Throws ET_LOAD_STORE

Raised if x is not word-aligned (See Note: Vector Alignment)

void fft_dit_inverse(complex_s32_t x[], const unsigned N, headroom_t *hr, exponent_t *exp)

Compute an inverse DFT using the decimation-in-time IFFT algorithm.

This function computes the N-point inverse DFT of a complex spectrum using the decimation-in-time IFFT algorithm. The result is computed in-place.

Conceptually, the operation performed is the following:

$$x[n] = \frac{1}{2^{\alpha}} \sum_{f=0}^{N-1} \left(X[f] \cdot e^{j2\pi f n/N} \right) \text{ for } 0 \le n < N$$

x[] is interpreted to be a block floating-point vector with shared exponent *exp and with *hr bits of headroom initially in x[]. During computation, this function monitors the headroom of the data and compensates to avoid overflows and underflows by bit-shifting the data up or down as appropriate. In the equation above, α represents the (net) number of bits that the data was right-shifted by.

Upon completion, *hr is updated with the final headroom in x [], and the exponent *exp is incremented by α .

Note: In order to guarantee that saturation will not occur, x[] must have an *initial* headroom of at least 2 bits.

Parameters

- x [inout] The N-element complex input vector to be transformed.
- \mathbb{N} **[in]** The size of the inverse DFT to be performed.
- hr [inout] Pointer to the initial headroom in x[].
- exp [inout] Pointer to the initial exponent associated with x[].

Throws ET_LOAD_STORE

Raised if x is not word-aligned (See Note: Vector Alignment)

void fft_dif_forward(complex_s32_t x[], const unsigned N, headroom_t *hr, exponent_t *exp)

Compute a forward DFT using the decimation-in-frequency FFT algorithm.

This function computes the N-point forward DFT of a complex input signal using the decimation-infrequency FFT algorithm. The result is computed in-place.

Conceptually, the operation performed is the following:

$$X[f] = \frac{1}{2^{\alpha}} \sum_{n=0}^{N-1} \left(x[n] \cdot e^{-j 2 \pi f n/N} \right) \text{ for } 0 \leq f < N$$

x[] is interpreted to be a block floating-point vector with shared exponent *exp and with *hr bits of headroom initially in x[]. During computation, this function monitors the headroom of the data and compensates to avoid overflows and underflows by bit-shifting the data up or down as appropriate. In the equation above, α represents the (net) number of bits that the data was right-shifted by.

Upon completion, *hr is updated with the final headroom in x[], and the exponent *exp is incremented by α .

Note: In order to guarantee that saturation will not occur, x[] must have an *initial* headroom of at least 2 bits.

Parameters

- x [inout] The N-element complex input vector to be transformed.
- N [in] The size of the DFT to be performed.
- hr [inout] Pointer to the initial headroom in x[].
- exp [inout] Pointer to the initial exponent associated with x[].

Throws ET_LOAD_STORE

Raised if x is not word-aligned (See Note: Vector Alignment)

void fft_dif_inverse(complex_s32_t x[], const unsigned N, headroom_t *hr, exponent_t *exp)

Compute an inverse DFT using the decimation-in-frequency IFFT algorithm.

This function computes the N-point inverse DFT of a complex spectrum using the decimation-infrequency IFFT algorithm. The result is computed in-place.

Conceptually, the operation performed is the following:

$$x[n] = \frac{1}{2^{\alpha}} \sum_{f=0}^{N-1} \left(X[f] \cdot e^{j2\pi f n/N} \right) \text{ for } 0 \le n < N$$

x[] is interpreted to be a block floating-point vector with shared exponent *exp and with *hr bits of headroom initially in x[]. During computation, this function monitors the headroom of the data and compensates to avoid overflows and underflows by bit-shifting the data up or down as appropriate. In the equation above, α represents the (net) number of bits that the data was right-shifted by.

Upon completion, *hr is updated with the final headroom in x[], and the exponent *exp is incremented by α .

Note: In order to guarantee that saturation will not occur, x[] must have an *initial* headroom of at least 2 bits.

Parameters

- x [inout] The N-element complex input vector to be transformed.
- N [in] The size of the inverse DFT to be performed.
- hr [inout] Pointer to the initial headroom in x[].
- exp [inout] Pointer to the initial exponent associated with x[].

Throws ET_LOAD_STORE

Raised if x is not word-aligned (See Note: Vector Alignment)

4.5 Filtering API

Filter	Function	Brief
32-bit FIR	filter_fir_s32_init()	Initialize filter
32-bit FIR	filter_fir_s32_add_sample()	Add sample (without computing output)
32-bit FIR	filter_fir_s32()	Process next sample
16-bit FIR	filter_fir_s16_init()	Initialize filter
16-bit FIR	filter_fir_s16_add_sample()	Add sample (without computing output)
16-bit FIR	filter_fir_s16()	Process next sample
32-bit Biquad	filter_biquad_s32()	Process next sample (single block)
32-bit Biquad	filter_biquads_s32()	Process next sample (multi block)



group filter_api

Functions

Initialize a 32-bit FIR filter.

Before *filter_fir_s32()* or *filter_fir_s32_add_sample()* can be used on a filter it must be initialized with a call to this function.

sample_buffer and coefficients must be at least 4 * tap_count bytes long, and aligned to a 4-byte
(word) boundary.

See *filter_fir_s32_t* for more information about 32-bit FIR filters and their operation.

See also:

filter_fir_s32_t

Parameters

- filter [out] Filter struct to be initialized
- sample_buffer [in] Buffer used by the filter to contain state information. Must be at
 least tap_count elements long
- tap_count [in] Order of the FIR filter; number of filter taps
- coefficients [in] Array containing filter coefficients.
- **shift [in]** Unsigned arithmetic right-shift applied to accumulator to get filter output sample

void filter_fir_s32_add_sample(filter_fir_s32_t *filter, const int32_t new_sample)

Add a new input sample to a 32-bit FIR filter without processing an output sample.

This function adds a new input sample to filter's state without computing a new output sample. This is a constant- time operation and can be used to quickly pre-load a filter with sample data.

See *filter_fir_s32_t* for more information about FIR filters and their operation.

See also:

filter_fir_s32_t

Parameters

- filter [inout] Filter struct to have the sample added
- new_sample [in] Sample to be added to filter's history

int32_t filter_fir_s32(filter_fir_s32_t *filter, const int32_t new_sample)

This function implements a Finite Impulse Response (FIR) filter.

The new input sample new_sample is added to this filter's state, and a new output sample is computed and returned as specified in $filter_fir_s32_t$.

With a large number of filter taps, this function takes approximately 3 thread cycles per 8 filter taps.

See also:

filter_fir_s32_t

Parameters

- filter [inout] Filter to be processed
- new_sample [in] New input sample to be processed by filter

Returns

Next filtered output sample

Initialize a 16-bit FIR filter.

Before *filter_fir_s16()* or *filter_fir_s16_add_sample()* can be used on a filter it must be initialized with a call to this function.

sample_buffer and coefficients must be at least 2 * tap_count bytes long, and aligned to a 4-byte
(word) boundary.

See *filter_fir_s16_t* for more information about 16-bit FIR filters and their operation.

See also:

filter_fir_s16_t

Parameters

- filter [out] Filter struct to be initialized
- sample_buffer [in] Buffer used by the filter to contain state information. Must be at
 least tap_count elements long
- tap_count [in] Order of the FIR filter; number of filter taps
- coefficients [in] Array containing filter coefficients
- shift [in] Unsigned arithmetic right-shift applied to accumulator to get filter output sample

void filter_fir_s16_add_sample(filter_fir_s16_t *filter, const int16_t new_sample)

Add a new input sample to a 16-bit FIR filter without processing an output sample.

This function adds a new input sample to filter's state without computing a new output sample.

See *filter_fir_s16_t* for more information about FIR filters and their operation.

See also:

filter_fir_s16_t

Parameters

- filter [inout] Filter struct to have the sample added
- new_sample [in] Sample to be added to filter's history

int16_t filter_fir_s16(filter_fir_s16_t *filter, const int16_t new_sample)

This function implements a Finite Impulse Response (FIR) filter.

The new input sample new_sample is added to this filter's state, and a new output sample is computed and returned as specified in *filter_fir_s16_t*.

With a large number of filter taps, this function takes approximately 3 thread cycles per 16 filter taps.

See also:

filter_fir_s16_t

Parameters

- filter [inout] Filter to be processed
- new_sample [in] New input sample to be processed by filter

Returns

Next filtered output sample

int32_t filter_biquad_s32(filter_biquad_s32_t *filter, const int32_t new_sample)

This function implements a 32-bit Biguad filter.

The new input sample new_sample is added to this filter's state, and a new output sample is computed and returned as specified in *filter_biquad_s32_t*.

This function processes a single filter block containing (up to) 8 biquad filter sections. For biquad filters containing 2 or more filter blocks (more than 8 biquad filter sections), see *filter_biquads_s32(*).

See also:

filter_biquad_s32_t, filter_biquads_s32

Parameters

- filter [inout] Filter to be processed
- new_sample [in] New input sample to be processed by filter

Returns

Next filtered output sample

This function implements a 32-bit Biquad filter.

The new input sample new_sample is added to this filter's state, and a new output sample is computed and returned as specified in *filter_biquad_s32_t*.

This function processes one or more filter blocks, with each block containing up to 8 biquad filter sections.

See also:

filter_biquad_s32_t, filter_biquad_s32

Parameters

- biquads [inout] Filter blocks to be processed
- block_count [in] Number of filter blocks in biquads
- new_sample [in] New input sample to be processed by filter

Returns

Next filtered output sample

struct filter_fir_s32_t

#include <filter.h> 32-bit Discrete-Time Finite Impulse Response (FIR) Filter

Todo:

Move most of this information out to higher-level documentation

Filter Model

This struct represents an N-tap 32-bit discrete-time FIR Filter.

At each time step, the FIR filter consumes a single 32-bit input sample and produces a single 32-bit output sample.

To process a new input sample and compute a new output sample, use *filter_fir_s32()*. To add a new input sample to the filter without computing a new output sample, use *filter_fir_s32_add_sample()*.

An N-tap FIR filter contains N 32-bit cofficients (pointed to by coef) and N words of state data (pointed to by state. The state data is a vector of the N most recent input samples. When processing a new input sample at time step t, x[t] is the new input sample, x[t-1] is the previous input sample, and so on, up to x[t-(N-1)], which is the oldest input considered when computing the new output sample (see note 1 below). The coefficients form a vector b[], where b[k] is the coefficient by which the kth oldest input sample is multiplied. There is an additional parameter shift which scales the output as described below. Both the coefficients and shift are considered to be constants which do not change after initialization (although nothing should break if they are changed to new valid values).

At time step t, the output sample y[t] is computed based on the inner product (i.e. sum of element-wise products) of the coefficients and state data as follows (a more detailed description is below):

acc = x[t-0] * b[0] + x[t-1] * b[1] + x[t-2] * b[2] + ... + x[t-(N-1)] * b[N-1] y[t] = acc >> shift

Importantly, all three of the operators above (addition, multiplication and the rightwards bit-shift) have slightly ideosyncratic meanings.

The products have a built-in rounding arithmetic right-shift of 30 bits, where ties round toward positive infinity. This is a hardware feature which allows for longer filters (larger N) without sacrificing coefficient precision. These element-wise products accumulate into 8 40-bit accumulators saturate the sums at symmetric 40-bit bounds (see Symmetrically Saturating Arithmetic). The order in which the taps are accumulated is unspecified (see note 2 below).

After each tap has been accumulated, the 8 accumulators are then added together to get a 64bit penultimate result (with 43 useful bits). Finally, an unsigned rounding arithmetic right-shift of shift bits is applied to the 64-bit sum, and the final result is saturated to the symmetric 32-bit range (-INT32_MAX to INT32_MAX inclusive).

Below is a more detailed description of the operations performed (not including the saturation logic applied by the accumulators).

$$y[t] = sat_{32} \left(round \left(\left(\sum_{k=0}^{N-1} round(x[t-k] \cdot b[k] \cdot 2^{-30}) \right) \cdot 2^{-shift} \right) \right)$$

where $sat_{32}()$ saturates to $\pm (2^{31} - 1)$

and $\mathit{round}()$ rounds to the nearest integer, with ties rounding towards $+\infty$

Operations

Initialize: A *filter_fir_s32_t* filter is initialized with a call to *filter_fir_s32_init()*. The caller supplies information about the filter, including the number of taps and pointers the coefficients and a state buffer. It is typically recommended that the state buffer be cleared to all 0s before initializing.

Add Sample: To add a new input sample without computing a new output sample, use *fil-ter_fir_s32_add_sample()*. This is a constant-time operation which does not depend on the number of filter taps. This may be useful in some situations, for example, to quickly pre-load the filter's state buffer with multiple samples, without incurring the cost of computing an output with each added sample.

Process Sample: To process a new input sample and produce a new output sample, use *filter_fir_s32(*).

Fields

After initialization via $filter_fir_s32_init()$, the contents of the $filter_fir_s32_t$ struct are considered to be opaque, and may change between major versions. In general, user code should not need to access its members.

num_taps is the order of the filter, or the number of taps. It is also the (minimum) size of the buffers to which coef and state point, in elements (where each element is 4 bytes). The time required to process an input sample and produce an output sample is approximately linear in num_taps (see Performance below).

head is the index into state at which the next sample will be added.

shift is the unsigned arithmetic rounding saturating right-shift applied to internal accumulator to get a final output.

coef is a pointer to a buffer (supplied by the user at initialization) containing the tap coefficients. The coefficients are stored in forward order, with lower indices corresponding to newer samples. coef[0], then, corresponds to b[0], coef[1] to b[1], and so on. None of the functions which operate on *filter_fir_s32_t* structs in this library will modify the contents of the buffer to which coef points. This buffer must be at least num_taps words long.

state is a pointer to a buffer (supplied by the user at initialization) containing the state data — a history of the num_taps most recent input samples. state is used in a circular fashion with head indicating the index at which the next sample will be inserted.

Performance

More work remains to fully characterize the time performance of this FIR filter, but asymptotically (i.e. with a large number of filter taps) processing a new input sample to produce a new output sample takes approximately 3 thread cycles per 8 filter taps.

That assumes that both the coefficients (pointed to by coef) and state buffer (pointed to by state) are stored directly in SRAM.

Coefficient Scaling

Suppose you're starting with a floating-point FIR filter model with coefficients B[k] which operates on a sequence of 32-bit integer input samples x[t] to get a result Y[t] where

Y[t] = x[t-0] * B[0] + x[t-1] * B[1] + ... + x[t-(N-1)] * B[N-1]

Because of the 30-bit right-shift and the right-shift of the final accumulator by shift bits, the coefficients b[k] to use with this library can be thought of as fixed-point values with 30 + shift fractional bits.

The floating-point coefficients B[k] can then be naively converted to fixed-point coefficients b[k]

```
shift = 0
b[k] = (int32_t) round(ldexp(B[k], 30)
```

After this, any further doubling of the coefficients can be compensated for without changing the overall gain by incrementing shift.

To maximize precision, you'll typically want **shift** to be as large as possible while in the worst case to be considered neither saturates the internal accumulator (which, for safety, should generally be assumed to be 42 bits), nor saturates the final 32-bit output when **shift** is applied.

The details of this depend on various details, such as your filter's gain and the statistics of the sequence x[t] (e.g. any headroom x[t] is known a priori to have).

Filter Conversion

This library includes a python script which converts existing floating-point FIR filter coefficients into a suitable representation and generates code for easily initializing and executing the filter. See *Note: Digital Filter Conversion* for more.

Usage Example

```
// Tap count
#define N
                256
# define B_VAL ldexp(1.0/N, 30+7)
                                        // Value for (all) coefficients
const int32_t b[TAPS] =
                                        // The filter coefficients
{ B_VAL, B_VAL, B_VAL, ..., B_VAL };
                                        // The (unsigned) right-shift applied \Box
const right_shift_t shift = 7;
\rightarrow to the final accumulator
int32_t state_buff[TAPS] = { 0 }; // Filter state buffer, initialized tout
\rightarrow 0's
                           // The filter struct
filter_fir_s32_t filter;
# define SAMPLE_COUNT
                       1024
int32_t x[SAMPLE_COUNT] = { ... }; // Some sequence of input samples
// Initialize
filter_fir_s32_init(&filter, state_buff, N, b, shift);
// Just add the first 64 without processing output samples. (not necessary)
for(unsigned i = 0; i < 64; i++)</pre>
   filter_fir_s32_add_sample(&filter, x[i]);
// Process the rest, generating a sequence of filtered output samples
int32_t y[SAMPLE_COUNT] = { 0 }; //Output samples (first 64 never get____
\rightarrow updated here)
for(unsigned i = 64; i < SAMPLE_COUNT; i++)</pre>
   y[i] = filter_fir_s32(&filter, x[i]);
// Do something with output sequence
. . .
```

This example creates a simple 256-tap filter which averages the most recent 256 samples.

Each b[k] is 2^{29} , and the final accumulator is right-shifted 7 bits. In the worst case, all input samples are -2^{31} . In that case, the final accumulator value is $256 \cdot (2^{29} \cdot -2^{31} \cdot 2^{-30}) = -2^{38}$, well below the saturation limit of the accumulator. After shift is applied, that becomes $-2^{38} \cdot 2^{-7} = -2^{31}$. Finally, the 32-bit symmetric saturation logic is applied, making the final output value $-2^{31} + 1$.

Notes

a. state is a circular buffer, and so the index of x[t] within state changes with each input sample. The state field of this struct is considered to be opaque — its exact usage may change between versions. b. Ordinarily integer sums are associative, so the order in which elements are added added does not affect the final result. The sum that the FIR filters use, however, is saturating, with the saturation logic being applied throughout the sum. This saturation is a hard non-linearity and is *not* associative. The details of exactly when each tap is accumulated and into which accumulator are complicated and subject to change. It is best to construct a filter such that no ordering of the taps will saturate the accumulators.

See also:

filter_fir_s32_init, filter_fir_s32_add_sample, filter_fir_s32

struct filter_fir_s16_t

#include <filter.h> 16-bit Discrete-Time Finite Impulse Response (FIR) Filter

Filter Model

This struct represents an N-tap 16-bit discrete-time FIR Filter.

At each time step, the FIR filter consumes a single 16-bit input sample and produces a single 16-bit output sample.

To process a new input sample and compute a new output sample, use *filter_fir_s16()*. To add a new input sample to the filter without computing a new output sample, use *filter_fir_s16_add_sample()*.

An N-tap FIR filter contains N 16-bit cofficients (pointed to by coef) and N int16_ts of state data (pointed to by state. The state data is a vector of the N most recent input samples. When processing a new input sample at time step t, x[t] is the new input sample, x[t-1] is the previous input sample, and so on, up to x[t-(N-1)], which is the oldest input considered when computing the new output sample (see note 1 below). The coefficients form a vector b[], where b[k] is the coefficient by which the kth oldest input sample is multiplied. There is an additional parameter shift which scales the output as described below. Both the coefficients and shift are considered to be constants which do not change after initialization (although nothing should break if they are changed to new valid values).

At time step t, the output sample y[t] is computed based on the inner product (i.e. sum of element-wise products) of the coefficients and state data as follows (a more detailed description is below):

acc = x[t-0] * b[0] + x[t-1] * b[1] + x[t-2] * b[2] + ... + x[t-(N-1)] * b[N-1] y[t] = acc >> shift

Unlike the 32-bit FIR filters (see $filter_fir_s16_t$), the products x[t-k] * b[k] are the raw 32-bit products of the 16-bit elements. These element-wise products accumulate into a 32-bit accumulator which saturates the sums at symmetric 32-bit bounds (see Symmetrically Saturating Arithmetic).

After all taps have been accumulated, a rounding arithmetic right-shift of shift bits is applied to the 64-bit sum, and the final result is saturated to the symmetric 16-bit range (the open interval $(-2^{15}, 2^{15})$).

Below is a more detailed description of the operations performed (not including the saturation logic applied by the accumulators).

$$y[t] = sat_{16} \left(round \left(\left(\sum_{k=0}^{N-1} round(x[t-k] \cdot b[k]) \right) \cdot 2^{-shift} \right) \right)$$
where set () exturbes to $(2^{15} - 1)$

where $sat_{32}()$ saturates to $\pm (2^{15}-1)$

and $\mathit{round}()$ rounds to the nearest integer, with ties rounding towards $+\infty$

Operations

Initialize: A *filter_fir_s16_t* filter is initialized with a call to *filter_fir_s16_init()*. The caller supplies information about the filter, including the number of taps and pointers the coefficients and a state buffer. It is typically recommended that the state buffer be cleared to all 0s before initializing.

Add Sample: To add a new input sample without computing a new output sample, use *fil-ter_fir_s16_add_sample()*. Unlike *filter_fir_s32_add_sample()*, this is not a constant-time operation, and does depend on the number of filter taps. Nevertheless, this is faster than computing output samples, and may be useful in some situations, for example, to moer quickly pre-load the filter's state buffer with multiple samples, without incurring the cost of computing an output with each added sample.

Process Sample: To process a new input sample and produce a new output sample, use *filter_fir_s16()*.

Fields

After initialization via $filter_fir_s16_init()$, the contents of the $filter_fir_s16_t$ struct are considered to be opaque, and may change between major versions. In general, user code should not need to access its members.

num_taps is the order of the filter, or the number of taps. It is also the (minimum) size of the buffers to which coef and state point, in elements (where each element is 2 bytes). The time required to process an input sample and produce an output sample is approximately linear in num_taps (see Performance below).

shift is the unsigned arithmetic rounding saturating right-shift applied to internal accumulator to get a final output.

coef is a pointer to a buffer (supplied by the user at initialization) containing the tap coefficients. The coefficients are stored in forward order, with lower indices corresponding to newer samples. coef[0], then, corresponds to b[0], coef[1] to b[1], and so on. None of the functions which operate on *filter_fir_s16_t* structs in this library will modify the contents of the buffer to which coef points. This buffer must be at least num_taps elements long, and must begin at a word-aligned address.

state is a pointer to a buffer (supplied by the user at initialization) containing the state data — a history of the num_taps most recent input samples. state must begin at a word-aligned address.

Coefficient Scaling

Filter Conversion

This library includes a python script which converts existing floating-point FIR filter coefficients into a suitable representation and generates code for easily initializing and executing the filter. See *Note: Digital Filter Conversion* for more.

Todo:

Usage Example

See also:

filter_fir_s16_init, filter_fir_s16_add_sample, filter_fir_s16

struct filter_biquad_s32_t

#include <filter.h> A biquad filter block.

Contains the coeffient and state information for a cascade of up to 8 biquad filter sections.

To process a new input sample, *filter_biquad_s32()* can be used with a pointer to one of these structs.

For longer cascades, an array of *filter_biquad_s32_t* structs can be used with *filter_biquads_s32()*.

Filter Conversion

This library includes a python script which converts existing floating-point cascaed biquad filter coefficients into a suitable representation and generates code for easily initializing and executing the filter. See *Note: Digital Filter Conversion* for more.

4.6 Scalar API

4.6.1 Scalar API Quick Reference

- Scalar Type Conversion
- Fixed-Point Scalar Ops
- IEEE 754 Float Scalar Ops
- Non-standard Float Scalar Ops
- Non-standard Complex Float Scalar Ops

Scalar Type Conversion

Function	Type In	Type Out
f32_unpack()	float	int32_t, <i>exponent_t</i>
f32_unpack_s16()	float	int16_t, <i>exponent_t</i>
f32_to_float_s32()	float	float_s32_t
f64_to_float_s32()	double	float_s32_t
float_s32_to_float_s64()	float_s32_t	float_s64_t
float_s32_to_float()	float_s32_t	float
float_s32_to_double()	float_s32_t	double
s16_to_s32()	<pre>int16_t, exponent_t</pre>	int32_t, <i>exponent_t</i>
s32_to_s16()	int32_t, <i>exponent_t</i>	int16_t, <i>exponent_t</i>
s64_to_s32()	int64_t, <i>exponent_t</i>	int32_t, <i>exponent_t</i>
s32_to_f32()	int32_t, <i>exponent_t</i>	float
radians_to_sbrads()	radian_q24_t	sbrad_t
s32_to_chunk_s32()	int32_t	int32_t[8]
float_s64_to_float_s32()	float_s64_t	float_s32_t

Table 4.10: Scalar Type Conversion

Fixed-Point Scalar Ops

Table 4.11: Fixed-Point Scalar C)ps
----------------------------------	-----

Function	Input Depth	Fractional Bits	Brief
s16_inverse()	16	0	x^{-1}
s32_inverse()	32	0	x^{-1}
sbrad_sin()	32	31	$\sin(x)$
sbrad_tan()	32	31	$\tan(x)$
q24_sin()	32	24	$\sin(x)$
q24_cos()	32	24	$\cos(x)$
q24_tan()	32	24	$\tan(x)$
q30_exp_small()	32	30	$\exp(x)$
q24_logistic()	32	24	$\frac{1}{1+e^{-x}}$
q24_logistic_fast()	32	24	$\frac{1}{1+e^{-x}}$
q30_powers()	32	30	$(0, x, x^2, x^3, \dots)$
u32_ceil_log2()	32	0	$\lceil \log_2(x) \rceil$

IEEE 754 Float Ops

Table 4.12: IEEE 754 Float Ops

Function	Brief
f32_sin()	sin(x)
f32_cos()	cos(x)
f32_log2()	$log_2(x)$
f32_power_series()	Evaluate Power Series
f32_normA()	Normalized Form A

Table 4.13: Non-standard Scalar Float Ops

Non-standard Scalar Float Ops

Function	Brief
float_s32_mul()	x imes y
float_s32_add()	x + y
float_s32_sub()	x - y
float_s32_div()	$\frac{x}{y}$
float_s32_abs()	
float_s32_gt()	x > y
float_s32_gte()	$x \ge y$
float_s32_ema()	$\alpha x + (1 - \alpha)y$
float_s32_sqrt()	\sqrt{x}
float_s32_exp()	exp(x)
s16_mul()	x imes y
s32_sqrt()	\sqrt{x}
s32_mul()	x imes y
s32_odd_powers()	x, x^3, x^5, x^7, \dots

Non-standard Complex Scalar Float Ops

Table 4.14: Non-standard Complex Scalar Float Ops

Function	Brief
float_complex_s16_mul()	x imes y
float_complex_s16_add()	x + y
float_complex_s16_sub()	x - y
float_complex_s32_mul()	x imes y
float_complex_s32_add()	x + y
float_complex_s32_sub()	x - y

4.6.2 16-bit Scalar API

group scalar_s16_api

Functions

int32_t s16_to_s32(exponent_t *a_exp, const int16_t b, const exponent_t b_exp, const unsigned remove_hr)

Convert a 16-bit floating-point scalar to a 32-bit floating-point scalar.

Converts a 16-bit floating-point scalar, represented by the 16-bit mantissa **b** and exponent **b_exp**, into a 32-bit floating-point scalar, represented by the 32-bit returned mantissa and output exponent **a_exp**.

remove_hr, if nonzero, indicates that the output mantissa should have no headroom. Otherwise, the output mantissa will be the same as the input mantissa.

Parameters

- a_exp [out] Output exponent
- •ъ **[in]** 16-bit input mantissa
- b_exp [in] Input exponent
- remove_hr [in] Whether to remove headroom in output

Returns

32-bit output mantissa

int16_t s16_inverse(exponent_t *a_exp, const int16_t b)

Compute the inverse of a 16-bit integer.

b represents the integer *b*. **a** and **a_exp** together represent the result $a \cdot 2^{a_exp}$.

Operation Performed:

 $a \cdot 2^{a_exp} \leftarrow \frac{1}{b}$

Parameters

- a_exp **[out]** Output exponent *a_exp*
- ъ **[in]** Input integer b

Returns

 ${\rm Output}\ {\rm mantissa}\ a$

Compute the product of two 16-bit floating-point scalars.

a and **a_exp** together represent the result $a \cdot 2^{a_exp}$.

b and b_exp together represent the result $b \cdot 2^{b_exp}$.

c and c_exp together represent the result $c \cdot 2^{c_exp}$.

Operation Performed:

```
a \cdot 2^{a\_exp} \leftarrow (b \cdot 2^{b\_exp}) \cdot (c \cdot 2^{c\_exp})
```

Parameters

- a_exp **[out]** Output exponent *a_exp*
- •ъ– **[in]** First input mantissa *b*
- c [in] Second input mantissa c
- **b_exp [in]** First input exponent *b_exp*
- c_exp [in] Second input exponent c_exp

Returns

Output mantissa a

4.6.3 32-bit Scalar API

group scalar_s32_api

Defines

```
S32_SQRT_MAX_DEPTH
```

Maximum bit-depth to calculate with s32_sqrt().

Functions

float s32_to_f32(const int32_t mantissa, const exponent_t exp)

Pack a floating point value into an IEEE 754 single-precision float.

The value returned is the nearest representable approximation to $m \cdot 2^p$ where m is mantissa and p is exp.

Example

```
// Pack -12345678 * 2^{-13} into a float
int32_t mant = -12345678;
exponent_t exp = -13;
float val = s32_to_f32(mant, exp);
printf("%e <-- %ld * 2^(%d)\n", val, mant, exp);</pre>
```

Note: This operation may result in a loss of precision.

Parameters

• mantissa - [in] Mantissa of value to be packed

• exp - [in] Exponent of value to be packed

Returns

float representation of input value

int16_t s32_to_s16(exponent_t *a_exp, const int32_t b, const exponent_t b_exp)

Convert a 32-bit floating-point scalar to a 16-bit floating-point scalar.

Converts a 32-bit floating-point scalar, represented by the 32-bit mantissa b and exponent b_{exp} , into a 16-bit floating-point scalar, represented by the 16-bit returned mantissa and output exponent a_{exp} .

Parameters

- a_exp [out] Output exponent
- ъ [in] 32-bit input mantissa
- b_exp [in] Input exponent

Returns

16-bit output mantissa

int32_t s32_sqrt(exponent_t *a_exp, const int32_t b, const exponent_t b_exp, const unsigned depth)

Compute the square root of a 32-bit floating-point scalar.

b and **b_exp** together represent the input $b \cdot 2^{b_exp}$. Likewise, **a** and **a_exp** together represent the result $a \cdot 2^{a_exp}$.

depth indicates the number of MSb's which will be calculated. Smaller values here will execute more quickly at the cost of reduced precision. The maximum valid value for depth is S32_SQRT_MAX_DEPTH.

Operation Performed:

$$a \cdot 2^{a_exp} \leftarrow \sqrt{(b \cdot 2^{b_exp})}$$

Parameters

- a_exp **[out]** Output exponent a_exp
- ъ **[in]** Input mantissa b
- b_exp [in] Input exponent b_exp
- depth [in] Number of most significant bits to calculate

Returns

Output mantissa a

int32_t s32_inverse(exponent_t *a_exp, const int32_t b)

Compute the inverse of a 32-bit integer.

b represents the integer *b*. **a** and **a_exp** together represent the result $a \cdot 2^{a_exp}$.

Operation Performed:

$$a \cdot 2^{a_exp} \leftarrow \frac{1}{b}$$

If b is the mantissa of a fixed- or floating-point value with an implicit or explicit exponent b_exp, then

Fixed- or Floating-point

$$\frac{1}{b \cdot 2^{b_exp}} = \frac{1}{b} \cdot 2^{-b_exp}$$
$$= a \cdot 2^{a_exp} \cdot 2^{-b_exp}$$
$$= a \cdot 2^{a_exp-b_exp}$$

and so b_{exp} should be subtracted from the output exponent a_{exp} .

Parameters

• a_exp - [out] Output exponent a_exp

• ъ – **[in]** Input integer b

Returns

Output mantissa a

int32_t s32_mul(exponent_t *a_exp, const int32_t b, const int32_t c, const exponent_t b_exp, const exponent_t c_exp)

Compute the product of two 32-bit floating-point scalars.

a and a_exp together represent the result $a \cdot 2^{a_exp}$.

b and b_exp together represent the result $b \cdot 2^{b_exp}$.

c and c_exp together represent the result $c \cdot 2^{c_exp}$.

Operation Performed:

 $a \cdot 2^{a_exp} \leftarrow (b \cdot 2^{b_exp}) \cdot (c \cdot 2^{c_exp})$

Parameters

- a_exp **[out]** Output exponent a_exp
- ъ **[in]** First input mantissa b
- c [in] Second input mantissa c
- **b_exp [in]** First input exponent *b_exp*
- c_exp [in] Second input exponent c_exp

Returns

Output mantissa a

sbrad_t radians_to_sbrads(const radian_q24_t theta)

Convert angle from radians to a modified binary representation.

Some trig functions, such as *sbrad_sin()*, rather than taking an angle specified in radians (e.g. *ra-dian_q24_t*), require their argument to be a modified representation of the angle, as an *sbrad_t*. The modified binary representation takes into account various properies of the $sin(\theta)$ function to simplify certain operations.

For any angle θ there is a unique angle α where $-1 \leq \alpha \leq 1$ and $sin(\frac{\pi}{2}\alpha) = sin(\theta)$. This function essentially just maps the input angle θ onto the corresponding angle α in that region and returns the result in a Q1.31 format.



In this library, the unit of the resulting angle α is referred to as an 'sbrad'. 'brad' because α is a kind of binary angular measurement, and 's' because the symmetries of $sin(\theta)$ are what's being accounted for.

Parameters

• theta – [in] Input angle θ , in radians (Q8.24)

Returns

Output angle α , in sbrads

q2_30 sbrad_sin(const sbrad_t theta)

Compute the sine of the specified angle.

This function computes $sin(\frac{\pi}{2}\theta)$, returning the result in Q2.30 format.

The input angle θ must be expressed in sbrads (*sbrad_t*), and must represent a value between ± 0.5 (inclusive) (as a Q1.31).

Operation Performed:

 $\sin(\frac{\pi}{2}\theta)$

Parameters

• theta – **[in]** Input angle θ , in sbrads (see *radians_to_sbrads*)

Returns

Sine of the specified angle in Q2.30 format.

q2_30 sbrad_tan(const sbrad_t theta)

Compute the tangent of the specified angle.

This function computes $tan(\frac{\pi}{2}\theta)$, returning the result in Q2.30 format.

The input angle θ must be expressed in sbrads (*sbrad_t*), and must represent a value between ± 0.25 (inclusive) (as a Q1.31).

Operation Performed:

$$\tan(\frac{\pi}{2}\theta)$$

Parameters

• theta - [in] Input angle θ, in sbrads (see radians_to_sbrads)

Returns

Tangent of the specified angle in Q2.30 format.

q2_30 q24_sin(const radian_q24_t theta)

Compute the sine of the specified angle.

This function computes $sin(\theta)$, returning the result in Q2.30 format.

Operation Performed:

 $\sin(\theta)$

Parameters

• theta – **[in]** Input angle θ , in radians (Q8.24)

Returns

 $sin(\theta)$ as a Q2.30

q2_30 q24_cos(const radian_q24_t theta)

Compute the cosine of the specified angle.

This function computes $cos(\theta)$, returning the result in Q2.30 format.

Operation Performed:

 $cos(\theta)$

Parameters

• theta – **[in]** Input angle θ , in radians (Q8.24)

Returns

 $cos(\theta)$ as a Q2.30

float_s32_t q24_tan(const radian_q24_t theta)

Compute the tangent of the specified angle.

This function computes $tan(\theta)$. The result is returned as a *float_s32_t* containing a mantissa and exponent.

The value of $tan(\theta)$ is considered undefined where $theta = \frac{\pi}{2} + k\pi$ for any integer k. An exception will be raised if θ meets this condition.

Operation Performed:

 $tan(\theta)$

Parameters

• theta – [in] Input angle θ, in radians (Q8.24)

Throws ET_ARITHMETIC

Raised if $tan(\theta)$ is undefined.

Returns

 $tan(\theta)$ as a float_s32_t

 $q2_{30} q30 exp_small(const q2_{30} x)$

Compute e^x for Q2.30 value near 0.

This function computes e^x where x is a fixed-point value with 30 fractional bits.

This function implements e^x using a truncated power series, and is only intended to be used for inputs in the range $-0.5 \le x \le 0.5$.

The output is also in the Q2.30 format.

For the range $-0.5 \le x \le 0.5$, the maximum observed error (compared to exp(double) from math.h) was 2 (which corresponds to 2^{-29}).

For the range $-1.0 \le x \le 1.0$, the corresponding maximum observed error was 324, or approximately 2^{-21} .

To compute e^x for x outside of [-0.5, 0.5], use $float_s32_exp()$.

Operation Performed:

 $y \leftarrow e^x$

Parameters

```
• x – [in] Input value x
```

Returns y

$q8_24$ q24_logistic(const $q8_24$ x)

Evaluate the logistic function at the specified point.

This function computes the value of the logistic function $y = \frac{1}{1+e^{-x}}$. This is a sigmoidal curve bounded below by y = 0 and above by y = 1.

The input x and output y are both Q8.24 fixed-point values.

If speed is greatly preferred to precision, $q24_logistic_fast()$ can be used instead.

Operation Performed:

$$y \leftarrow \frac{1}{1+e^{-x}}$$

Parameters

• x - [in] Input value x

Returns

y

$q8_24 q24_logistic_fast(const q8_24 x)$

Evaluate the logistic function at the specified point.

This function computes the value of the logistic function $y = \frac{1}{1+e^{-x}}$. This is a sigmoidal curve bounded below by y = 0 and above by y = 1.

The input x and output y are both Q8.24 fixed-point values.

This implementation trades off precision for speed, approximating results in a piece-wise linear manner. If a precise result is desired, $q24_logistic()$ should be used instead.

Operation Performed:

$$y \leftarrow \frac{1}{1 + e^{-x}}$$

Parameters

• x - [in] Input value x

Returns

y

void s32_to_chunk_s32(int32_t a[VPU_INT32_EPV], int32_t b)

Broadcast an integer to a vector chunk.

This function broadcasts the input b to the 8 elements of \bar{a} .

Operation Performed:

 $a_k \leftarrow b$

Parameters

• a – **[out]** Output chunk \bar{a}

• ъ – **[in]** Input value b

Throws ET_LOAD_STORE

Raised if a is not double word-aligned (See Note: Vector Alignment)

void q30_powers($q2_{30}$ a[], const $q2_{30}$ b, const unsigned N)

Get the first N powers of b.

This function computes the first N powers (starting with 0) of the Q2.30 input b. The results are output as \bar{a} , also in Q2.30 format.

Operation Performed:

$$\begin{aligned} a_0 &\leftarrow 2^{30} = \texttt{Q30(1.0)} \\ a_k &\leftarrow round\left(\frac{a_{k-1} \cdot b}{2^{30}}\right) \\ \text{for } k \in 0..N-1 \end{aligned}$$

Parameters

- + a **[out]** Output \bar{a}
- ъ **[in]** Input *b*
- \mathbb{N} **[in]** Number of elements of \bar{a} to compute

void s32_odd_powers(int32_t a]], const int32_t b, const unsigned count, const right_shift_t shr)

Fill vector with odd powers of b.

This function populates the elements of output vector \bar{a} with the odd powers of input b. The first count odd powers of b are output. The highest power output will be $2 \cdot \text{count} - 1$.

The 64-bit product of each multiplication is right-shifted by shr bits and truncated to the 32 least significant bits. If *b* is a fixed-point value with shr fractional bits, then each a_k will have the same Q-format as input *b*. shr must be non-negative.

This function neither rounds nor saturates results. It is up to the user to ensure overflows are avoided.

Typical use-case is computing a power series of a function with odd symmetry.

Operation Performed:

$$\begin{split} b_{sqr} &= \frac{b^2}{2^{\mathtt{shr}}} \\ a_0 \leftarrow b \\ a_k \leftarrow \frac{a_{k-1}, b_{sqr}}{\mathtt{shr}} \\ & \text{for } k \in 1, 2, 3, ..., \mathtt{count} - 1 \end{split}$$

Parameters

- a **[out]** Output vector \bar{a}
- ъ **[in]** Input *b*
- count [in] Number of elements to output.
- shr [in] Number of bits to right-shift 64-bit products.

4.6.4 Scalar IEEE 754 Float API

group scalar_f32_api

Functions

```
void f32_unpack(int32_t *mantissa, exponent_t *exp, const float input)
Unpack an IEEE 754 single-precision float into a 32-bit mantissa and exponent.
```

Example

```
// Unpack 1.52345246 * 10^(-5)
float val = 1.52345246e-5;
int32_t mant;
exponent_t exp;
f32_unpack(&mant, &exp, val);
```

printf("%ld * 2^(%d) <-- %e\n", mant, exp, val);

Parameters

- mantissa [out] Unpacked output mantissa
- exp [out] Unpacked output exponent
- input [in] Float value to be unpacked



void f32_unpack_s16(int16_t *mantissa, exponent_t *exp, const float input)
Unpack an IEEE 754 single-precision float into a 16-bit mantissa and exponent.

Example

```
// Unpack 1.52345246 * 10^(-5)
float val = 1.52345246e-5;
int16_t mant;
exponent_t exp;
f32_unpack_s16(&mant, &exp, val);
printf("%ld * 2^(%d) <-- %e\n", mant, exp, val);</pre>
```

Note: This operation may result in a loss of precision.

Parameters

- mantissa [out] Unpacked output mantissa
- exp [out] Unpacked output exponent
- input [in] Float value to be unpacked

float_s32_t f32_to_float_s32(const float x)

Convert an IEEE754 float to a float_s32_t.

Parameters

• x - [in] Input value

Throws ET_ARITHMETIC

Raised if ${\bf x}$ is infinite or NaN

Returns

 $float_s32_t$ representation of x

float_s32_t f64_to_float_s32(const double x)

Convert an IEEE754 double to a *float_s32_t*.

Note: This operation may result in precision loss.

Parameters

• x - [in] Input value

Throws ET_ARITHMETIC

Raised if x is infinite or NaN

Returns

 $float_s32_t$ representation of x

float f32_sin(const float theta)

Get the sine of a specified angle.

Computes $sin(\theta)$ using the power series expansion of sin() truncated to 8 terms.

This implementation is meant to make optimal use of the XS3 floating-point unit.

Parameters

• theta – **[in]** Angle θ to compute the sine of (in radians)

Throws ET_ARITHMETIC

Raised if θ is infinite or NaN

Returns

Sine of the angle θ

float f32_cos(const float theta)

Get the cosine of a specified angle.

Computes $cos(\theta) = sin(\theta + \frac{\pi}{2})$ using the power series expansion of sin() truncated to 8 terms.

This implementation is meant to make optimal use of the XS3 floating-point unit.

Parameters

• theta – **[in]** Angle θ to compute the cosine of (in radians)

Throws ET_ARITHMETIC

Raised if $\boldsymbol{\theta}$ is infinite or NaN

Returns

Cosine of the angle θ

float f32_log2(const float x)

Get the base-2 logarithm of the specified value.

This function computes $log_2(x)$ using the power series expansion of $log_2()$ truncated to 11 terms.

Parameters

• $\mathbf{x} - [in]$ Input value x to get the logarithm of.

Throws ET_ARITHMETIC

Raised if x is infinite or NaN

Returns

 $log_2(x)$

float f32_power_series(const float x, const float b[], const unsigned N)

Compute power series summation using specified coefficients.

This function is used to compute the sum of terms in a power series, truncated to N terms, starting with the x^0 term.

b is an *N*-element vector of coefficients \overline{b} which are multiplied by the corresponding powers of *x*.

N is the length of \overline{b} and number of terms to sum together.

Operation Performed:

$$a \leftarrow \sum_{k=0}^{N-1} \left(x^k, b_k \right)$$

Parameters

- x [in] Input value x.
- $\mathbf{b} [in]$ Vector of coefficients \bar{b} .
- N **[in]** Number of power series terms to sum.

Throws ET_ARITHMETIC

Raised if x or any element of \overline{b} is infinite or NaN.

Returns

a, the sum of the first N power series terms.

float f32_normA(exponent_t *p, const float x)

Get a representation of the input x in normalized form A.

This function is used internally to transform a float value into a representation required for certain purposes.

In particular, this function behaves much like frexpf(), where it is guaranteed that the returned value a is either 0 or that $0.5 \le |a| < 1.0$, and the output exponent p is such that $x = a \cdot 2^p$.

In anticipation that future work may require alternative "normalized" representations, this form is being defined here as form A.

Parameters

p – [in] Output exponent p

• x - [in] Input value x

Throws ET_ARITHMETIC

Raised if x or any element of \overline{b} is infinite or NaN.

Returns

a in normalized form A.

4.6.5 32-bit Scalar Float API

group float_s32_api

Functions

float_s64_t float_s32_to_float_s64(const float_s32_t x)
Convert a float_s32_t to a float_s64_t.

Parameters

• x - [in] Input value

Returns

 $float_s64_t$ representation of x

float float_s32_to_float(const float_s32_t x)
 Convert a float_s32_t to an IEEE754 float.

Parameters

• x - [in] Input value

Returns

 $\verb"float" representation" of x$

double float_s32_to_double(const float_s32_t x)

Convert a *float_s32_t* to an IEEE754 double.

Parameters

• x - [in] Input value

Returns

 $\verb"double" representation of x$

float_s32_t float_s32_mul(const float_s32_t x, const float_s32_t y)

Multiply two *float_s32_t* together.

The inputs x and y are multiplied together for a result a, which is returned.

Operation Performed:

 $a \leftarrow x \cdot y$

Parameters

- $\mathbf{x} [in]$ Input operand x
- y [in] Input operand y

Returns

The product of x and y

float_s32_t float_s32_add(const float_s32_t x, const float_s32_t y)

Add two *float_s32_t* together.

The inputs x and y are added together for a result a, which is returned.

Operation Performed:

 $a \leftarrow x + y$

Parameters

- $\mathbf{x} [in]$ Input operand x
- y [in] Input operand y

Returns

The sum of x and y

float_s32_t float_s32_sub(const float_s32_t x, const float_s32_t y)
Subtract one float_s32_t from another.

The input y is subtracted from the input x for a result a, which is returned.

Operation Performed:

 $a \leftarrow x - y$

Parameters

• $\mathbf{x} - [in]$ Input operand x

• y – [in] Input operand y

Returns

The difference of x and y

float_s32_t float_s32_div(const float_s32_t x, const float_s32_t y)

Divide one *float_s32_t* from another.

The input x is divided by the input y for a result a, which is returned.

Operation Performed:

$$a \leftarrow \frac{x}{y}$$

Parameters

• x - [in] Input operand x

• y - [in] Input operand y

Throws ET_ARITHMETIC if Y is 0

Returns

The result of x/y

float_s32_t float_s32_abs(const float_s32_t x)

Get the absolute value of a *float_s32_t*.

a, the absolute value of x is returned.

Operation Performed:

 $a \leftarrow |x|$

Parameters

• $\mathbf{x} - [in]$ Input operand x

Returns

The absolute value of \boldsymbol{x}

unsigned float_s32_gt(const float_s32_t x, const float_s32_t y)

Determine whether one *float_s32_t* is greater than another.

The inputs x and y are compared. The result a is true iff x is greater than y and false otherwise. a is returned.

Operation Performed:

$$a \leftarrow \begin{cases} 1 & x > y \\ 0 & otherwise \end{cases}$$

Parameters

• $\mathbf{x} - [in]$ Input operand x

• y - [in] Input operand y

Returns

1 iff x > y; 0 otherwise

unsigned float_s32_gte(const float_s32_t x, const float_s32_t y)

Determine whether one *float_s32_t* is greater or equal to another.

The inputs x and y are compared. The result a is true iff x is greater than or equal to y and false otherwise. a is returned.

Operation Performed:

$$a \leftarrow \begin{cases} 1 & x \ge y \\ 0 & otherwise \end{cases}$$

Parameters

• $\mathbf{x} - [in]$ Input operand x

• y - [in] Input operand y

Returns

1 iff $x \ge y$; 0 otherwise

float_s32_t float_s32_ema(const float_s32_t x, const float_s32_t y, const uq2_30 coef)

Update an exponential moving average.

This function updates an exponential moving average by applying a single new sample. x is taken as the previous EMA state, with y as the new sample. The EMA coefficient α is applied to the term including x.

coef is a fixed-point value in a UQ2.30 format (i.e. has an implied exponent of -30), and should be in the range $0 \le \alpha \le 1$.

Operation Performed:

 $a \leftarrow \alpha \cdot x + (1-\alpha) \cdot y$

Parameters

- * x [in] Input operand x
- + y [in] Input operand y
- coef [in] EMA coefficient α encoded in UQ2.30 format

Returns

The new EMA state

float_s32_t float_s32_sqrt(const float_s32_t x)

Get the square root of a *float_s32_t*.

This function computes the square root of x. The result, a is returned.

The precision with which *a* is computed is configurable via the *XMATH_BFP_SQRT_DEPTH_S32* configuration parameter. It indicates the number of most significant bits to be calculated.

Operation Performed:

 $a \leftarrow \sqrt{x}$

See also:

XMATH_BFP_SQRT_DEPTH_S32

Warning: x must be non-negative to get a correct result.

Parameters

• $\mathbf{x} - [in]$ Input operand x

Returns

The square root of x

float_s32_t float_s32_exp(const float_s32_t x)

Compute e^x .

This function computes e^x for real input x.

If x is known to be in the interval [-0.5, 0.5], $q30_exp_small()$ (which is used internally by this function) may be used instead for a speed boost.

Operation Performed:

 $y \leftarrow e^x$

Parameters

• x – **[in]** Input x

Returns

y

float_s32_t float_s64_to_float_s32(const float_s64_t x)
Convert a float_s64_t to a float_s32_t.

Note: This operation may result in precision loss.

Parameters

• x - [in] Input value

Returns

 $float_s32_t$ representation of x

4.6.6 16-bit Complex Scalar Floating-Point API

group float_complex_s16_api

Functions

float_complex_s16_t float_complex_s16_mul(const float_complex_s16_t x, const float_complex_s16_t y)
Multiply two float_complex_s16_t together.

The inputs x and y are multiplied together (using complex multiplication) for a result a, which is returned.

Operation Performed:

 $a \leftarrow x \cdot y$

Parameters

• $\mathbf{x} - [in]$ Input operand x

• y - [in] Input operand y

Returns

 $\boldsymbol{a},$ the complex product of \boldsymbol{x} and \boldsymbol{y}

float_complex_s16_t float_complex_s16_add(const float_complex_s16_t x, const float_complex_s16_t y)
Add two float_complex_s16_t together.

The inputs x and y are added together for a result a, which is returned.

Operation Performed:

 $a \leftarrow x + y$

Parameters

- $\mathbf{x} [in]$ Input operand x
- y [in] Input operand y

Returns

a, the sum of x and y

float_complex_s16_t float_complex_s16_sub(const float_complex_s16_t x, const float_complex_s16_t y)
Subtract one float_complex_s16_t from another.

The input y is subtracted from the input x for a result a, which is returned.

Operation Performed:

 $a \leftarrow x - y$

Parameters

- $\mathbf{x} [in]$ Input operand x
- y [in] Input operand y

Returns

a, the difference of x and y

4.6.7 32-bit Complex Scalar Floating-Point API

group float_complex_s32_api

Functions

float_complex_s32_t float_complex_s32_mul(const float_complex_s32_t x, const float_complex_s32_t y)
Multiply two float_complex_s32_t together.

The inputs x and y are multiplied together (using complex multiplication) for a result a, which is returned.

Operation Performed:

 $a \leftarrow x \cdot y$

Parameters

- $\mathbf{x} [in]$ Input operand x
- y [in] Input operand y

Returns

 $\boldsymbol{a},$ the complex product of \boldsymbol{x} and \boldsymbol{y}

float_complex_s32_t float_complex_s32_add(const float_complex_s32_t x, const float_complex_s32_t y)
Add two float_complex_s32_t together.

The inputs x and y are added together for a result a, which is returned.

Operation Performed:

 $a \leftarrow x + y$



Parameters

- $\mathbf{x} [in]$ Input operand x
- y [in] Input operand y

Returns

 \boldsymbol{a} , the sum of \boldsymbol{x} and \boldsymbol{y}

float_complex_s32_t float_complex_s32_sub(const float_complex_s32_t x, const float_complex_s32_t y)
Subtract one float_complex_s32_t from another.

The input y is subtracted from the input x for a result a, which is returned.

Operation Performed:

 $a \leftarrow x - y$

Parameters

- $\mathbf{x} [in]$ Input operand x
- y [in] Input operand y

Returns

a, the difference of x and y

4.6.8 Miscellaneous Scalar API

group scalar_misc_api

Functions

static inline unsigned u32_cei1_log2(unsigned N)

Get the size of a 32-bit unsigned number.

This function reports the size of the number as a, the number of bits required to store unsigned integer N. This is equivalent to $ceil (log_2(N))$.

 ${\tt N}$ is the input N.

Operation Performed:

$$a \leftarrow \begin{cases} 0 & N = 0\\ \lceil log_2(N) \rceil & otherwise \end{cases}$$

Parameters

• \mathbb{N} – [in] Number to get the size of

Returns

Number of bits a required to store N

int32_t s64_to_s32(exponent_t *a_exp, const int64_t b, const exponent_t b_exp)

Convert a 64-bit floating-point scalar to a 32-bit floating-point scalar.

Converts a 64-bit floating-point scalar, represented by the 64-bit mantissa **b** and exponent **b_exp**, into a 32-bit floating-point scalar, represented by the 32-bit returned mantissa and output exponent **a_exp**.

Parameters

- a_exp [out] Output exponent
- •ъ–[in] 64-bit input mantissa
- b_exp [in] Input exponent

Returns

32-bit output mantissa

4.7 Vector API

4.7.1 Vector API Quick Reference

The tables below list the functions of the vector API. The "EW" column indicates whether the operation acts element-wise.

The "Signature" column is intended as a hint which quickly conveys the kind of the conceptual inputs to and outputs from the operation. The signatures are only intended to convey how many (conceptual) inputs and outputs there are, and their dimensionality.

The functions themselves will typically take more arguments than these signatures indicate. For example, most functions take vector lengths as input, and many take shift values which are used to control growth of element bit-depth. Check the function's full documentation to get more detailed information.

The following symbols are used in the signatures:

Symbol	Description
S	A scalar input or output value.
V	A vector-valued input or output.
M	A matrix-valued input or output.
Ø	Placeholder indicating no input or output.

For example, the operation signature $(\mathbb{V} \times \mathbb{V} \times \mathbb{S}) \to \mathbb{V}$ indicates the operation takes two vector inputs and a scalar input, and the output is a vector.

- 32-Bit Vector Ops
- 16-Bit Vector Ops
- 8-Bit Vector Ops
- Complex 32-Bit Vector Ops
- Complex 16-Bit Vector Ops
- Fixed-Point Vector Ops
- Floating-Point Vector Ops
- Other Vector Ops

• Vector Type Conversions

32-bit Vector Ops Function	EW	Signature
vect_s32_copy()		$\mathbb{V} \to \mathbb{V}$
vect_s32_abs()	X	$\mathbb{V} \to \mathbb{V}$
<pre>vect_s32_abs_sum()</pre>		$\mathbb{V} \to \mathbb{S}$
vect_s32_add()	Х	$(\mathbb{V} \times \mathbb{V}) \to \mathbb{V}$
vect_s32_add_scalar()	Х	$(\mathbb{V} \times \mathbb{S}) \to \mathbb{V}$
vect_s32_argmax()		$\mathbb{V} \to \mathbb{S}$
vect_s32_argmin()		$\mathbb{V} \to \mathbb{S}$
vect_s32_clip()	Х	$(\mathbb{V}\times\mathbb{S}\times\mathbb{S})\to\mathbb{V}$
vect_s32_dot()		$(\mathbb{V}\times\mathbb{V})\to\mathbb{S}$
vect_s32_energy()		$\mathbb{V} \to \mathbb{S}$
vect_s32_headroom()		$\mathbb{V} \to \mathbb{S}$
vect_s32_inverse()	Х	$\mathbb{V} \to \mathbb{V}$
vect_s32_max()		$\mathbb{V} \to \mathbb{S}$
<pre>vect_s32_max_elementwise()</pre>	Х	$(\mathbb{V}\times\mathbb{V})\to\mathbb{V}$
vect_s32_min()		$\mathbb{V} \to \mathbb{S}$
vect_s32_min_elementwise()	Х	$(\mathbb{V}\times\mathbb{V})\to\mathbb{V}$
vect_s32_mul()	Х	$(\mathbb{V}\times\mathbb{V})\to\mathbb{V}$
vect_s32_macc()	Х	$(\mathbb{V}\times\mathbb{V}\times\mathbb{V})\to\mathbb{V}$
vect_s32_nmacc()	Х	$(\mathbb{V}\times\mathbb{V}\times\mathbb{V})\to\mathbb{V}$
vect_s32_rect()	Х	$\mathbb{V} \to \mathbb{V}$
vect_s32_scale()	Х	$(\mathbb{V}\times\mathbb{S})\to\mathbb{V}$
vect_s32_set()	Х	$\mathbb{S} \to \mathbb{V}$
vect_s32_shl()	Х	$(\mathbb{V}\times\mathbb{S})\to\mathbb{V}$
vect_s32_shr()	Х	$(\mathbb{V}\times\mathbb{S})\to\mathbb{V}$
vect_s32_sqrt()	Х	$\mathbb{V} \to \mathbb{V}$
vect_s32_sub()	Х	$(\mathbb{V}\times\mathbb{V})\to\mathbb{V}$
vect_s32_sum()		$\mathbb{V} \to \mathbb{S}$
vect_s32_zip()		$(\mathbb{V}\times\mathbb{V})\to\mathbb{V}$
vect_s32_unzip()		$\mathbb{V} \to (\mathbb{V} \times \mathbb{V})$
vect_s32_convolve_valid()		$(\mathbb{V} \times \mathbb{V}) \to \mathbb{V}$
vect_s32_convolve_same()		$(\mathbb{V}\times\mathbb{V})\to\mathbb{V}$
vect_s32_log_base()	X	$(\mathbb{V}\times\mathbb{S})\to\mathbb{V}$
vect_s32_log()	X	$\mathbb{V} \to \mathbb{V}$
vect_s32_log2()	X	$\mathbb{V} \to \mathbb{V}$
vect_s32_log10()	X	$\mathbb{V} \to \mathbb{V}$
chunk_s32_dot()		$(\mathbb{V}\times\mathbb{V})\to\mathbb{S}$
chunk_s32_log()	Х	$\mathbb{V} \to \mathbb{V}$

16-bit Vector Ops			
Function	EW	Signature	
vect_s16_abs()	Х	$\mathbb{V} \to \mathbb{V}$	
<pre>vect_s16_abs_sum()</pre>		$\mathbb{V} \to \mathbb{S}$	
vect_s16_add()	X	$(\mathbb{V}\times\mathbb{V})\to\mathbb{V}$	
vect_s16_add_scalar()	X	$(\mathbb{V}\times\mathbb{S})\to\mathbb{V}$	
vect_s16_argmax()		$\mathbb{V} \to \mathbb{S}$	
vect_s16_argmin()		$\mathbb{V} \to \mathbb{S}$	
vect_s16_clip()	X	$(\mathbb{V}\times\mathbb{S}\times\mathbb{S})\to\mathbb{V}$	
vect_s16_dot()		$(\mathbb{V}\times\mathbb{V})\to\mathbb{S}$	
vect_s16_energy()		$\mathbb{V} \to \mathbb{S}$	
vect_s16_headroom()		$\mathbb{V} \to \mathbb{S}$	
vect_s16_inverse()	Х	$\mathbb{V} \to \mathbb{V}$	
vect_s16_max()		$\mathbb{V} \to \mathbb{S}$	
<pre>vect_s16_max_elementwise()</pre>	Х	$(\mathbb{V} \times \mathbb{V}) \to \mathbb{V}$	
vect_s16_min()		$\mathbb{V} \to \mathbb{S}$	
<pre>vect_s16_min_elementwise()</pre>	X	$(\mathbb{V} \times \mathbb{V}) \to \mathbb{V}$	
vect_s16_mul()	Х	$(\mathbb{V} \times \mathbb{V}) \to \mathbb{V}$	
vect_s16_macc()	Х	$(\mathbb{V}\times\mathbb{V}\times\mathbb{V})\to\mathbb{V}$	
vect_s16_nmacc()	Х	$(\mathbb{V}\times\mathbb{V}\times\mathbb{V})\to\mathbb{V}$	
vect_s16_rect()	Х	$\mathbb{V} \to \mathbb{V}$	
vect_s16_scale()	Х	$(\mathbb{V} \times \mathbb{S}) \to \mathbb{V}$	
vect_s16_set()	Х	$\mathbb{S} \to \mathbb{V}$	
vect_s16_shl()	Х	$(\mathbb{V}\times\mathbb{S})\to\mathbb{V}$	
vect_s16_shr()	Х	$(\mathbb{V}\times\mathbb{S})\to\mathbb{V}$	
vect_s16_sqrt()	Х	$\mathbb{V} \to \mathbb{V}$	
vect_s16_sub()	Х	$(\mathbb{V}\times\mathbb{V})\to\mathbb{V}$	
vect_s16_sum()		$\mathbb{V} \to \mathbb{S}$	
vect_s16_extract_high_byte() X	$\mathbb{V} \to \mathbb{V}$	
<pre>vect_s16_extract_low_byte()</pre>	X	$\mathbb{V} \to \mathbb{V}$	

8-bit Vector Ops					
Function	EW	Signature	Brief		
<pre>vect_s8_is_negative()</pre>	Х	$\mathbb{V} \to \mathbb{V}$	Identify	negative	ele-
			ments		

32-bit Complex Vector Ops			
Function	EW	Signature	
<pre>vect_complex_s32_add()</pre>	Х	$(\mathbb{V} \times \mathbb{V}) o \mathbb{V}$	
<pre>vect_complex_s32_add_scalar()</pre>	Х	$(\mathbb{V} \times \mathbb{S}) \to \mathbb{V}$	
<pre>vect_complex_s32_conj_macc()</pre>	Х	$(\mathbb{V}\times\mathbb{V}\times\mathbb{V})\to\mathbb{V}$	
<pre>vect_complex_s32_conj_mul()</pre>	Х	$(\mathbb{V} \times \mathbb{V}) \to \mathbb{V}$	
<pre>vect_complex_s32_conj_nmacc()</pre>	Х	$(\mathbb{V}\times\mathbb{V}\times\mathbb{V})\to\mathbb{V}$	
<pre>vect_complex_s32_conjugate()</pre>	Х	$\mathbb{V} \to \mathbb{V}$	
<pre>vect_complex_s32_headroom()</pre>		$\mathbb{V}\to\mathbb{S}$	
<pre>vect_complex_s32_macc()</pre>	Х	$(\mathbb{V}\times\mathbb{V}\times\mathbb{V})\to\mathbb{V}$	
<pre>vect_complex_s32_mag()</pre>	Х	$\mathbb{V} \to \mathbb{V}$	
<pre>vect_complex_s32_mul()</pre>	Х	$(\mathbb{V}\times\mathbb{V})\to\mathbb{V}$	
<pre>vect_complex_s32_nmacc()</pre>	Х	$(\mathbb{V}\times\mathbb{V}\times\mathbb{V})\to\mathbb{V}$	
<pre>vect_complex_s32_real_mul()</pre>	Х	$(\mathbb{V}\times\mathbb{V})\to\mathbb{V}$	
<pre>vect_complex_s32_real_scale()</pre>	Х	$(\mathbb{V}\times\mathbb{S})\to\mathbb{V}$	
<pre>vect_complex_s32_scale()</pre>	Х	$(\mathbb{V}\times\mathbb{S})\to\mathbb{V}$	
<pre>vect_complex_s32_set()</pre>	Х	$\mathbb{S} \to \mathbb{V}$	
<pre>vect_complex_s32_shl()</pre>	Х	$(\mathbb{V}\times\mathbb{S})\to\mathbb{V}$	
<pre>vect_complex_s32_shr()</pre>	Х	$(\mathbb{V}\times\mathbb{S})\to\mathbb{V}$	
<pre>vect_complex_s32_squared_mag()</pre>	Х	$\mathbb{V} \to \mathbb{V}$	
<pre>vect_complex_s32_sub()</pre>	Х	$(\mathbb{V} \times \mathbb{V}) \to \mathbb{V}$	
vect_complex_s32_sum()		$\mathbb{V}\to\mathbb{S}$	
vect_complex_s32_tail_reverse	()	$\mathbb{V} \to \mathbb{V}$	

16-bit Complex Vector Ops			
Function	EW	Signature	
<pre>vect_complex_s16_add()</pre>	Х	$(\mathbb{V}\times\mathbb{V})\to\mathbb{V}$	
<pre>vect_complex_s16_add_scalar()</pre>	Х	$(\mathbb{V}\times\mathbb{S})\to\mathbb{V}$	
<pre>vect_complex_s16_conj_mul()</pre>	Х	$(\mathbb{V}\times\mathbb{V})\to\mathbb{V}$	
<pre>vect_complex_s16_conj_macc()</pre>	Х	$(\mathbb{V}\times\mathbb{V}\times\mathbb{V})\to\mathbb{V}$	
<pre>vect_complex_s16_conj_nmacc()</pre>	Х	$(\mathbb{V}\times\mathbb{V}\times\mathbb{V})\to\mathbb{V}$	
<pre>vect_complex_s16_headroom()</pre>		$\mathbb{V} \to \mathbb{S}$	
vect_complex_s16_macc()	Х	$(\mathbb{V}\times\mathbb{V}\times\mathbb{V})\to\mathbb{V}$	
<pre>vect_complex_s16_mag()</pre>	Х	$\mathbb{V} \to \mathbb{V}$	
<pre>vect_complex_s16_mul()</pre>	Х	$(\mathbb{V}\times\mathbb{V})\to\mathbb{V}$	
<pre>vect_complex_s16_nmacc()</pre>	Х	$(\mathbb{V}\times\mathbb{V}\times\mathbb{V})\to\mathbb{V}$	
<pre>vect_complex_s16_real_mul()</pre>	Х	$(\mathbb{V}\times\mathbb{V})\to\mathbb{V}$	
<pre>vect_complex_s16_real_scale()</pre>	Х	$(\mathbb{V}\times\mathbb{S})\to\mathbb{V}$	
<pre>vect_complex_s16_scale()</pre>	Х	$(\mathbb{V}\times\mathbb{S})\to\mathbb{V}$	
<pre>vect_complex_s16_set()</pre>	Х	$\mathbb{S} \to \mathbb{V}$	
<pre>vect_complex_s16_shl()</pre>	Х	$(\mathbb{V} \times \mathbb{S}) \to \mathbb{V}$	
<pre>vect_complex_s16_shr()</pre>	Х	$(\mathbb{V}\times\mathbb{S})\to\mathbb{V}$	
<pre>vect_complex_s16_squared_mag()</pre>	Х	$\mathbb{V} \to \mathbb{V}$	
<pre>vect_complex_s16_sub()</pre>	Х	$(\mathbb{V}\times\mathbb{V})\to\mathbb{V}$	
vect_complex_s16_sum()		$\mathbb{V} \to \mathbb{S}$	

Fixed-Point Vector Ops				
Function	EW	Signature		
vect_q30_power_series()	Х	$(\mathbb{V}\times\mathbb{V})\to\mathbb{V}$		
<pre>vect_q30_exp_small()</pre>	X	$\mathbb{V} \to \mathbb{V}$		
chunk_q30_power_series()	X	$(\mathbb{V} \times \mathbb{V}) \to \mathbb{V}$		
chunk_q30_exp_small()	X	$\mathbb{V} \to \mathbb{V}$		

Floating-Point Vector Ops				
Function	EW	Signature		
<pre>vect_f32_max_exponent()</pre>		$\mathbb{V} \to \mathbb{S}$		
vect_f32_dot()		$(\mathbb{V}\times\mathbb{V})\to\mathbb{S}$		
vect_f32_add()	Х	$\mathbb{V}\times\mathbb{V}\to\mathbb{V}$		
<pre>vect_float_s32_log_base()</pre>	Х	$(\mathbb{V}\times\mathbb{S})\to\mathbb{V}$		
vect_float_s32_log()	Х	$\mathbb{V} \to \mathbb{V}$		
vect_float_s32_log2()	Х	$\mathbb{V} \to \mathbb{V}$		
vect_float_s32_log10()	Х	$\mathbb{V} \to \mathbb{V}$		
chunk_float_s32_log()	Х	$\mathbb{V} \to \mathbb{V}$		
vect_complex_f32_add()	Х	$\mathbb{V}\times\mathbb{V}\to\mathbb{V}$		
vect_complex_f32_mul()	Х	$\mathbb{V}\times\mathbb{V}\to\mathbb{V}$		
<pre>vect_complex_f32_conj_mul()</pre>	Х	$\mathbb{V}\times\mathbb{V}\to\mathbb{V}$		
<pre>vect_complex_f32_macc()</pre>	Х	$\mathbb{V}\times\mathbb{V}\times\mathbb{V}\to\mathbb{V}$		
<pre>vect_complex_f32_conj_macc()</pre>	Х	$\mathbb{V}\times\mathbb{V}\times\mathbb{V}\to\mathbb{V}$		

Note that several of the functions below take vectors of the $split_acc_s32_t$ type. This is a 32-bit vector type used for accumulating results of 8- or 16-bit operations in a manner optimized for the XS3 VPU.

Other Vector Ops				
Function	EW	Signature		
<pre>vect_split_acc_s32_shr()</pre>	X	$(\mathbb{V}\times\mathbb{S})\to\mathbb{V}$		
vect_s32_merge_accs()	X	$\mathbb{V} \to \mathbb{V}$		
vect_s32_split_accs()	X	$\mathbb{V} \to \mathbb{V}$		
chunk_s16_accumulate()	X	$\mathbb{V} \to \mathbb{V}$		
mat_mul_s8_x_s8_yield_s32()		$(\mathbb{M} \times \mathbb{V}) \to \mathbb{V}$		
mat_mul_s8_x_s16_yield_s32()		$(\mathbb{M}\times\mathbb{V})\to\mathbb{V}$		

Vector Type Conversion Ops				
Function	Array Element Type			
	Input	Output		
vect_s16_to_vect_s	s32() int16_t	int32_t		
vect_s32_to_vect_s	s16() int32_t	int16_t		
vect_s32_to_vect_j	f32() int32_t	float		
vect_f32_to_vect_s	s32() float	int32_t		
<pre>vect_complex_s16_;</pre>	to_vectc_compriped.ae_as_1s63_2t()	complex_s32_t		
vect_complex_s32_;	to_vectc_compniped.ae_as_3821_6t()	complex_s16_t		

4.7.2 8-Bit Vector API

group vect_s8_api

Functions

void vect_s8_is_negative(int8_t a[], const int8_t b[], const unsigned length)

Determine whether each element of a signed 8-bit input vector are negative.

Each element a_k of 8-bit output vector \bar{a} is set to 1 if the corresponding element b_k of 8-bit input vector \bar{b} is negative, and is set to 0 otherwise.

a[] represents the 8-bit output vector \bar{a} , with the element **a**[**k**] representing a_k .

b[] represents the 8-bit input vector \overline{b} , with the element **b**[**k**] representing b_k .

length is the number of elements in a[] and b[].

Operation Performed:

$$a_k \leftarrow \begin{cases} 1 & b_k < 0\\ 0 & otherwise \end{cases}$$

for $k \in 0 \dots (length - 1)$

Parameters

- a **[out]** Output vector \bar{a}
- ъ **[in]** Input vector \overline{b}
- length **[in]** Number of elements in \bar{a} and \bar{b}

Throws ET_LOAD_STORE

Raised if a or b is not word-aligned (See Note: Vector Alignment)

void mat_mul_s8_x_s8_yield_s32(split_acc_s32_t accumulators[], const int8_t matrix[], const int8_t input_vect[], const unsigned M_rows, const unsigned N_cols)

Multiply-accumulate an 8-bit matrix by an 8-bit vector into 32-bit accumulators.

This function multiplies an 8-bit $M \times N$ matrix \overline{W} by an 8-bit *N*-element column vector \overline{v} and adds it to the 32-bit accumulator vector \overline{a} .

accumulators is the output vector \bar{a} to which the product $\bar{W} \times \bar{v}$ is accumulated. Note that the accumulators are encoded in a format native to the xcore VPU. To initialize the accumulator vector to zeros, just zero the memory.

matrix is the matrix \overline{W} .

input_vect is the vector \bar{v} .

matrix and input_vect must both begin at a word-aligned offsets.

M_rows and N_rows are the dimensions M and N of matrix \overline{W} . M must be a multiple of 16, and N must be a multiple of 32.

The result of this multiplication is exact, so long as saturation does not occur.

Parameters

- accumulators [inout] The accumulator vector \bar{a}
- matrix **[in]** The weight matrix \bar{W}
- input_vect **[in]** The input vector \bar{v}
- M_rows **[in]** The number of rows M in matrix \overline{W}
- N_cols **[in]** The number of columns N in matrix \overline{W}

Throws ET_LOAD_STORE

Raised if matrix or input_vect is not word-aligned (See Note: Vector Alignment)

4.7.3 16-Bit Vector API

group vect_s16_api

Functions

headroom_t vect_s16_abs(int16_t a[], const int16_t b[], const unsigned length)

Compute the element-wise absolute value of a 16-bit vector.

a[] and b[] represent the 16-bit vectors \bar{a} and \bar{b} respectively. Each must begin at a word-aligned address. This operation can be performed safely in-place on b[].

length is the number of elements in each of the vectors.

Operation Performed:

 $a_k \leftarrow sat_{32}(|b_k|)$ for $k \in 0 \dots (length - 1)$

Block Floating-Point

If \bar{b} are the mantissas of BFP vector $\bar{b} \cdot 2^{b_exp}$, then the output vector \bar{a} are the mantissas of BFP vector $\bar{a} \cdot 2^{a_exp}$, where $a_exp = b_exp$.

Parameters

- a **[out]** Output vector \bar{a}
- b [in] Input vector \overline{b}
- length [in] Number of elements in vectors \bar{a} and \bar{b}

Throws ET_LOAD_STORE

Raised if a or b is not word-aligned (See Note: Vector Alignment)

Returns

Headroom of the output vector \bar{a} .

int32_t vect_s16_abs_sum(const int16_t b[], const unsigned length)

Compute the sum of the absolute values of elements of a 16-bit vector.

b[] represents the 16-bit vector \overline{b} . b[] must begin at a word-aligned address.

length is the number of elements in \bar{b} .

Operation Performed:

$$a \leftarrow \sum_{k=0}^{length-1} |b_k|$$

Block Floating-Point

If \bar{b} are the mantissas of BFP vector $\bar{b} \cdot 2^{b_exp}$, then the returned value a is the 32-bit mantissa of floating-point value $a \cdot 2^{a_exp}$, where $a_exp = b_exp$.

Parameters

- **b [in]** Input vector \overline{b}
- length **[in]** Number of elements in \bar{b}

Throws ET_LOAD_STORE

Raised if b is not word-aligned (See Note: Vector Alignment)

Returns

The 32-bit sum \boldsymbol{a}

headroom_t vect_s16_add(int16_t a[], const int16_t b[], const int16_t c[], const unsigned length, const right_shift_t b_shr, const right_shift_t c_shr)

Add one 16-bit BFP vector to another.

a[], b[] and c[] represent the 16-bit vectors \bar{a} , \bar{b} and \bar{c} respectively. Each must begin at a word-aligned address. This operation can be performed safely in-place on b[] or c[].

length is the number of elements in each of the vectors.

b_shr and **c_shr** are the signed arithmetic right-shifts applied to each element of \bar{b} and \bar{c} respectively.

Operation Performed:

$$\begin{split} b'_k &= sat_{16}(\lfloor b_k \cdot 2^{-b_shr} \rfloor) \\ c'_k &= sat_{16}(\lfloor c_k \cdot 2^{-c_shr} \rfloor) \\ a_k &\leftarrow sat_{16}(b'_k + c'_k) \\ & \text{for } k \in 0 \dots (length-1) \end{split}$$

Block Floating-Point

If \bar{b} and \bar{c} are the mantissas of BFP vectors $\bar{b} \cdot 2^{b_exp}$ and $\bar{c} \cdot 2^{c_exp}$, then the resulting vector \bar{a} are the mantissas of BFP vector $\bar{a} \cdot 2^{a_exp}$.



In this case, b_shr and c_shr **must** be chosen so that $a_exp = b_exp + b_shr = c_exp + c_shr$. Adding or subtracting mantissas only makes sense if they are associated with the same exponent.

The function vect_s16_add_prepare() can be used to obtain values for a_exp , b_shr and c_shr based on the input exponents b_exp and c_exp and the input headrooms b_hr and c_hr .

See also:

vect_s16_add_prepare

Parameters

- a **[out]** Output vector \bar{a}
- ь **[in]** Input vector \bar{b}
- c [in] Input vector \bar{c}
- length **[in]** Number of elements in vectors \bar{a} , \bar{b} and \bar{c}
- **b_shr [in]** Right-shift appled to \bar{b}
- c_shr [in] Right-shift appled to \bar{c}

Throws ET_LOAD_STORE

Raised if a, b or c is not word-aligned (See Note: Vector Alignment)

Returns

Headroom of the output vector \bar{a} .

Add a scalar to a 16-bit vector.

a[], b[] represent the 16-bit mantissa vectors \bar{a} and \bar{b} respectively. Each must begin at a word-aligned address. This operation can be performed safely in-place on b[].

c is the scalar c to be added to each element of \bar{b} .

length is the number of elements in each of the vectors.

b_shr is the signed arithmetic right-shifts applied to each element of \bar{b} .

Operation Performed:

$$b'_{k} = sat_{16}(\lfloor b_{k} \cdot 2^{-b_shr} \rfloor)$$

$$a_{k} \leftarrow sat_{16}(b'_{k} + c)$$

for $k \in 0 \dots (length - 1)$

Block Floating-Point

If elements of \bar{b} are the mantissas of BFP vector $\bar{b} \cdot 2^{b_exp}$, and c is the mantissa of floating-point value $c \cdot 2^{c_exp}$, then the resulting vector \bar{a} are the mantissas of BFP vector $\bar{a} \cdot 2^{a_exp}$.

In this case, b_shr and c_shr **must** be chosen so that $a_exp = b_exp + b_shr = c_exp + c_shr$. Adding or subtracting mantissas only makes sense if they are associated with the same exponent. The function vect_s16_add_scalar_prepare() can be used to obtain values for a_exp , b_shr and c_shr based on the input exponents b_exp and c_exp and the input headrooms b_hr and c_hr .

Note that c_shr is an output of vect_s16_add_scalar_prepare(), but is not a parameter to this function. The c_shr produced by vect_s16_add_scalar_prepare() is to be applied by the user, and the result passed as input c.

See also:

vect_s16_add_scalar_prepare()

Parameters

- a **[out]** Output vector \bar{a}
- b [in] Input vector \overline{b}
- c [in] Input scalar c
- length [in] Number of elements in vectors \bar{a} and \bar{b}
- $b_shr [in]$ Right-shift appled to \bar{b}

Throws ET_LOAD_STORE

Raised if a or b is not word-aligned (See Note: Vector Alignment)

Returns

Headroom of the output vector \bar{a} .

unsigned vect_s16_argmax(const int16_t b[], const unsigned length)

Obtain the array index of the maximum element of a 16-bit vector.

b[] represents the 16-bit input vector \overline{b} . It must begin at a word-aligned address.

length is the number of elements in \bar{b} .

Operation Performed:

 $a \leftarrow argmax_k\{b_k\}$ for $k \in 0 \dots (length - 1)$

Parameters

- ь **[in]** Input vector \overline{b}
- length [in] Number of elemeths in \bar{b}

Throws ET_LOAD_STORE

Raised if b is not word-aligned (See Note: Vector Alignment)

Returns

a, the index of the maximum element of vector \overline{b} . If there is a tie for the maximum value, the lowest tying index is returned.

unsigned vect_s16_argmin(const int16_t b[], const unsigned length)

Obtain the array index of the minimum element of a 16-bit vector.

b[] represents the 16-bit input vector \overline{b} . It must begin at a word-aligned address.

length is the number of elements in \bar{b} .

 $a \leftarrow argmin_k\{b_k\}$ for $k \in 0 \dots (length - 1)$

Parameters

- ь [in] Input vector \bar{b}
- length **[in]** Number of elemetns in \bar{b}

Throws ET_LOAD_STORE

Raised if b is not word-aligned (See Note: Vector Alignment)

Returns

a, the index of the minimum element of vector \overline{b} . If there is a tie for the minimum value, the lowest tying index is returned.

headroom_t vect_s16_clip(int16_t a[], const int16_t b[], const unsigned length, const int16_t lower_bound, const int16_t upper_bound, const right_shift_t b_shr)

Clamp the elements of a 16-bit vector to a specified range.

a[] and b[] represent the 16-bit vectors \bar{a} and \bar{b} respectively. Each must begin at a word-aligned address. This operation can be performed safely in-place on b[].

length is the number of elements in each of the vectors.

lower_bound and upper_bound are the lower and upper bounds of the clipping range respectively. These bounds are checked for each element of \bar{b} only after **b_shr** is applied.

b_shr is the signed arithmetic right-shift applied to elements of \bar{b} before being compared to the upper and lower bounds.

If \bar{b} are the mantissas for a BFP vector $\bar{b} \cdot 2^{b_exp}$, then the exponent a_exp of the output BFP vector $\bar{a} \cdot 2^{a_exp}$ is given by $a_exp = b_exp + b_shr$.

Operation Performed:

$$\begin{split} b_k' &\leftarrow sat_{16}(\lfloor b_k \cdot 2^{-b_shr} \rfloor) \\ a_k &\leftarrow \begin{cases} lower_bound & b_k' \leq lower_bound \\ & upper_bound \\ b_k' \geq upper_bound \\ & b_k' \\ otherwise \\ & for \ k \in 0 \dots (length-1) \end{split}$$

Block Floating-Point

If \bar{b} are the mantissas of BFP vector $\bar{b} \cdot 2^{b_exp}$, then the output vector \bar{a} are the mantissas of BFP vector $\bar{a} \cdot 2^{a_exp}$, where $a_exp = b_exp + b_shr$.

Parameters

- a **[out]** Output vector \bar{a}
- b [in] Input vector \overline{b}
- length [in] Number of elements in vectors \bar{a} and \bar{b}
- lower_bound [in] Lower bound of clipping range
- upper_bound [in] Upper bound of clipping range
- $b_{shr} [in]$ Arithmetic right-shift applied to elements of \bar{b} prior to clipping

Raised if a or b is not word-aligned (See Note: Vector Alignment)

Returns

Headroom of output vector \bar{a}

int64_t vect_s16_dot(const int16_t b[], const int16_t c[], const unsigned length)

Compute the inner product of two 16-bit vectors.

b[] and c[] represent the 32-bit vectors \bar{a} and \bar{b} respectively. Each must begin at a word-aligned address.

length is the number of elements in each of the vectors.

Operation Performed:

$$a \leftarrow \sum_{k=0}^{length-1} \left(b_k \cdot c_k \right)$$

Block Floating-Point

If \bar{b} and \bar{c} are the mantissas of the BFP vectors $\bar{b} \cdot 2^{b_exp}$ and $\bar{c} \cdot 2^{c_exp}$, then result a is the mantissa of the result $a \cdot 2^{a_exp}$, where $a_exp = b_exp + c_exp$.

If needed, the bit-depth of *a* can then be reduced to 16 or 32 bits to get a new result $a' \cdot 2^{a_exp'}$ where $a' = a \cdot 2^{-a_shr}$ and $a_exp' = a_exp + a_shr$.

Notes

The sum a is accumulated simultaneously into 16 48-bit accumulators which are summed together at the final step. So long as length is less than roughly 2 million, no overflow or saturation of the resulting sum is possible.

Parameters

- b **[in]** Input vector \overline{b}
- c [in] Input vector \bar{c}
- length [in] Number of elements in vectors \bar{b} and \bar{c}

Throws ET_LOAD_STORE

Raised if b or c is not word-aligned (See Note: Vector Alignment)

Returns

a, the inner product of vectors \overline{b} and \overline{c} .

int32_t vect_s16_energy(const int16_t b[], const unsigned length, const *right_shift_t* b_shr)

Calculate the energy (sum of squares of elements) of a 16-bit vector.

 \mathfrak{b} [] represents the 16-bit vector \overline{b} . \mathfrak{b} [] must begin at a word-aligned address.

length is the number of elements in \bar{b} .

b_shr is the signed arithmetic right-shift applied to elements of \bar{b} . **b_shr** should be chosen to avoid the possibility of saturation. See the note below.

Operation Performed:

$$b'_k \leftarrow sat_{16}(\lfloor b_k \cdot 2^{-b_shr} \rfloor)$$
$$a \leftarrow \sum_{k=0}^{length-1} (b'_k)^2$$

Block Floating-Point

If \bar{b} are the mantissas of the BFP vector $\bar{b} \cdot 2^{b_exp}$, then floating-point result is $a \cdot 2^{a_exp}$, where the 32-bit mantissa a is returned by this function, and $a_exp = 2 \cdot (b_exp + b_shr)$.

Additional Details

If \bar{b} has b_hr bits of headroom, then each product $(b'_k)^2$ can be a maximum of $2^{30-2 \cdot (b_hr+b_shr)}$. So long as length is less than $1+2 \cdot (b_hr+b_shr)$, such errors should not be possible. Each increase of b_shr by 1 doubles the number of elements that can be summed without risk of overflow.

If the caller's mantissa vector is longer than that, the full result can be found by calling this function multiple times for partial results on sub-sequences of the input, and adding the results in user code.

In many situations the caller may have *a priori* knowledge that saturation is impossible (or very nearly so), in which case this guideline may be disregarded. However, such situations are application-specific and are well beyond the scope of this documentation, and as such are left to the user's discretion.

Parameters

- ъ **[in]** Input vector \overline{b}
- length **[in]** Number of elements in \bar{b}
- $b_shr [in]$ Right-shift appled to \bar{b}

Throws ET_LOAD_STORE

Raised if b is not word-aligned (See Note: Vector Alignment)

Returns

64-bit mantissa of vector \bar{b} 's energy

headroom_t vect_s16_headroom(const int16_t b], const unsigned length)
Calculate the headroom of a 16-bit vector.

The headroom of an N-bit integer is the number of bits that the integer's value may be left-shifted without any information being lost. Equivalently, it is one less than the number of leading sign bits.

The headroom of an int16_t array is the minimum of the headroom of each of its int16_t elements.

This function efficiently traverses the elements of b[] to determine its headroom.

b[] represents the 16-bit vector \overline{b} . b[] must begin at a word-aligned address.

length is the number of elements in b[].

Operation Performed:

 $a \leftarrow min\{HR_{16}(x_0), HR_{16}(x_1), ..., HR_{16}(x_{length-1})\}$

See also:

vect_s32_headroom, vect_complex_s16_headroom, vect_complex_s32_headroom

Parameters

- ь **[in]** Input vector \overline{b}
- length [in] The number of elements in vector \bar{b}

Throws ET_LOAD_STORE

Raised if b is not word-aligned (See Note: Vector Alignment)

Returns

Headroom of vector \bar{b}

void vect_s16_inverse(int16_t a], const int16_t b], const unsigned length, const unsigned scale)
Compute the inverse of elements of a 16-bit vector.

a[] and b[] represent the 16-bit mantissa vectors \bar{a} and \bar{b} respectively. This operation can be performed safely in-place on b[].

length is the number of elements in each of the vectors.

scale is a scaling parameter used to maximize the precision of the result.

Operation Performed:

$$a_k \leftarrow \lfloor rac{2^{scale}}{b_k}
floor$$
 for $k \in 0 \dots (length - 1)$

Block Floating-Point

If \bar{b} are the mantissas of BFP vector $\bar{b} \cdot 2^{b_exp}$, then the resulting vector \bar{a} are the mantissas of BFP vector $\bar{a} \cdot 2^{a_exp}$, where $a_exp = scale - b_exp$.

The function vect_s16_inverse_prepare() can be used to obtain values for *a_exp* and *scale*.

See also:

vect_s16_inverse_prepare

Parameters

- a **[out]** Output vector \bar{a}
- ь **[in]** Input vector \bar{b}
- length [in] Number of elements in vectors \bar{a} and \bar{b}
- scale [in] Scale factor applied to dividend when computing inverse

Returns

Headroom of output vector $\bar{\boldsymbol{a}}$

int16_t vect_s16_max(const int16_t b[], const unsigned length)

Find the maximum value in a 16-bit vector.

b[] represents the 16-bit vector \bar{b} . It must begin at a word-aligned address.

length is the number of elements in \bar{b} .

Operation Performed:

 $max\{x_0, x_1, ..., x_{length-1}\}$

Block Floating-Point

If \bar{b} are the mantissas of BFP vector $\bar{b} \cdot 2^{b_exp}$, then the returned value a is the 16-bit mantissa of floating-point value $a \cdot 2^{a_exp}$, where $a_exp = b_exp$.

Parameters

- ъ **[in]** Input vector \overline{b}
- length **[in]** Number of elements in \bar{b}

Throws ET_LOAD_STORE

Raised if b is not word-aligned (See Note: Vector Alignment)

Returns

Maximum value from \bar{b}

headroom_t vect_s16_max_elementwise(int16_t a[], const int16_t b[], const int16_t c[], const unsigned length, const right_shift_t b_shr, const right_shift_t c_shr)

Get the element-wise maximum of two 16-bit vectors.

a[], **b**[] and **c**[] represent the 16-bit mantissa vectors \bar{a} , \bar{b} and \bar{c} respectively. Each must begin at a word-aligned address. This operation can be performed safely in-place on **b**[], but *not* on **c**[].

length is the number of elements in each of the vectors.

b_shr and c_shr are the signed arithmetic right-shifts applied to each element of \bar{b} and \bar{c} respectively.

Operation Performed:

 $\begin{aligned} b'_k &\leftarrow sat_{16}(\lfloor b_k \cdot 2^{-b_shr} \rfloor) \\ c'_k &\leftarrow sat_{16}(\lfloor c_k \cdot 2^{-c_shr} \rfloor) \\ a_k &\leftarrow max(b'_k, c'_k) \\ & \text{for } k \in 0 \dots (length - 1) \end{aligned}$

Block Floating-Point

If \bar{b} and \bar{c} are the mantissas of BFP vectors $\bar{b} \cdot 2^{b_exp}$ and $\bar{c} \cdot 2^{c_exp}$, then the resulting vector \bar{a} are the mantissas of BFP vector $\bar{a} \cdot 2^{a_exp}$, where $a_exp = b_exp + b_shr = c_exp + c_shr$.

The function vect_2vec_prepare() can be used to obtain values for a_exp , b_shr and c_shr based on the input exponents b_exp and c_exp and the input headrooms b_hr and c_hr .

Warning: For correct operation, this function requires at least 1 bit of headroom in each mantissa vector *after* the shifts have been applied.

Parameters

- a **[out]** Output vector \bar{a}
- ъ **[in]** Input vector \overline{b}
- + c [in] Input vector \bar{c}
- length [in] Number of elements in vectors \bar{a} , \bar{b} and \bar{c}
- **b_shr [in]** Right-shift appled to \bar{b}
- $c_{shr} [in]$ Right-shift appled to \bar{c}

Throws ET_LOAD_STORE

Raised if a, b or c is not word-aligned (See Note: Vector Alignment)

Returns

Headroom of vector \bar{a}

int16_t vect_s16_min(const int16_t b[], const unsigned length)

Find the minimum value in a 16-bit vector.

b[] represents the 16-bit vector \bar{b} . It must begin at a word-aligned address.

length is the number of elements in \bar{b} .

Operation Performed:

 $max\{x_0, x_1, ..., x_{length-1}\}$



Block Floating-Point

If \bar{b} are the mantissas of BFP vector $\bar{b} \cdot 2^{b_exp}$, then the returned value a is the 16-bit mantissa of floating-point value $a \cdot 2^{a_exp}$, where $a_exp = b_exp$.

Parameters

- ъ **[in]** Input vector \bar{b}
- length **[in]** Number of elements in \bar{b}

Throws ET_LOAD_STORE

Raised if b is not word-aligned (See Note: Vector Alignment)

Returns

Minimum value from \bar{b}

headroom_t vect_s16_min_elementwise(int16_t a[], const int16_t b[], const int16_t c[], const unsigned length, const right_shift_t b_shr, const right_shift_t c_shr)

Get the element-wise minimum of two 16-bit vectors.

a[], **b**[] and **c**[] represent the 16-bit mantissa vectors \bar{a} , \bar{b} and \bar{c} respectively. Each must begin at a word-aligned address. This operation can be performed safely in-place on **b**[], but *not* on **c**[].

length is the number of elements in each of the vectors.

b_shr and **c_shr** are the signed arithmetic right-shifts applied to each element of \bar{b} and \bar{c} respectively.

Operation Performed:

$$b'_{k} \leftarrow sat_{16}(\lfloor b_{k} \cdot 2^{-b_shr} \rfloor)$$

$$c'_{k} \leftarrow sat_{16}(\lfloor c_{k} \cdot 2^{-c_shr} \rfloor)$$

$$a_{k} \leftarrow min(b'_{k}, c'_{k})$$

for $k \in 0 \dots (length - 1)$

Block Floating-Point

If \bar{b} and \bar{c} are the mantissas of BFP vectors $\bar{b} \cdot 2^{b_exp}$ and $\bar{c} \cdot 2^{c_exp}$, then the resulting vector \bar{a} are the mantissas of BFP vector $\bar{a} \cdot 2^{a_exp}$, where $a_exp = b_exp + b_shr = c_exp + c_shr$.

The function vect_2vec_prepare() can be used to obtain values for a_exp , b_shr and c_shr based on the input exponents b_exp and c_exp and the input headrooms b_hr and c_hr .

Warning: For correct operation, this function requires at least 1 bit of headroom in each mantissa vector *after* the shifts have been applied.

Parameters

- a **[out]** Output vector \bar{a}
- ъ **[in]** Input vector \overline{b}
- c [in] Input vector \bar{c}

- length [in] Number of elements in vectors \bar{a} , \bar{b} and \bar{c}
- $b_shr [in]$ Right-shift appled to \bar{b}
- $c_{shr} [in]$ Right-shift appled to \bar{c}

Raised if a, b or c is not word-aligned (See Note: Vector Alignment)

Returns

Headroom of vector \bar{a}

headroom_t vect_s16_macc(int16_t acc[], const int16_t b[], const int16_t c[], const unsigned length, const right_shift_t acc_shr, const right_shift_t bc_sat)

Multiply one 16-bit vector element-wise by another, and add the result to an accumulator.

acc[] represents the 16-bit accumulator mantissa vector \bar{a} . Each a_k is acc[k].

b[] and c[] represent the 16-bit input mantissa vectors \overline{b} and \overline{c} , where each b_k is **b**[**k**] and each c_k is c[**k**].

Each of the input vectors must begin at a word-aligned address.

length is the number of elements in each of the vectors.

acc_shr is the signed arithmetic right-shift applied to the accumulators a_k prior to accumulation.

 bc_sat is the unsigned arithmetic right-shift applied to the product of b_k and c_k before accumulation.

Operation Performed:

 $v_k \leftarrow round(sat_{16}(b_k \cdot c_k \cdot 2^{-bc_sat}))$ $\hat{a}_k \leftarrow sat_{16}(a_k \cdot 2^{-acc_shr})$ $a_k \leftarrow sat_{16}(\hat{a}_k + v_k)$ for $k \in 0 \dots (length - 1)$

Block Floating-Point

If inputs \bar{b} and \bar{c} are the mantissas of BFP vectors $\bar{b} \cdot 2^{b_exp}$ and $\bar{c} \cdot 2^{c_exp}$, and input \bar{a} is the accumulator BFP vector $\bar{a} \cdot 2^{a_exp}$, then the output values of \bar{a} have the exponent $2^{a_exp+acc_shr}$.

For accumulation to make sense mathematically, bc_sat must be chosen such that $a_exp + acc_shr = b_exp + c_exp + bc_sat$.

The function vect_complex_s16_macc_prepare() can be used to obtain values for a_exp , acc_shr and bc_sat based on the input exponents a_exp , b_exp and c_exp and the input headrooms a_hr , b_hr and c_hr .

See also:

vect_s16_macc_prepare

Parameters

- acc – **[inout]** Accumulator \bar{a}

- b [in] Input vector \overline{b}
- c [in] Input vector \bar{c}
- length [in] Number of elements in vectors \bar{a} , \bar{b} and \bar{c}
- acc_shr [in] Signed arithmetic right-shift applied to accumulator elements.
- $bc_sat [in]$ Unsigned arithmetic right-shift applied to the products of elements b_k and c_k

Raised if acc, b or c is not word-aligned (See Note: Vector Alignment)

Returns

Headroom of the output vector \bar{a}

headroom_t vect_s16_nmacc(int16_t acc[], const int16_t b[], const int16_t c[], const unsigned length, const right_shift_t acc_shr, const right_shift_t bc_sat)

Multiply one 16-bit vector element-wise by another, and subtract the result from an accumulator.

acc[] represents the 16-bit accumulator mantissa vector \bar{a} . Each a_k is acc[k].

b[] and c[] represent the 16-bit input mantissa vectors \overline{b} and \overline{c} , where each b_k is **b**[**k**] and each c_k is c[**k**].

Each of the input vectors must begin at a word-aligned address.

length is the number of elements in each of the vectors.

 acc_shr is the signed arithmetic right-shift applied to the accumulators a_k prior to accumulation.

 bc_sat is the unsigned arithmetic right-shift applied to the product of b_k and c_k before accumulation.

Operation Performed:

$$v_k \leftarrow round(sat_{16}(b_k \cdot c_k \cdot 2^{-bc_sat}))$$
$$\hat{a}_k \leftarrow sat_{16}(a_k \cdot 2^{-acc_shr})$$
$$a_k \leftarrow sat_{16}(\hat{a}_k - v_k)$$
for $k \in 0 \dots (length - 1)$

Block Floating-Point

If inputs \bar{b} and \bar{c} are the mantissas of BFP vectors $\bar{b} \cdot 2^{b_exp}$ and $\bar{c} \cdot 2^{c_exp}$, and input \bar{a} is the accumulator BFP vector $\bar{a} \cdot 2^{a_exp}$, then the output values of \bar{a} have the exponent $2^{a_exp+acc_shr}$.

For accumulation to make sense mathematically, bc_sat must be chosen such that $a_exp + acc_shr = b_exp + c_exp + bc_sat$.

The function vect_complex_s16_nmacc_prepare() can be used to obtain values for a_exp , acc_shr and bc_sat based on the input exponents a_exp , b_exp and c_exp and the input headrooms a_hr , b_hr and c_hr .

See also:

vect_s16_nmacc_prepare

Parameters

- acc **[inout]** Accumulator \bar{a}
- b [in] Input vector \overline{b}
- c [in] Input vector \bar{c}
- length [in] Number of elements in vectors \bar{a}, \bar{b} and \bar{c}
- acc_shr [in] Signed arithmetic right-shift applied to accumulator elements.
- $bc_sat [in]$ Unsigned arithmetic right-shift applied to the products of elements b_k and c_k

Throws ET_LOAD_STORE

Raised if acc, b or c is not word-aligned (See Note: Vector Alignment)

Returns

Headroom of the output vector \bar{a}

headroom_t vect_s16_mul(int16_t a[], const int16_t b[], const int16_t c[], const unsigned length, const right_shift_t a_shr)

Multiply two 16-bit vectors together element-wise.

a[], b[] and c[] represent the 16-bit vectors \bar{a} , \bar{b} and \bar{c} respectively. Each must begin at a word-aligned address. This operation can be performed safely in-place on b[] or c[].

length is the number of elements in each of the vectors.

a_shr is an unsigned arithmetic right-shift applied to the 32-bit accumulators holding the penultimate results.

Operation Performed:

$$a'_{k} \leftarrow b_{k} \cdot c_{k}$$
$$a_{k} \leftarrow sat_{16}(round(a'_{k} \cdot 2^{-a_shr}))$$
for $k \in 0 \dots (length - 1)$

Block Floating-Point

If \bar{b} and \bar{c} are the mantissas of BFP vectors $\bar{b} \cdot 2^{b_exp}$ and $\bar{c} \cdot 2^{c_exp}$, then the resulting vector \bar{a} are the mantissas of BFP vector $\bar{a} \cdot 2^{a_exp}$, where $a_exp = b_exp + c_exp + a_shr$.

The function vect_s16_mul_prepare() can be used to obtain values for a_exp and a_shr based on the input exponents b_exp and c_exp and the input headrooms b_hr and c_hr .

Parameters

- a **[out]** Output vector \bar{a}
- ь **[in]** Input vector \bar{b}
- c [in] Input vector \bar{c}
- length [in] Number of elements in vectors \bar{a} , \bar{b} and \bar{c}
- a_shr [in] Right-shift appled to 32-bit products

Raised if a, b or c is not word-aligned (See Note: Vector Alignment)

Returns

Headroom of vector \bar{a}

headroom_t vect_s16_rect(int16_t a[], const int16_t b[], const unsigned length)

Rectify the elements of a 16-bit vector.

Rectification ensures that all outputs are non-negative, changing negative values to 0.

a[] and b[] represent the 16-bit vectors \bar{a} and \bar{b} respectively. Each must begin at a word-aligned address. This operation can be performed safely in-place on b[].

length is the number of elements in each of the vectors.

Each output element a[k] is set to the value of the corresponding input element b[k] if it is positive, and a[k] is set to zero otherwise.

Operation Performed:

$$a_k \leftarrow \begin{cases} b_k & b_k > 0\\ 0 & b_k \le 0\\ \text{for } k \in 0 \dots (length - 1) \end{cases}$$

Block Floating-Point

If \bar{b} are the mantissas of BFP vector $\bar{b} \cdot 2^{b_exp}$, then the output vector \bar{a} are the mantissas of BFP vector $\bar{a} \cdot 2^{a_exp}$, where $a_exp = b_exp$.

Parameters

- a **[out]** Output vector \bar{a}
- ъ **[in]** Input vector \overline{b}
- length [in] Number of elements in vectors \bar{a} and \bar{b}

Throws ET_LOAD_STORE

Raised if a or b is not word-aligned (See Note: Vector Alignment)

Returns

Headroom of the output vector \bar{a} .

headroom_t vect_s16_scale(int16_t a[], const int16_t b[], const unsigned length, const int16_t c, const right_shift_t a_shr)

Multiply a 16-bit vector by a 16-bit scalar.

a[] and b[] represent the 16-bit vectors \bar{a} and \bar{b} respectively. Each must begin at a word-aligned address. This operation can be performed safely in-place on b[].

length is the number of elements in each of the vectors.

c is the 16-bit scalar c by which elements of \overline{b} are multiplied.

a_shr is an unsigned arithmetic right-shift applied to the 32-bit accumulators holding the penultimate results.

$$\begin{aligned} a'_k &\leftarrow b_k \cdot c \\ a_k &\leftarrow sat_{16}(round(a'_k \cdot 2^{-a_shr})) \\ & \text{for } k \in 0 \dots (length-1) \end{aligned}$$

Block Floating-Point

If \bar{b} are the mantissas of a BFP vector $\bar{b} \cdot 2^{b_exp}$ and c is the mantissa of floating-point value $c \cdot 2^{c_exp}$, then the resulting vector \bar{a} are the mantissas of BFP vector $\bar{a} \cdot 2^{a_exp}$, where $a_exp = b_exp + c_exp + a_shr$.

The function vect_s16_scale_prepare() can be used to obtain values for a_exp and a_shr based on the input exponents b_exp and c_exp and the input headrooms b_hr and c_hr .

Parameters

- a **[out]** Output vector \bar{a}
- ь **[in]** Input vector \bar{b}
- c [in] Input vector \bar{c}
- length [in] Number of elements in vectors \bar{a} , \bar{b} and \bar{c}
- a_shr [in] Right-shift appled to 32-bit products

Throws ET_LOAD_STORE

Raised if a or b is not word-aligned (See Note: Vector Alignment)

Returns

Headroom of vector \bar{a}

void vect_s16_set(int16_t a[], const int16_t b, const unsigned length)

Set all elements of a 16-bit vector to the specified value.

a[] represents the 16-bit vector \bar{a} . It must begin at a word-aligned address.

b is the value elements of \bar{a} are set to.

length is the number of elements in a [].

Operation Performed:

 $\begin{array}{l} a_k \leftarrow b \\ & \text{for } k \in 0 \dots (length-1) \end{array}$

Block Floating-Point

If *b* is the mantissa of floating-point value $b \cdot 2^{b_exp}$, then the output vector \bar{a} are the mantissas of BFP vector $\bar{a} \cdot 2^{a_exp}$, where $a_exp = b_exp$.

Parameters

- a **[out]** Output vector \bar{a}
- •ъ-**[in]** Input value b
- length [in] Number of elements in vector \bar{a}

Throws ET_LOAD_STORE

Raised if a is not word-aligned (See Note: Vector Alignment)

headroom_t vect_s16_sh1(int16_t a[], const int16_t b[], const unsigned length, const left_shift_t b_shl)
Left-shift the elements of a 16-bit vector by a specified number of bits.

a[] and b[] represent the 16-bit vectors \bar{a} and \bar{b} respectively. Each must begin at a word-aligned address. This operation can be performed safely in-place on b[].

length is the number of elements in vectors \bar{a} and \bar{b} .

b_shl is the signed arithmetic left-shift applied to each element of \bar{b} .

Operation Performed:

 $\begin{aligned} a_k \leftarrow sat_{16}(\lfloor b_k \cdot 2^{b_shl} \rfloor) \\ & \text{for } k \in 0 \dots (length-1) \end{aligned}$

Block Floating-Point

If \bar{b} are the mantissas of a BFP vector $\bar{b} \cdot 2^{b_exp}$, then the resulting vector \bar{a} are the mantissas of BFP vector $\bar{a} \cdot 2^{a_exp}$, where $\bar{a} = \bar{b} \cdot 2^{b_shl}$ and $a_exp = b_exp$.

Parameters

- a **[out]** Output vector \bar{a}
- ь **[in]** Input vector \overline{b}
- length [in] Number of elements in vectors \bar{a} and \bar{b}
- b_{shl} **[in]** Arithmetic left-shift applied to elements of \bar{b}

Throws ET_LOAD_STORE

Raised if a or b is not word-aligned (See Note: Vector Alignment)

Returns

Headroom of output vector \bar{a}

headroom_t vect_s16_shr(int16_t a[], const int16_t b[], const unsigned length, const right_shift_t b_shr)
Right-shift the elements of a 16-bit vector by a specified number of bits.

a[] and b[] represent the 16-bit vectors \bar{a} and \bar{b} respectively. Each must begin at a word-aligned address. This operation can be performed safely in-place on b[].

length is the number of elements in vectors \bar{a} and \bar{b} .

b_shr is the signed arithmetic right-shift applied to each element of \bar{b} .

$$a_k \leftarrow sat_{16}(\lfloor b_k \cdot 2^{-b_shr} \rfloor)$$

for $k \in 0 \dots (length - 1)$

Block Floating-Point

If \bar{b} are the mantissas of a BFP vector $\bar{b} \cdot 2^{b_exp}$, then the resulting vector \bar{a} are the mantissas of BFP vector $\bar{a} \cdot 2^{a_exp}$, where $\bar{a} = \bar{b} \cdot 2^{-b_shr}$ and $a_exp = b_exp$.

Parameters

- a **[out]** Output vector \bar{a}
- ъ **[in]** Input vector \overline{b}
- length [in] Number of elements in vectors \bar{a} and \bar{b}
- b_{shr} [in] Arithmetic right-shift applied to elements of \bar{b}

Throws ET_LOAD_STORE

Raised if a or b is not word-aligned (See Note: Vector Alignment)

Returns

Headroom of output vector \bar{a}

Compute the square roots of elements of a 16-bit vector.

a[] and b[] represent the 16-bit vectors \bar{a} and \bar{b} respectively. Each vector must begin at a word-aligned address. This operation can be performed safely in-place on b[].

length is the number of elements in each of the vectors.

b_shr is the signed arithmetic right-shift applied to elements of \bar{b} .

depth is the number of most significant bits to calculate of each a_k . For example, a depth value of 8 will only compute the 8 most significant byte of the result, with the remaining byte as 0. The maximum value for this parameter is VECT_SQRT_S16_MAX_DEPTH (31). The time cost of this operation is approximately proportional to the number of bits computed.

Operation Performed:

$$b'_k \leftarrow sat_{16}(\lfloor b_k \cdot 2^{-b_shr} \rfloor)$$
$$a_k \leftarrow \begin{cases} \sqrt{b'_k} & b'_k >= 0\\ 0 & otherwise \end{cases}$$

for $k \in 0 \dots (length - 1)$

where $\sqrt{\cdot}$ computes the most significant *depth* bits of the square root.

Block Floating-Point

If \bar{b} are the mantissas of BFP vector $\bar{b} \cdot 2^{b_exp}$, then the resulting vector \bar{a} are the mantissas of BFP vector $\bar{a} \cdot 2^{a_exp}$, where $a_exp = (b_exp + b_shr - 14)/2$.

Note that because exponents must be integers, that means $b_{exp} + b_{shr}$ must be even.

The function vect_s16_sqrt_prepare() can be used to obtain values for a_exp and b_shr based on the input exponent b_exp and headroom b_hr .

Notes

• This function assumes roots are real. Negative input elements will result in corresponding outputs of 0.

Parameters

- a **[out]** Output vector \bar{a}
- ъ **[in]** Input vector \bar{b}
- length [in] Number of elements in vectors \bar{a} and \bar{b}
- **b_shr [in]** Right-shift appled to \bar{b}
- depth [in] Number of bits of each output value to compute

Throws ET_LOAD_STORE

Raised if a or b is not word-aligned (See Note: Vector Alignment)

Returns

Headroom of output vector \bar{a}

```
headroom_t vect_s16_sub(int16_t a[], const int16_t b[], const int16_t c[], const unsigned length, const
right_shift_t b_shr, const right_shift_t c_shr)
```

Subtract one 16-bit BFP vector from another.

a[], b[] and c[] represent the 16-bit vectors \bar{a} , \bar{b} and \bar{c} respectively. Each must begin at a word-aligned address. This operation can be performed safely in-place on b[] or c[].

length is the number of elements in each of the vectors.

b_shr and **c_shr** are the signed arithmetic right-shifts applied to each element of \bar{b} and \bar{c} respectively.

Operation Performed:

$$\begin{split} b'_k &= sat_{16}(\lfloor b_k \cdot 2^{-b_shr} \rfloor) \\ c'_k &= sat_{16}(\lfloor c_k \cdot 2^{-c_shr} \rfloor) \\ a_k &\leftarrow sat_{16}(b'_k - c'_k) \\ & \text{for } k \in 0 \dots (length-1) \end{split}$$

Block Floating-Point

If \bar{b} and \bar{c} are the mantissas of BFP vectors $\bar{b} \cdot 2^{b_exp}$ and $\bar{c} \cdot 2^{c_exp}$, then the resulting vector \bar{a} are the mantissas of BFP vector $\bar{a} \cdot 2^{a_exp}$.

In this case, b_shr and c_shr **must** be chosen so that $a_exp = b_exp + b_shr = c_exp + c_shr$. Adding or subtracting mantissas only makes sense if they are associated with the same exponent.

The function vect_s16_sub_prepare() can be used to obtain values for a_exp , b_shr and c_shr based on the input exponents b_exp and c_exp and the input headrooms b_hr and c_hr .

See also:

vect_s16_sub_prepare

Parameters

- a **[out]** Output vector \bar{a}
- ь **[in]** Input vector \overline{b}
- c [in] Input vector \bar{c}
- length [in] Number of elements in vectors \bar{a}, \bar{b} and \bar{c}
- $b_shr [in]$ Right-shift appled to \bar{b}
- c_shr **[in]** Right-shift appled to \bar{c}

Throws ET_LOAD_STORE

Raised if a, b or c is not word-aligned (See Note: Vector Alignment)

Returns

Headroom of the output vector \bar{a} .

int32_t vect_s16_sum(const int16_t b[], const unsigned length)

Get the sum of elements of a 16-bit vector.

b[] represents the 16-bit vector \overline{b} . b[] must begin at a word-aligned address.

length is the number of elements in \bar{b} .

Operation Performed:

$$a \leftarrow \sum_{k=0}^{length-1} b_k$$

Block Floating-Point

If \bar{b} are the mantissas of BFP vector $\bar{b} \cdot 2^{b_exp}$, then the returned value a is the 32-bit mantissa of floating-point value $a \cdot 2^{a_exp}$, where $a_exp = b_exp$.

Parameters

- ъ **[in]** Input vector \bar{b}
- length [in] Number of elements in \bar{b}

Raised if **b** is not word-aligned (See Note: Vector Alignment)

Returns

The 32-bit sum a

unsigned chunk_s16_accumulate(*split_acc_s32_t* *acc, const int16_t b[VPU_INT16_EPV], const *right_shift_t* b_shr, const unsigned vpu_ctrl)

Accumulate a 16-bit vector chunk into a 32-bit accumulator chunk.

16-bit vector chunk \bar{b} is shifted and accumulated into 32-bit accumulator vector chunk \bar{a} (acc). This function is used for efficiently accumulating multiple (possibly many) 16-bit vectors together.

The accumulator vector \bar{a} stores its elements across two 16-bit vector chunks, which corresponds to how the accumulators are stored internally across VPU registers vD and vR. See *split_acc_s32_t* for details about the accumulator structure.

The signed arithmetic right-shift $\mathbf{b_shr}$ is applied to \bar{b} prior to being accumulated into \bar{a} . When \bar{b} and \bar{a} , are the mantissas of block floating point vectors, using $\mathbf{b_shr}$ allows those vectors to have different exponents. This is also important when this function is to be called periodically where each \bar{b} may have a different exponent.

 b_{shr} must meet the condition -14 <= b_{shr} <= 14 or the behavior of this function is undefined.

Operation Performed:

$$a_k \leftarrow a_k + floor(\frac{b_k}{2^{-\texttt{b_shr}}})$$

The input vpu_ctrl tracks the VPU's control register state during accumulation. In particular, it is used for keeping track of the headroom of the accumulator vector \bar{a} . When beginning a sequence of accumulation calls, the value passed in should be initialized to VPU_INT16_CTRL_INIT. On completion, this function returns the updated VPU control register state, which should be passed in as vpu_ctrl on the next accumulation call.

VPU Control Value

The idea is that each call to this function processes only a single 'chunk' (in 16-bit mode, a 16-element block) at a time, but the caller usually wants to know the headroom of a whole vector, which may comprise many such chunks. So vpu_ctrl is a value which persists through each of these calls to track the whole vector.

Once all chunks have been accumulated, the VPU_INT16_HEADROOM_FROM_CTRL() macro can be used to get the headroom of the accumulator vector. Note that this will produce a maximum value of 15.

If many vector chunks \overline{b} are accumulated into the same accumulators (when using block floating-point, it may be only a few accumulations if the exponent associated with \overline{b} is significantly larger than that associated with \overline{a}), saturation becomes possible.

Accumulating Many Values

When saturation is possible, the user must monitor the headroom of \bar{a} (using the returned value and VPU_INT16_HEADROOM_FROM_CTRL()) to detect when there is no further headroom. As long as there is at least 1 bit of headroom, a call to this function cannot saturate.

Typically, when using block floating-point, this will be handled by:

- Converting \bar{a} to a standard vector of int32_t using vect_s32_merge_accs()
- Right-shift the values of \bar{a} using vect_s32_shr()
- Increment the exponent associated with \bar{a} by the same amount right-shifted
- Convert \bar{a} back into the split accumulator format using vect_s32_split_accs()

When accumulating, setting b_{shr} to the exponent associated with \bar{b} minus the exponent associated with \bar{a} will automatically adjust for the new exponent of \bar{a} .

Parameters

- acc [inout] b
- b **[in]** v
- b_shr **[in]** V
- vpu_ctrl [in] e

Throws ET_LOAD_STORE

Raised if acc or b is not word-aligned (See Note: Vector Alignment)

Returns

Current state of VPU control register.

void vect_s16_to_vect_s32(int32_t a[], const int16_t b[], const unsigned length)

Convert a 16-bit vector to a 32-bit vector.

a[] represents the 32-bit output vector \bar{a} .

b[] represents the 16-bit input vector \bar{b} .

Each vector must begin at a word-aligned address.

length is the number of elements in each of the vectors.

Operation Performed:

 $a_k \leftarrow b_k \cdot 2^8$
for $k \in 0 \dots (length - 1)$

Block Floating-Point

If \bar{b} are the mantissas of BFP vector $\bar{b} \cdot 2^{b_exp}$, then the resulting vector \bar{a} are the 32-bit mantissas of BFP vector $\bar{a} \cdot 2^{a_exp}$. If $a_exp = b_exp - 8$, then this operation has effectively not changed the values represented.

Notes

- The multiplication by 2⁸ is an artifact of the VPU's behavior. It turns out to be significantly more efficient to include the factor of 2⁸. If this is unwanted, vect_s32_shr() can be used with a b_shr value of 8 to remove the scaling afterwards.
- The headroom of output vector \bar{a} is not returned by this function. The headroom of the output is always 8 bits greater than the headroom of the input.



Parameters

- a **[out]** 32-bit output vector \bar{a}
- ъ **[in]** 16-bit input vector \overline{b}
- length [in] Number of elements in vectors \bar{a} and \bar{b}

Throws ET_LOAD_STORE

Raised if a or b is not word-aligned (See Note: Vector Alignment)

void vect_s16_extract_high_byte(int8_t a[], const int16_t b[], const unsigned len)

Extract an 8-bit vector containing the most significant byte of a 16-bit vector.

This is a utility function used, for example, in optimizing mixed-width products. The most significant byte of each element is extracted (without rounding or saturation) and inserted into the output vector.

See also:

vect_s16_extract_low_byte

Parameters

- a **[out]** 8-bit output vector \bar{a}
- ъ **[in]** 16-bit input vector \bar{b}
- len **[in]** The number of elements in \bar{a} and \bar{b}

Throws ET_LOAD_STORE

Raised if a or b is not word-aligned (See Note: Vector Alignment)

void vect_s16_extract_low_byte(int8_t a[], const int16_t b[], const unsigned len)

Extract an 8-bit vector containing the least significant byte of a 16-bit vector.

This is a utility function used, for example, in optimizing mixed-width products. The least significant byte of each element is extracted (without rounding or saturation) and inserted into the output vector.

See also:

vect_s16_extract_high_byte

Parameters

- a **[out]** 8-bit output vector \bar{a}
- ъ **[in]** 16-bit input vector \bar{b}
- len [in] The number of elements in \bar{a} and \bar{b}

Throws ET_LOAD_STORE

Raised if a or b is not word-aligned (See Note: Vector Alignment)

4.7.4 32-Bit Vector API

group vect_s32_api

Defines

VECT_SQRT_S32_MAX_DEPTH

Maximum bit-depth that can be calculated by vect_s32_sqrt().

See also:

vect_s32_sqrt

Enums

enum pad_mode_e

Supported padding modes for convolutions in "same" mode.

See also:

vect_s32_convolve_same(), bfp_s32_convolve_same()

Values:

enumerator PAD_MODE_REFLECT

Vector is reflected at its boundaries, such that

$$\tilde{x}_i \begin{cases} x_{-i} & i < 0\\ x_{2N-2-i} & i \ge N\\ x_i & otherwise \end{cases}$$

For example, if the length N of input vector \bar{x} is 7 and the order K of the filter is 5, then

$$\bar{x} = [x_0, x_1, x_2, x_3, x_4, x_5, x_6]$$

$$\tilde{x} = [x_2, x_1, x_0, x_1, x_2, x_3, x_4, x_5, x_6, x_5, x_4]$$

Note that by convention the first element of \tilde{x} is considered to be at index -P, where P = |K/2|.

enumerator PAD_MODE_EXTEND

Vector is padded using the value of the bounding elements.

$$\tilde{x}_i \begin{cases} x_0 & i < 0\\ x_{N-1} & i \ge N\\ x_i & otherwise \end{cases}$$

For example, if the length N of input vector \bar{x} is 7 and the order K of the filter is 5, then

$$\bar{x} = [x_0, x_1, x_2, x_3, x_4, x_5, x_6]$$

 $\tilde{x} = [x_0, x_0, x_0, x_1, x_2, x_3, x_4, x_5, x_6, x_6, x_6]$

Note that by convention the first element of \tilde{x} is considered to be at index -P, where $P = \lfloor K/2 \rfloor$.

enumerator PAD_MODE_ZERO

Vector is padded with zeroes.

$$\tilde{x}_i \begin{cases} 0 & i < 0\\ 0 & i \ge N\\ x_i & otherwise \end{cases}$$

For example, if the length N of input vector \bar{x} is 7 and the order K of the filter is 5, then

 $\bar{x} = [x_0, x_1, x_2, x_3, x_4, x_5, x_6]$

 $\tilde{x} = [0, 0, x_0, x_1, x_2, x_3, x_4, x_5, x_6, 0, 0]$

Note that by convention the first element of \tilde{x} is considered to be at index -P, where $P = \lfloor K/2 \rfloor$.

Functions

headroom_t vect_s32_copy(int32_t a[], const int32_t b[], const unsigned length)

Copy one 32-bit vector to another.

This function is effectively a constrained version of memcpy.

With the constraints below met, this function should be modestly faster than memcpy.

a[] is the output vector to which elements are copied.

b[] is the input vector from which elements are copied.

a and b each must begin at a word-aligned address.

length is the number of elements to be copied. length must be a multiple of 8.

Operation Performed:

 $a_k \leftarrow b_k$ for $k \in 0 \dots (length - 1)$

Parameters

- a **[out]** Output vector \bar{a}
- ъ **[in]** Input vector \bar{b}
- length [in] Number of elements in \bar{a} and \bar{b}

Throws ET_LOAD_STORE

Raised if a or b is not word-aligned (See Note: Vector Alignment)

Returns

Headroom of output vector \bar{a}

headroom_t vect_s32_abs(int32_t a[], const int32_t b[], const unsigned length)

Compute the element-wise absolute value of a 32-bit vector.

a[] and b[] represent the 32-bit vectors \bar{a} and \bar{b} respectively. Each must begin at a word-aligned address. This operation can be performed safely in-place on b[].

length is the number of elements in each of the vectors.



 $a_k \leftarrow sat_{32}(|b_k|)$ for $k \in 0 \dots (length - 1)$

Block Floating-Point

If \bar{b} are the mantissas of BFP vector $\bar{b} \cdot 2^{b_exp}$, then the output vector \bar{a} are the mantissas of BFP vector $\bar{a} \cdot 2^{a_exp}$, where $a_exp = b_exp$.

Parameters

- a **[out]** Output vector \bar{a}
- b [in] Input vector \overline{b}
- length [in] Number of elements in vectors \bar{a} and \bar{b}

Throws ET_LOAD_STORE

Raised if a or b is not word-aligned (See Note: Vector Alignment)

Returns

Headroom of the output vector \bar{a} .

int64_t vect_s32_abs_sum(const int32_t b[], const unsigned length)

Compute the sum of the absolute values of elements of a 32-bit vector.

b[] represents the 32-bit mantissa vector \overline{b} . b[] must begin at a word-aligned address.

length is the number of elements in \bar{b} .

Operation Performed:

$$\sum_{k=0}^{length-1} sat_{32}(|b_k|)$$

Block Floating-Point

If \bar{b} are the mantissas of BFP vector $\bar{b} \cdot 2^{b_exp}$, then the returned value a is the 64-bit mantissa of floating-point value $a \cdot 2^{a_exp}$, where $a_exp = b_exp$.

Additional Details

Internally the sum accumulates into 8 separate 40-bit accumulators. These accumulators apply symmetric 40-bit saturation logic (with bounds $\pm (2^{39} - 1)$) with each added element. At the end, the 8 accumulators are summed together into the 64-bit value *a* which is returned by this function. No saturation logic is applied at this final step.

Because symmetric 32-bit saturation logic is applied when computing the absolute value, in the corner case where each element is INT32_MIN, each of the 8 accumulators can accumulate 256

elements before saturation is possible. Therefore, with b_hr bits of headroom, no saturation of intermediate results is possible with fewer than 2^{11+b_hr} elements in \bar{b} .

If the length of \bar{b} is greater than 2^{11+b_hr} , the sum can be computed piece-wise in several calls to this function, with the partial results summed in user code.

Parameters

- ь [in] Input vector \bar{b}
- length **[in]** Number of elements in \bar{b}

Throws ET_LOAD_STORE

Raised if b is not word-aligned (See Note: Vector Alignment)

Returns

The 64-bit sum a

headroom_t vect_s32_add(int32_t a[], const int32_t b[], const int32_t c[], const unsigned length, const right_shift_t b_shr, const right_shift_t c_shr)

Add together two 32-bit vectors.

a[], b[] and c[] represent the 32-bit mantissa vectors \bar{a} , \bar{b} and \bar{c} respectively. Each must begin at a word-aligned address. This operation can be performed safely in-place on b[] or c[].

length is the number of elements in each of the vectors.

b_shr and **c_shr** are the signed arithmetic right-shifts applied to each element of \bar{b} and \bar{c} respectively.

Operation Performed:

$$\begin{aligned} b'_k &= sat_{32}(\lfloor b_k \cdot 2^{-b_shr} \rfloor) \\ c'_k &= sat_{32}(\lfloor c_k \cdot 2^{-c_shr} \rfloor) \\ a_k &\leftarrow sat_{32}(b'_k + c'_k) \\ & \text{for } k \in 0 \dots (length - 1) \end{aligned}$$

Block Floating-Point

If \bar{b} and \bar{c} are the mantissas of BFP vectors $\bar{b} \cdot 2^{b_exp}$ and $\bar{c} \cdot 2^{c_exp}$, then the resulting vector \bar{a} are the mantissas of BFP vector $\bar{a} \cdot 2^{a_exp}$.

In this case, b_shr and c_shr **must** be chosen so that $a_exp = b_exp + b_shr = c_exp + c_shr$. Adding or subtracting mantissas only makes sense if they are associated with the same exponent.

The function vect_s32_add_prepare() can be used to obtain values for a_exp , b_shr and c_shr based on the input exponents b_exp and c_exp and the input headrooms b_hr and c_hr .

See also:

vect_s32_add_prepare()

Parameters

• a – **[out]** Output vector \bar{a}

- b [in] Input vector \overline{b}
- c [in] Input vector \bar{c}
- length [in] Number of elements in vectors \bar{a} , \bar{b} and \bar{c}
- **b_shr [in]** Right-shift appled to \bar{b}
- c_shr **[in]** Right-shift appled to \bar{c}

Raised if a, b or c is not word-aligned (See Note: Vector Alignment)

Returns

Headroom of the output vector \bar{a} .

Add a scalar to a 32-bit vector.

a[], b[] represent the 32-bit mantissa vectors \bar{a} and \bar{b} respectively. Each must begin at a word-aligned address. This operation can be performed safely in-place on b[].

c is the scalar c to be added to each element of \overline{b} .

length is the number of elements in each of the vectors.

b_shr is the signed arithmetic right-shift applied to each element of \bar{b} .

Operation Performed:

$$\begin{split} b_k' &= sat_{32}(\lfloor b_k \cdot 2^{-b_shr} \rfloor) \\ a_k &\leftarrow sat_{32}(b_k' + c) \\ & \text{for } k \in 0 \dots (length-1) \end{split}$$

Block Floating-Point

If elements of \bar{b} are the mantissas of BFP vector $\bar{b} \cdot 2^{b_exp}$, and c is the mantissa of floating-point value $c \cdot 2^{c_exp}$, then the resulting vector \bar{a} are the mantissas of BFP vector $\bar{a} \cdot 2^{a_exp}$.

In this case, b_shr and c_shr **must** be chosen so that $a_exp = b_exp + b_shr = c_exp + c_shr$. Adding or subtracting mantissas only makes sense if they are associated with the same exponent.

The function vect_s32_add_scalar_prepare() can be used to obtain values for a_exp , b_shr and c_shr based on the input exponents b_exp and c_exp and the input headrooms b_hr and c_hr .

Note that c_shr is an output of $vect_s32_add_scalar_prepare()$, but is not a parameter to this function. The c_shr produced by $vect_s32_add_scalar_prepare()$ is to be applied by the user, and the result passed as input c.

See also:

vect_s32_add_scalar_prepare()

Parameters

• a – **[out]** Output vector \bar{a}



- b [in] Input vector \overline{b}
- c **[in]** Input scalar c
- length [in] Number of elements in vectors \bar{a} and \bar{b}
- $b_{shr} [in]$ Right-shift appled to \bar{b}

Raised if a or b is not word-aligned (See Note: Vector Alignment)

Returns

Headroom of the output vector \bar{a} .

unsigned vect_s32_argmax(const int32_t b[], const unsigned length)

Obtain the array index of the maximum element of a 32-bit vector.

b[] represents the 32-bit input vector \overline{b} . It must begin at a word-aligned address.

length is the number of elements in \bar{b} .

Operation Performed:

 $a \leftarrow argmax_k\{b_k\}$ for $k \in 0 \dots (length - 1)$

Parameters

- ъ **[in]** Input vector \bar{b}
- length **[in]** Number of elemetns in \bar{b}

Throws ET_LOAD_STORE

Raised if b is not word-aligned (See Note: Vector Alignment)

Returns

a, the index of the maximum element of vector \bar{b} . If there is a tie for the maximum value, the lowest tying index is returned.

unsigned vect_s32_argmin(const int32_t b[], const unsigned length)

Obtain the array index of the minimum element of a 32-bit vector.

b[] represents the 32-bit input vector \overline{b} . It must begin at a word-aligned address.

length is the number of elements in \bar{b} .

Operation Performed:

$$a \leftarrow argmin_k\{b_k\}$$

for $k \in 0 \dots (length - 1)$

Parameters

- ъ **[in]** Input vector \bar{b}
- length [in] Number of elemetns in \bar{b}

Throws ET_LOAD_STORE

Raised if b is not word-aligned (See Note: Vector Alignment)

Returns

a, the index of the minimum element of vector \overline{b} . If there is a tie for the minimum value, the lowest tying index is returned.

headroom_t vect_s32_clip(int32_t a[], const int32_t b[], const unsigned length, const int32_t

lower_bound, const int32_t upper_bound, const *right_shift_t* b_shr)

Clamp the elements of a 32-bit vector to a specified range.

a[] and b[] represent the 32-bit vectors \bar{a} and \bar{b} respectively. Each must begin at a word-aligned address. This operation can be performed safely in-place on b[].

length is the number of elements in each of the vectors.

lower_bound and upper_bound are the lower and upper bounds of the clipping range respectively. These bounds are checked for each element of \bar{b} only after **b_shr** is applied.

b_shr is the signed arithmetic right-shift applied to elements of \bar{b} before being compared to the upper and lower bounds.

If \bar{b} are the mantissas for a BFP vector $\bar{b} \cdot 2^{b_exp}$, then the exponent a_exp of the output BFP vector $\bar{a} \cdot 2^{a_exp}$ is given by $a_exp = b_exp + b_shr$.

Operation Performed:

$$\begin{split} b_k' &\leftarrow sat_{32}(\lfloor b_k \cdot 2^{-b_shr} \rfloor) \\ a_k &\leftarrow \begin{cases} lower_bound & b_k' \leq lower_bound \\ & upper_bound \\ b_k' \geq upper_bound \\ & b_k' \\ otherwise \\ & \text{for } k \in 0 \dots (length-1) \end{split}$$

Block Floating-Point

If \bar{b} are the mantissas of BFP vector $\bar{b} \cdot 2^{b_exp}$, then the output vector \bar{a} are the mantissas of BFP vector $\bar{a} \cdot 2^{a_exp}$, where $a_exp = b_exp + b_shr$.

Parameters

- a **[out]** Output vector \bar{a}
- b [in] Input vector \overline{b}
- length [in] Number of elements in vectors \bar{a} and \bar{b}
- lower_bound [in] Lower bound of clipping range
- upper_bound [in] Upper bound of clipping range
- $b_shr [in]$ Arithmetic right-shift applied to elements of \bar{b} prior to clipping

Throws ET_LOAD_STORE

Raised if a or b is not word-aligned (See Note: Vector Alignment)

Returns

Headroom of output vector \bar{a}

Compute the inner product between two 32-bit vectors.

b[] and c[] represent the 32-bit mantissa vectors \bar{b} and \bar{c} respectively. Each must begin at a wordaligned address.

length is the number of elements in each of the vectors.

b_shr and c_shr are the signed arithmetic right-shifts applied to each element of \bar{b} and \bar{c} respectively.

Operation Performed:

$$b'_{k} \leftarrow sat_{32}(\lfloor b_{k} \cdot 2^{-b_shr} \rfloor)$$

$$c'_{k} \leftarrow sat_{32}(\lfloor c_{k} \cdot 2^{-c_shr} \rfloor)$$

$$a \leftarrow \sum_{k=0}^{length-1} (round(b'_{k} \cdot c'_{k} \cdot 2^{-30}))$$
where *a* is returned

Block Floating-Point

If \bar{b} and \bar{c} are the mantissas of the BFP vectors $\bar{b} \cdot 2^{b_exp}$ and $\bar{c} \cdot 2^{c_exp}$, then result a is the 64-bit mantissa of the result $a \cdot 2^{a_exp}$, where $a_exp = b_exp + c_exp + b_shr + c_shr + 30$.

If needed, the bit-depth of *a* can then be reduced to 32 bits to get a new result $a' \cdot 2^{a_exp'}$ where $a' = a \cdot 2^{-a_shr}$ and $a_exp' = a_exp + a_shr$.

The function vect_s32_dot_prepare() can be used to obtain values for a_exp , b_shr and c_shr based on the input exponents b_exp and c_exp and the input headrooms b_hr and c_hr .

Additional Details

The 30-bit rounding right-shift applied to each of the 64-bit products $b_k \cdot c_k$ is a feature of the hardware and cannot be avoided. As such, if the input vectors \overline{b} and \overline{c} together have too much headroom (i.e. b_hr+c_hr), the sum may effectively vanish. To avoid this situation, negative values of b_shr and c_shr may be used (with the stipulation that $b_shr \ge -b_hr$ and $c_shr \ge -c_hr$ if saturation of b'_k and c'_k is to be avoided). The less headroom b'_k and c'_k have, the greater the precision of the final result.

Internally, each product $(b'_k \cdot c'_k \cdot 2^{-30})$ accumulates into one of eight 40-bit accumulators (which are all used simultaneously) which apply symmetric 40-bit saturation logic (with bounds $\approx 2^{39}$) with each value added. The saturating arithmetic employed is *not associative* and no indication is given if saturation occurs at an intermediate step. To avoid satuation errors, length should be no greater than $2^{10+b_hr+c_hr}$, where b_hr and c_hr are the headroom of \bar{b} and \bar{c} respectively.

If the caller's mantissa vectors are longer than that, the full inner product can be found by calling this function multiple times for partial inner products on sub-sequences of the input vectors, and adding the results in user code.

In many situations the caller may have a priori knowledge that saturation is impossible (or very nearly so), in which case this guideline may be disregarded. However, such situations are

application-specific and are well beyond the scope of this documentation, and as such are left to the user's discretion.

Parameters

- ь **[in]** Input vector \bar{b}
- c [in] Input vector \bar{c}
- length [in] Number of elements in vectors \bar{b} and \bar{c}
- **b_shr [in]** Right-shift appled to \bar{b}
- c_shr **[in]** Right-shift appled to \bar{c}

Throws ET_LOAD_STORE

Raised if b or c is not word-aligned (See Note: Vector Alignment)

Returns

The inner product of vectors \bar{b} and \bar{c} , scaled as indicated above.

int64_t vect_s32_energy(const int32_t b[], const unsigned length, const *right_shift_t* b_shr) Calculate the energy (sum of squares of elements) of a 32-bit vector.

b[] represents the 32-bit mantissa vector \overline{b} . b[] must begin at a word-aligned address.

length is the number of elements in \bar{b} .

b_shr is the signed arithmetic right-shift applied to elements of \bar{b} .

Operation Performed:

$$b'_k \leftarrow sat_{32}(\lfloor b_k \cdot 2^{-b_shr} \rfloor)$$
$$a \leftarrow \sum_{k=0}^{length-1} round((b'_k)^2 \cdot 2^{-30})$$

Block Floating-Point

If \bar{b} are the mantissas of the BFP vector $\bar{b} \cdot 2^{b_exp}$, then floating-point result is $a \cdot 2^{a_exp}$, where the 64-bit mantissa a is returned by this function, and $a_exp = 30 + 2 \cdot (b_exp + b_shr)$.

The function vect_s32_energy_prepare() can be used to obtain values for a_exp , b_shr and c_shr based on the input exponents b_exp and c_exp and the input headrooms b_hr and c_hr .

Additional Details

The 30-bit rounding right-shift applied to each element of the 64-bit products $(b'_k)^2$ is a feature of the hardware and cannot be avoided. As such, if the input vector \bar{b} has too much headroom (i.e. $2 \cdot b_h r$), the sum may effectively vanish. To avoid this situation, negative values of $\mathbf{b}_{-}\mathbf{shr}$ may be used (with the stipulation that $b_{-}shr \geq -b_{-}hr$ if satuartion of b'_k is to be avoided). The less headroom b'_k has, the greater the precision of the final result.

Internally, each product $(b'_k)^2 \cdot 2^{-30}$ accumulates into one of eight 40-bit accumulators (which are all used simultaneously) which apply symmetric 40-bit saturation logic (with bounds $\approx 2^{39}$)

with each value added. The saturating arithmetic employed is *not associative* and no indication is given if saturation occurs at an intermediate step. To avoid saturation errors, length should be no greater than $2^{10+2 \cdot b_{-}hr}$, where $b_{-}hr$ is the headroom of \bar{b} .

If the caller's mantissa vector is longer than that, the full result can be found by calling this function multiple times for partial results on sub-sequences of the input, and adding the results in user code.

In many situations the caller may have *a priori* knowledge that saturation is impossible (or very nearly so), in which case this guideline may be disregarded. However, such situations are application-specific and are well beyond the scope of this documentation, and as such are left to the user's discretion.

Parameters

- ъ **[in]** Input vector \bar{b}
- length **[in]** Number of elements in \bar{b}
- $b_{shr} [in]$ Right-shift appled to \overline{b}

Throws ET_LOAD_STORE

Raised if b is not word-aligned (See Note: Vector Alignment)

Returns

64-bit mantissa of vector \bar{b} 's energy

headroom_t vect_s32_headroom(const int32_t x[], const unsigned length)

Calculate the headroom of a 32-bit vector.

The headroom of an N-bit integer is the number of bits that the integer's value may be left-shifted without any information being lost. Equivalently, it is one less than the number of leading sign bits.

The headroom of an int32_t array is the minimum of the headroom of each of its int32_t elements.

This function efficiently traverses the elements of a [] to determine its headroom.

x[] represents the 32-bit vector \bar{x} . x[] must begin at a word-aligned address.

length is the number of elements in x[].

Operation Performed:

 $min\{HR_{32}(x_0), HR_{32}(x_1), ..., HR_{32}(x_{length-1})\}$

See also:

vect_s16_headroom, vect_complex_s16_headroom, vect_complex_s32_headroom

Parameters

- + x [in] Input vector \bar{x}
- length [in] The number of elements in x[]

Throws ET_LOAD_STORE

Raised if x is not word-aligned (See Note: Vector Alignment)

Returns

Headroom of vector $\bar{\boldsymbol{x}}$

headroom_t vect_s32_inverse(int32_t a[], const int32_t b[], const unsigned length, const unsigned scale) Compute the inverse of elements of a 32-bit vector.

a[] and b[] represent the 32-bit mantissa vectors \bar{a} and \bar{b} respectively. Each vector must begin at a word-aligned address. This operation can be performed safely in-place on b[].

length is the number of elements in each of the vectors.

scale is a scaling parameter used to maximize the precision of the result.

Operation Performed:

$$a_k \leftarrow \lfloor \frac{2^{scale}}{b_k} \rfloor$$
 for $k \in 0 \dots (length - 1)$

Block Floating-Point

If \bar{b} are the mantissas of BFP vector $\bar{b} \cdot 2^{b_exp}$, then the resulting vector \bar{a} are the mantissas of BFP vector $\bar{a} \cdot 2^{a_exp}$, where $a_exp = scale - b_exp$.

The function vect_s32_inverse_prepare() can be used to obtain values for a_exp and scale.

See also:

vect_s32_inverse_prepare

Parameters

- a **[out]** Output vector \bar{a}
- b **[in]** Input vector \overline{b}
- length [in] Number of elements in vectors \bar{a} and \bar{b}
- scale [in] Scale factor applied to dividend when computing inverse

Throws ET_LOAD_STORE

Raised if a or b is not word-aligned (See Note: Vector Alignment)

Returns

Headroom of output vector $\bar{\boldsymbol{a}}$

int32_t vect_s32_max(const int32_t b[], const unsigned length)

Find the maximum value in a 32-bit vector.

b[] represents the 32-bit vector \overline{b} . It must begin at a word-aligned address.

length is the number of elements in \bar{b} .

Operation Performed:

 $max\{x_0, x_1, ..., x_{length-1}\}$

Block Floating-Point

If \bar{b} are the mantissas of BFP vector $\bar{b} \cdot 2^{b_exp}$, then the returned value a is the 32-bit mantissa of floating-point value $a \cdot 2^{a_exp}$, where $a_exp = b_exp$.

Parameters

- ъ **[in]** Input vector \bar{b}
- length **[in]** Number of elements in \bar{b}

Throws ET_LOAD_STORE

Raised if b is not word-aligned (See Note: Vector Alignment)

Returns

Maximum value from \bar{b}

headroom_t vect_s32_max_elementwise(int32_t a[], const int32_t b[], const int32_t c[], const unsigned length, const right_shift_t b_shr, const right_shift_t c_shr)

Get the element-wise maximum of two 32-bit vectors.

a[], b[] and c[] represent the 32-bit mantissa vectors \bar{a} , \bar{b} and \bar{c} respectively. Each must begin at a word-aligned address. This operation can be performed safely in-place on b[], but *not* on c[].

length is the number of elements in each of the vectors.

b_shr and **c_shr** are the signed arithmetic right-shifts applied to each element of \bar{b} and \bar{c} respectively.

Operation Performed:

$$b'_{k} \leftarrow sat_{32}(\lfloor b_{k} \cdot 2^{-b_shr} \rfloor)$$

$$c'_{k} \leftarrow sat_{32}(\lfloor c_{k} \cdot 2^{-c_shr} \rfloor)$$

$$a_{k} \leftarrow max(b'_{k}, c'_{k})$$

for $k \in 0 \dots (length - 1)$

Block Floating-Point

If \bar{b} and \bar{c} are the mantissas of BFP vectors $\bar{b} \cdot 2^{b_exp}$ and $\bar{c} \cdot 2^{c_exp}$, then the resulting vector \bar{a} are the mantissas of BFP vector $\bar{a} \cdot 2^{a_exp}$, where $a_exp = b_exp + b_shr = c_exp + c_shr$.

The function vect_2vec_prepare() can be used to obtain values for a_exp , b_shr and c_shr based on the input exponents b_exp and c_exp and the input headrooms b_hr and c_hr .

Warning: For correct operation, this function requires at least 1 bit of headroom in each mantissa vector *after* the shifts have been applied.

Parameters

- a **[out]** Output vector \bar{a}
- ъ **[in]** Input vector \overline{b}
- c [in] Input vector \bar{c}

- length [in] Number of elements in vectors \bar{a} , \bar{b} and \bar{c}
- $b_{shr} [in]$ Right-shift appled to \bar{b}
- c_shr **[in]** Right-shift appled to \bar{c}

Raised if a, b or c is not word-aligned (See Note: Vector Alignment)

Returns

Headroom of vector \bar{a}

int32_t vect_s32_min(const int32_t b[], const unsigned length)

Find the minimum value in a 32-bit vector.

b[] represents the 32-bit vector \overline{b} . It must begin at a word-aligned address.

length is the number of elements in \bar{b} .

Operation Performed:

 $max\{x_0, x_1, ..., x_{length-1}\}$

Block Floating-Point

If \bar{b} are the mantissas of BFP vector $\bar{b} \cdot 2^{b_exp}$, then the returned value a is the 32-bit mantissa of floating-point value $a \cdot 2^{a_exp}$, where $a_exp = b_exp$.

Parameters

- ь **[in]** Input vector \bar{b}
- length **[in]** Number of elements in \bar{b}

Throws ET_LOAD_STORE

Raised if b is not word-aligned (See Note: Vector Alignment)

Returns

Minimum value from \bar{b}

headroom_t vect_s32_min_elementwise(int32_t a[], const int32_t b[], const int32_t c[], const unsigned length, const right_shift_t b_shr, const right_shift_t c_shr)

Get the element-wise minimum of two 32-bit vectors.

a[], b[] and c[] represent the 32-bit mantissa vectors \bar{a} , \bar{b} and \bar{c} respectively. Each must begin at a word-aligned address. This operation can be performed safely in-place on b[], but *not* on c[].

length is the number of elements in each of the vectors.

b_shr and **c_shr** are the signed arithmetic right-shifts applied to each element of \bar{b} and \bar{c} respectively.



 $b'_{k} \leftarrow sat_{32}(\lfloor b_{k} \cdot 2^{-b_shr} \rfloor)$ $c'_{k} \leftarrow sat_{32}(\lfloor c_{k} \cdot 2^{-c_shr} \rfloor)$ $a_{k} \leftarrow min(b'_{k}, c'_{k})$ for $k \in 0 \dots (length - 1)$

Block Floating-Point

If \bar{b} and \bar{c} are the mantissas of BFP vectors $\bar{b} \cdot 2^{b_exp}$ and $\bar{c} \cdot 2^{c_exp}$, then the resulting vector \bar{a} are the mantissas of BFP vector $\bar{a} \cdot 2^{a_exp}$, where $a_exp = b_exp + b_shr = c_exp + c_shr$.

The function vect_2vec_prepare() can be used to obtain values for a_exp , b_shr and c_shr based on the input exponents b_exp and c_exp and the input headrooms b_hr and c_hr .

Warning: For correct operation, this function requires at least 1 bit of headroom in each mantissa vector *after* the shifts have been applied.

Parameters

- a **[out]** Output vector \bar{a}
- ъ **[in]** Input vector \bar{b}
- c [in] Input vector \bar{c}
- length **[in]** Number of elements in vectors \bar{a} , \bar{b} and \bar{c}
- $b_shr [in]$ Right-shift appled to \bar{b}
- $c_{shr} [in]$ Right-shift appled to \bar{c}

Throws ET_LOAD_STORE

Raised if a, b or c is not word-aligned (See Note: Vector Alignment)

Returns

Headroom of vector \bar{a}

headroom_t vect_s32_mul(int32_t a], const int32_t b], const int32_t c], const unsigned length, const right_shift_t b_shr, const right_shift_t c_shr)

Multiply one 32-bit vector element-wise by another.

a[], **b**[] and **c**[] represent the 32-bit mantissa vectors \bar{a} , \bar{b} and \bar{c} respectively. Each must begin at a word-aligned address. This operation can be performed safely in-place on **b**[] or **c**[].

length is the number of elements in each of the vectors.

 b_{shr} and c_{shr} are the signed arithmetic right-shifts applied to each element of \bar{b} and \bar{c} respectively.



$$\begin{split} b'_k &\leftarrow sat_{32}(\lfloor b_k \cdot 2^{-b_shr} \rfloor) \\ c'_k &\leftarrow sat_{32}(\lfloor c_k \cdot 2^{-c_shr} \rfloor) \\ a_k &\leftarrow sat_{32}(round(b'_k \cdot c'_k \cdot 2^{-30})) \\ & \text{for } k \in 0 \dots (length-1) \end{split}$$

Block Floating-Point

If \bar{b} and \bar{c} are the mantissas of BFP vectors $\bar{b} \cdot 2^{b_exp}$ and $\bar{c} \cdot 2^{c_exp}$, then the resulting vector \bar{a} are the mantissas of BFP vector $\bar{a} \cdot 2^{a_exp}$, where $a_exp = b_exp + c_exp + b_shr + c_shr + 30$.

The function vect_s32_mul_prepare() can be used to obtain values for a_exp , b_shr and c_shr based on the input exponents b_exp and c_exp and the input headrooms b_hr and c_hr .

Parameters

- a **[out]** Output vector \bar{a}
- ъ **[in]** Input vector \bar{b}
- c [in] Input vector \bar{c}
- length [in] Number of elements in vectors \bar{a}, \bar{b} and \bar{c}
- $b_shr [in]$ Right-shift appled to \bar{b}
- c_shr **[in]** Right-shift appled to \bar{c}

Throws ET_LOAD_STORE

Raised if a, b or c is not word-aligned (See Note: Vector Alignment)

Returns

Headroom of vector $\bar{\boldsymbol{a}}$

headroom_t vect_s32_macc(int32_t acc[], const int32_t b[], const int32_t c[], const unsigned length, const right_shift_t acc_shr, const right_shift_t b_shr, const right_shift_t c_shr)

Multiply one 32-bit vector element-wise by another, and add the result to an accumulator.

acc[] represents the 32-bit accumulator mantissa vector \bar{a} . Each a_k is acc[k].

b[] and c[] represent the 32-bit input mantissa vectors \overline{b} and \overline{c} , where each b_k is **b**[**k**] and each c_k is c[**k**].

Each of the input vectors must begin at a word-aligned address.

length is the number of elements in each of the vectors.

acc_shr, b_shr and c_shr are the signed arithmetic right-shifts applied to input elements a_k , b_k and c_k .



$$\begin{split} \tilde{b}_k &\leftarrow sat_{32}(b_k \cdot 2^{-b_shr}) \\ \tilde{c}_k &\leftarrow sat_{32}(c_k \cdot 2^{-c_shr}) \\ \tilde{a}_k &\leftarrow sat_{32}(a_k \cdot 2^{-acc_shr}) \\ v_k &\leftarrow round(sat_{32}(\tilde{b}_k \cdot \tilde{c}_k \cdot 2^{-30})) \\ a_k &\leftarrow sat_{32}(\tilde{a}_k + v_k) \\ &\qquad \text{for } k \in 0 \dots (length - 1) \end{split}$$

Block Floating-Point

If inputs \bar{b} and \bar{c} are the mantissas of BFP vectors $\bar{b} \cdot 2^{b_exp}$ and $\bar{c} \cdot 2^{c_exp}$, and input \bar{a} is the accumulator BFP vector $\bar{a} \cdot 2^{a_exp}$, then the output values of \bar{a} have the exponent $2^{a_exp+acc_shr}$.

For accumulation to make sense mathematically, bc_sat must be chosen such that $a_exp + acc_shr = b_exp + c_exp + bc_sat$.

The function vect_complex_s16_macc_prepare() can be used to obtain values for a_exp , acc_shr and bc_sat based on the input exponents a_exp , b_exp and c_exp and the input headrooms a_hr , b_hr and c_hr .

See also:

vect_s32_macc_prepare

Parameters

- acc **[inout]** Accumulator \bar{a}
- b **[in]** Input vector \overline{b}
- c [in] Input vector \bar{c}
- length [in] Number of elements in vectors \bar{a} , \bar{b} and \bar{c}
- acc_shr [in] Signed arithmetic right-shift applied to accumulator elements.
- **b_shr [in]** Signed arithmetic right-shift applied to elements of \bar{b}
- c_shr [in] Signed arithmetic right-shift applied to elements of \bar{c}

Throws ET_LOAD_STORE

Raised if acc, b or c is not word-aligned (See Note: Vector Alignment)

Returns

Headroom of the output vector \bar{a}

headroom_t vect_s32_nmacc(int32_t acc[, const int32_t b[, const int32_t c[, const unsigned length, const right_shift_t acc_shr, const right_shift_t b_shr, const right_shift_t c_shr)

Multiply one 32-bit vector element-wise by another, and subtract the result from an accumulator.

acc[] represents the 32-bit accumulator mantissa vector \bar{a} . Each a_k is acc[k].

b[] and c[] represent the 32-bit input mantissa vectors \overline{b} and \overline{c} , where each b_k is b[k] and each c_k is c[k].

Each of the input vectors must begin at a word-aligned address.

length is the number of elements in each of the vectors.

acc_shr, b_shr and c_shr are the signed arithmetic right-shifts applied to input elements a_k , b_k and c_k .

Operation Performed:

$$\begin{split} \tilde{b}_k &\leftarrow sat_{32}(b_k \cdot 2^{-b_shr}) \\ \tilde{c}_k &\leftarrow sat_{32}(c_k \cdot 2^{-c_shr}) \\ \tilde{a}_k &\leftarrow sat_{32}(a_k \cdot 2^{-acc_shr}) \\ v_k &\leftarrow round(sat_{32}(\tilde{b}_k \cdot \tilde{c}_k \cdot 2^{-30})) \\ a_k &\leftarrow sat_{32}(\tilde{a}_k - v_k) \\ \text{for } k \in 0 \dots (length - 1) \end{split}$$

Block Floating-Point

If inputs \bar{b} and \bar{c} are the mantissas of BFP vectors $\bar{b} \cdot 2^{b_exp}$ and $\bar{c} \cdot 2^{c_exp}$, and input \bar{a} is the accumulator BFP vector $\bar{a} \cdot 2^{a_exp}$, then the output values of \bar{a} have the exponent $2^{a_exp+acc_shr}$.

For accumulation to make sense mathematically, bc_sat must be chosen such that $a_exp + acc_shr = b_exp + c_exp + bc_sat$.

The function vect_complex_s16_macc_prepare() can be used to obtain values for a_exp , acc_shr and bc_sat based on the input exponents a_exp , b_exp and c_exp and the input headrooms a_hr , b_hr and c_hr .

See also:

vect_s32_nmacc_prepare

Parameters

- acc **[inout]** Accumulator \bar{a}
- b **[in]** Input vector \overline{b}
- c [in] Input vector \bar{c}
- length [in] Number of elements in vectors \bar{a} , \bar{b} and \bar{c}
- acc_shr [in] Signed arithmetic right-shift applied to accumulator elements.
- b_{shr} [in] Signed arithmetic right-shift applied to elements of \bar{b}
- c_shr [in] Signed arithmetic right-shift applied to elements of \bar{c}

Throws ET_LOAD_STORE

Raised if acc, b or c is not word-aligned (See Note: Vector Alignment)

Returns

Headroom of the output vector $\bar{\boldsymbol{a}}$

headroom_t vect_s32_rect(int32_t a], const int32_t b], const unsigned length)
Rectify the elements of a 32-bit vector.

a[] and b[] represent the 32-bit mantissa vectors \bar{a} and \bar{b} respectively. Each must begin at a wordaligned address. This operation can be performed safely in-place on b[].

length is the number of elements in each of the vectors.

Operation Performed:

$$a_k \leftarrow \begin{cases} b_k & b_k > 0\\ & 0\\ b_k \le 0\\ \text{for } k \in 0 \dots (length - 1) \end{cases}$$

Block Floating-Point

If \bar{b} are the mantissas of BFP vector $\bar{b} \cdot 2^{b_exp}$, then the output vector \bar{a} are the mantissas of BFP vector $\bar{a} \cdot 2^{a_exp}$, where $a_exp = b_exp$.

Parameters

- a **[out]** Output vector \bar{a}
- ь **[in]** Input vector \bar{b}
- length [in] Number of elements in vectors \bar{a} and \bar{b}

Throws ET_LOAD_STORE

Raised if a or b is not word-aligned (See Note: Vector Alignment)

Returns

Headroom of the output vector \bar{a}

headroom_t vect_s32_scale(int32_t a], const int32_t b], const unsigned length, const int32_t c, const right_shift_t b_shr, const right_shift_t c_shr)

Multiply a 32-bit vector by a scalar.

a[] and b[]represent the 32-bit mantissa vectors \bar{a} and \bar{b} respectively. Each must begin at a wordaligned address. This operation can be performed safely in-place on b[].

length is the number of elements in each of the vectors.

c is the 32-bit scalar c by which each element of \bar{b} is multiplied.

<code>b_shr</code> and <code>c_shr</code> are the signed arithmetic right-shifts applied to each element of \bar{b} and to c.

Operation Performed:

 $b'_k \leftarrow sat_{32}(\lfloor b_k \cdot 2^{-b_shr} \rfloor)$ $a_k \leftarrow sat_{32}(round(c \cdot b'_k \cdot 2^{-30}))$ for $k \in 0 \dots (length - 1)$



Block Floating-Point

If \bar{b} are the mantissas of a BFP vector $\bar{b} \cdot 2^{b_exp}$ and c is the mantissa of floating-point value $c \cdot 2^{c_exp}$, then the resulting vector \bar{a} are the mantissas of BFP vector $\bar{a} \cdot 2^{a_exp}$, where $a_exp = b_exp + c_exp + b_shr + c_shr + 30$.

The function vect_s32_scale_prepare() can be used to obtain values for a_exp , b_shr and c_shr based on the input exponents b_exp and c_exp and the input headrooms b_hr and c_hr .

See also:

vect_s32_scale_prepare

Parameters

- a **[out]** Output vector \bar{a}
- ь **[in]** Input vector \bar{b}
- length [in] Number of elements in vectors \bar{a} and \bar{b}
- c [in] Scalar to be multiplied by elements of \bar{b}
- **b_shr [in]** Right-shift appled to \bar{b}
- c_shr **[in]** Right-shift applied to c

Throws ET_LOAD_STORE

Raised if a or b is not word-aligned (See Note: Vector Alignment)

Returns

Headroom of output vector \bar{a}

void vect_s32_set(int32_t a[], const int32_t b, const unsigned length)

Set all elements of a 32-bit vector to the specified value.

a[] represents the 32-bit output vector \bar{a} . a[] must begin at a word-aligned address.

b is the new value to set each element of \bar{a} to.

Operation Performed:

 $a_k \leftarrow b$ for $k \in 0 \dots (length - 1)$

Block Floating-Point

If *b* is the mantissa of floating-point value $b \cdot 2^{b_exp}$, then the output vector \bar{a} are the mantissas of BFP vector $\bar{a} \cdot 2^{a_exp}$, where $a_exp = b_exp$.

Parameters

- + a **[out]** Output vector \bar{a}
- ь [in] New value for the elements of \bar{a}

• length – **[in]** Number of elements in \bar{a}

Throws ET_LOAD_STORE

Raised if a is not word-aligned (See Note: Vector Alignment)

headroom_t vect_s32_sh1(int32_t a[], const int32_t b[], const unsigned length, const left_shift_t b_shl) Left-shift the elements of a 32-bit vector by a specified number of bits.

a[] and b[] represent the 32-bit vectors \bar{a} and \bar{b} respectively. Each must begin at a word-aligned address. This operation can be performed safely in-place on b[].

length is the number of elements in vectors \bar{a} and \bar{b} .

b_shl is the signed arithmetic left-shift applied to each element of \bar{b} .

Operation Performed:

 $a_k \leftarrow sat_{32}(\lfloor b_k \cdot 2^{b_shl} \rfloor)$ for $k \in 0 \dots (length - 1)$

Block Floating-Point

If \bar{b} are the mantissas of a BFP vector $\bar{b} \cdot 2^{b_exp}$, then the resulting vector \bar{a} are the mantissas of BFP vector $\bar{a} \cdot 2^{a_exp}$, where $\bar{a} = \bar{b} \cdot 2^{b_shl}$ and $a_exp = b_exp$.

Parameters

- a **[out]** Output vector \bar{a}
- b [in] Input vector \overline{b}
- length **[in]** Number of elements in vectors \bar{a} and \bar{b}
- $b_{shl} [in]$ Arithmetic left-shift applied to elements of \bar{b}

Throws ET_LOAD_STORE

Raised if a or b is not word-aligned (See Note: Vector Alignment)

Returns

Headroom of output vector \bar{a}

headroom_t vect_s32_shr(int32_t a[], const int32_t b[], const unsigned length, const right_shift_t b_shr)
Right-shift the elements of a 32-bit vector by a specified number of bits.

a[] and b[] represent the 32-bit vectors \bar{a} and \bar{b} respectively. Each must begin at a word-aligned address. This operation can be performed safely in-place on b[].

length is the number of elements in vectors \bar{a} and \bar{b} .

b_shr is the signed arithmetic right-shift applied to each element of \bar{b} .

Operation Performed:

 $a_k \leftarrow sat_{32}(\lfloor b_k \cdot 2^{-b_shr} \rfloor)$ for $k \in 0 \dots (length - 1)$

Block Floating-Point

If \bar{b} are the mantissas of a BFP vector $\bar{b} \cdot 2^{b_exp}$, then the resulting vector \bar{a} are the mantissas of BFP vector $\bar{a} \cdot 2^{a_exp}$, where $\bar{a} = \bar{b} \cdot 2^{-b_shr}$ and $a_exp = b_exp$.

Parameters

- a **[out]** Output vector \bar{a}
- ъ **[in]** Input vector \overline{b}
- length [in] Number of elements in vectors \bar{a} and \bar{b}
- b_{shr} [in] Arithmetic right-shift applied to elements of \bar{b}

Throws ET_LOAD_STORE

Raised if a or b is not word-aligned (See Note: Vector Alignment)

Returns

Headroom of output vector \bar{a}

Compute the square root of elements of a 32-bit vector.

a[] and b[] represent the 32-bit mantissa vectors \bar{a} and \bar{b} respectively. Each vector must begin at a word-aligned address. This operation can be performed safely in-place on b[].

length is the number of elements in each of the vectors.

b_shr is the signed arithmetic right-shift applied to elements of \bar{b} .

depth is the number of most significant bits to calculate of each a_k . For example, a depth value of 8 will only compute the 8 most significant byte of the result, with the remaining 3 bytes as 0. The maximum value for this parameter is VECT_SQRT_S32_MAX_DEPTH (31). The time cost of this operation is approximately proportional to the number of bits computed.

Operation Performed:

$$b'_{k} \leftarrow sat_{32}(\lfloor b_{k} \cdot 2^{-b_shr} \rfloor)$$
$$a_{k} \leftarrow \sqrt{b'_{k}}$$
for $k \in 0 \dots (length - 1)$

where sqrt() computes the first depth bits of the square root.

Block Floating-Point

If \bar{b} are the mantissas of BFP vector $\bar{b} \cdot 2^{b_exp}$, then the resulting vector \bar{a} are the mantissas of BFP vector $\bar{a} \cdot 2^{a_exp}$, where $a_exp = (b_exp + b_shr - 30)/2$.

Note that because exponents must be integers, that means $b_{exp} + b_{shr}$ must be even.

The function vect_s32_sqrt_prepare() can be used to obtain values for a_exp and b_shr based on the input exponent b_exp and headroom b_hr .

Parameters

- a **[out]** Output vector \bar{a}
- **b [in]** Input vector \overline{b}
- length [in] Number of elements in vectors \bar{a} and \bar{b}
- $b_shr [in]$ Right-shift appled to \bar{b}
- depth [in] Number of bits of each output value to compute

Throws ET_LOAD_STORE

Raised if a or b is not word-aligned (See Note: Vector Alignment)

Returns

Headroom of output vector \bar{a}

headroom_t vect_s32_sub(int32_t a[], const int32_t b[], const int32_t c[], const unsigned length, const right_shift_t b_shr, const right_shift_t c_shr)

Subtract one 32-bit vector from another.

a[], b[] and c[] represent the 32-bit mantissa vectors \bar{a} , \bar{b} and \bar{c} respectively. Each must begin at a word-aligned address. This operation can be performed safely in-place on b[] or c[].

length is the number of elements in each of the vectors.

b_shr and **c_shr** are the signed arithmetic right-shifts applied to each element of \overline{b} and \overline{c} respectively.

Operation Performed:

 $b'_{k} = sat_{32}(\lfloor b_{k} \cdot 2^{-b_shr} \rfloor)$ $c'_{k} = sat_{32}(\lfloor c_{k} \cdot 2^{-c_shr} \rfloor)$ $a_{k} \leftarrow sat_{32}(b'_{k} - c'_{k})$ for $k \in 0 \dots (length - 1)$

Block Floating-Point

If \bar{b} and \bar{c} are the mantissas of BFP vectors $\bar{b} \cdot 2^{b_exp}$ and $\bar{c} \cdot 2^{c_exp}$, then the resulting vector \bar{a} are the mantissas of BFP vector $\bar{a} \cdot 2^{a_exp}$.

In this case, b_shr and c_shr **must** be chosen so that $a_exp = b_exp + b_shr = c_exp + c_shr$. Adding or subtracting mantissas only makes sense if they are associated with the same exponent.

The function vect_s32_sub_prepare() can be used to obtain values for a_exp , b_shr and * c_shr based on the input exponents b_exp and c_exp and the input headrooms b_hr and c_hr .

See also:

vect_s32_sub_prepare

Parameters

- a **[out]** Output vector \bar{a}
- ъ **[in]** Input vector \overline{b}

- c **[in]** Input vector \bar{c}
- length **[in]** Number of elements in vectors \bar{a} , \bar{b} and \bar{c}
- $b_shr [in]$ Right-shift appled to \bar{b}
- c_shr **[in]** Right-shift appled to \bar{c}

Throws ET_LOAD_STORE

Raised if a, b or c is not word-aligned (See Note: Vector Alignment)

Returns

Headroom of output vector \bar{a}

int64_t vect_s32_sum(const int32_t b[], const unsigned length)

Sum the elements of a 32-bit vector.

b[] represents the 32-bit mantissa vector \overline{b} . b[] must begin at a word-aligned address.

length is the number of elements in \bar{b} .

Operation Performed:

$$a \leftarrow \sum_{k=0}^{length-1} b_k$$

Block Floating-Point

If \bar{b} are the mantissas of BFP vector $\bar{b} \cdot 2^{b_exp}$, then the returned value a is the 64-bit mantissa of floating-point value $a \cdot 2^{a_exp}$, where $a_exp = b_exp$.

Additional Details

Internally, each element accumulates into one of eight 40-bit accumulators (which are all used simultaneously) which apply symmetric 40-bit saturation logic (with bounds $\approx 2^{39}$) with each value added. The saturating arithmetic employed is *not associative* and no indication is given if saturation occurs at an intermediate step. To avoid the possibility of saturation errors, length should be no greater than $2^{11+b_{-}hr}$, where $b_{-}hr$ is the headroom of \overline{b} .

If the caller's mantissa vector is longer than that, the full result can be found by calling this function multiple times for partial results on sub-sequences of the input, and adding the results in user code.

In many situations the caller may have *a priori* knowledge that saturation is impossible (or very nearly so), in which case this guideline may be disregarded. However, such situations are application-specific and are well beyond the scope of this documentation, and as such are left to the user's discretion.

Parameters

- ъ **[in]** Input vector \bar{b}
- length [in] Number of elements in vector \bar{b}

Throws ET_LOAD_STORE

Raised if b is not word-aligned (See Note: Vector Alignment)

Returns

64-bit mantissa of the sum, a.

void vect_s32_zip(complex_s32_t a[], const int32_t b[], const int32_t c[], const unsigned length, const right_shift_t b_shr, const right_shift_t c_shr)

Interleave the elements of two vectors into a single vector.

Elements of 32-bit input vectors \bar{b} and \bar{c} are interleaved into 32-bit output vector \bar{a} . Each element of \bar{b} has a right-shift of b_shr applied, and each element of \bar{c} has a right-shift of c_shr applied.

Alternatively (and equivalently), this function can be conceived of as taking two real vectors \bar{b} and \bar{c} and forming a new complex vector \bar{a} where $\bar{a} = \bar{b} + i \cdot \bar{c}$.

If vectors \overline{b} and \overline{c} each have N elements, then the resulting \overline{a} will have either $2N \text{ int} 32_t$ elements or (equivalently) $N \text{ complex_s32_t}$ elements (and must have space for such).

Each element b_k of \bar{b} will end up as end up as element a_{2k} of \bar{a} (with the bit-shift applied). Each element c_k will end up as element a_{2k+1} of \bar{a} .

a[] is the output vector \bar{a} .

b[] and c[] are the input vectors \overline{b} and \overline{c} respectively.

a, b and c must each begin at a double word-aligned (8 byte) address. (see DWORD_ALIGNED).

length is the number N of int32_t elements in \bar{b} and \bar{c} .

b_shr is the signed arithmetic right-shift applied to elements of \bar{b} .

c_shr is the signed arithmetic right-shift applied to elements of \bar{c} .

Operation Performed:

 $Rea_k \leftarrow sat_{32}(b_k \cdot 2^{-b_shr})$ $Ima_k \leftarrow sat_{32}(c_k \cdot 2^{-c_shr})$ for $k \in 0 \dots (N-1)$

Parameters

- a **[out]** Output vector \bar{a}
- $\mathbf{b} [in]$ Input vector \overline{b}
- c [in] Input vector \bar{c}
- length **[in]** Number of elements N in vectors \bar{a} , \bar{b} and \bar{c}
- b_{shr} [in] Signed arithmetic right-shift applied to elements of \bar{b}
- c_shr [in] Signed arithmetic right-shift applied to elements of \bar{c}

Throws ET_LOAD_STORE

Raised if a, b or c is not double word-aligned (See Note: Vector Alignment)

void vect_s32_unzip(int32_t a[], int32_t b[], const complex_s32_t c[], const unsigned length)

Deinterleave the real and imaginary parts of a complex 32-bit vector into two separate vectors.

Complex 32-bit input vector \bar{c} has its real and imaginary parts (which correspond to the even and oddindexed elements, if reinterpreted as an int32_t array) split apart to create real 32-bit output vectors \bar{a} and \bar{b} , such that $\bar{a} = Re\bar{c}$ and $\bar{b} = Im\bar{c}$.

a[] and b[] are the real output vectors \bar{a} and \bar{b} which receive the real and imaginary parts respectively of \bar{c} . a and b must each begin at a word-aligned address.

c[] is the complex input vector \bar{c} . c must begin at a double word-aligned address.

length is the number N of int32_t elements in \bar{a} and \bar{b} and the number of complex_s32_t in \bar{c} .

Operation Performed:

$$\begin{split} a_k &= Re\{c_k\}\\ b_k &= Im\{c_k\}\\ & \text{for } k \in 0 \dots (N-1) \end{split}$$

Parameters

- a **[out]** Output vector \bar{a}
- **b [out]** Output vector \overline{b}
- c [in] Input vector \bar{c}
- length [in] The number of elements N in vectors \bar{a}, \bar{b} and \bar{c}

Throws ET_LOAD_STORE

Raised if a or b is not word-aligned (See Note: Vector Alignment)

Throws ET_LOAD_STORE

Raised if c is not double word-aligned (See Note: Vector Alignment)

Convolve a 32-bit vector with a short kernel.

32-bit input vector \bar{x} is convolved with a short fixed-point kernel \bar{b} to produce 32-bit output vector \bar{y} . In other words, this function applies the *K*th-order FIR filter with coefficients given by \bar{b} to the input signal \bar{x} . The convolution is "valid" in the sense that no output elements are emitted where the filter taps extend beyond the bounds of the input vector, resulting in an output vector \bar{y} with fewer elements.

The maximum filter order K supported by this function is 7.

y[] is the output vector \bar{y} . If input \bar{x} has N elements, and the filter has K elements, then \bar{y} has N - 2P elements, where $P = \lfloor K/2 \rfloor$.

x[] is the input vector \bar{x} with length N.

b_q30[] is the vector \overline{b} of filter coefficients. The coefficients of \overline{b} are encoded in a Q2.30 fixed-point format. The effective value of the *i*th coefficient is then $b_i \cdot 2^{-30}$.

x_length is the length N of \bar{x} in elements.

b_length is the length K of \overline{b} in elements (i.e. the number of filter taps). **b_length** must be one of $\{1,3,5,7\}$.

$$y_k \leftarrow \sum_{l=0}^{K-1} (x_{(k+l)} \cdot b_l \cdot 2^{-30})$$

for $k \in 0 \dots (N-2P)$
where $P = \lfloor K/2 \rfloor$

Additional Details

To avoid the possibility of saturating any output elements, \bar{b} may be constrained such that $\sum_{i=0}^{K-1} |b_i| \le 2^{30}$.

This operation can be applied safely in-place on x[].

Parameters

- y [out] Output vector \bar{y}
- x [in] Input vector \bar{x}
- $b_q30 [in]$ Filter coefficient vector \bar{b}
- x_length [in] The number of elements N in vector \bar{x}
- <code>b_length</code> **[in]** The number of elements K in \bar{b}

Throws ET_LOAD_STORE

Raised if x or y or b_q30 is not word-aligned (See Note: Vector Alignment)

Convolve a 32-bit vector with a short kernel.

32-bit input vector \bar{x} is convolved with a short fixed-point kernel \bar{b} to produce 32-bit output vector \bar{y} . In other words, this function applies the *K*th-order FIR filter with coefficients given by \bar{b} to the input signal \bar{x} . The convolution mode is "same" in that the input vector is effectively padded such that the input and output vectors are the same length. The padding behavior is one of those given by *pad_mode_e*.

The maximum filter order K supported by this function is 7.

y[] and x[] are the output and input vectors \bar{y} and \bar{x} respectively.

b_q30[] is the vector \overline{b} of filter coefficients. The coefficients of \overline{b} are encoded in a Q2.30 fixed-point format. The effective value of the *i*th coefficient is then $b_i \cdot 2^{-30}$.

x_length is the length N of \bar{x} and \bar{y} in elements.

b_length is the length K of \overline{b} in elements (i.e. the number of filter taps). **b_length** must be one of $\{1,3,5,7\}$.

padding_mode is one of the values from the pad_mode_e enumeration. The padding mode indicates the filter input values for filter taps that have extended beyond the bounds of the input vector \bar{x} . See pad_mode_e for a list of supported padding modes and associated behaviors.



$$\begin{split} \tilde{x}_i &= \begin{cases} \text{determined by padding mode} & i < 0\\ \text{determined by padding mode} & i \geq N\\ x_i & otherwise \end{cases} \\ y_k \leftarrow \sum_{l=0}^{K-1} (\tilde{x}_{(k+l-P)} \cdot b_l \cdot 2^{-30})\\ \text{for } k \in 0 \dots (N-2P)\\ \text{where } P &= \lfloor K/2 \rfloor \end{split}$$

Additional Details

To avoid the possibility of saturating any output elements, \bar{b} may be constrained such that $\sum_{i=0}^{K-1} |b_i| \leq 2^{30}$.

Note: Unlike vect_s32_convolve_valid(), this operation cannot be performed safely in-place on x[]

Parameters

- y [out] Output vector \bar{y}
- $\mathbf{x} [in]$ Input vector \bar{x}
- $b_q30 [in]$ Filter coefficient vector \bar{b}
- $x_length [in]$ The number of elements N in vector \bar{x}
- $b_{length} [in]$ The number of elements K in \bar{b}
- padding_mode [in] The padding mode to be applied at signal boundaries

Throws ET_LOAD_STORE

Raised if x or y or b_q30 is not word-aligned (See Note: Vector Alignment)

void vect_s32_merge_accs(int32_t a[], const split_acc_s32_t b[], const unsigned length)

Merge a vector of split 32-bit accumulators into a vector of int32_t's.

Convert a vector of *split_acc_s32_t* into a vector of *int32_t*. This is useful when a function (e.g. *mat_mul_s8_x_s8_yield_s32*) outputs a vector of accumulators in the XS3 VPU's native split 32-bit format, which has the upper half of each accumulator in the first 32 bytes and the lower half in the following 32 bytes.

This function is most efficient (in terms of cycles/accumulator) when length is a multiple of

a. In any case, length will be rounded up such that a multiple of 16 accumulators will always be merged.

This function can safely merge accumulators in-place.

Parameters

- a **[out]** Output vector of int32_t
- ь [in] Input vector of *split_acc_s32_t*
- length [in] Number of accumulators to merge



Throws ET_LOAD_STORE

Raised if b or a is not word-aligned (See Note: Vector Alignment)

void vect_s32_split_accs(split_acc_s32_t a[], const int32_t b[], const unsigned length)

Split a vector of int32_t's into a vector of *split_acc_s32_t*.

Convert a vector of int32_t into a vector of *split_acc_s32_t*, the native format for the XS3 VPU's 32-bit accumulators. This is useful when a function (e.g. mat_mul_s8_x_s8_yield_s32) takes in a vector of accumulators in that native format.

This function is most efficient (in terms of cycles/accumulator) when length is a multiple of

a. In any case, length will be rounded up such that a multiple of 16 accumulators will always be merged.

This function can safely split accumulators in-place.

Parameters

- a **[out]** Output vector of *split_acc_s32_t*
- ъ [in] Input vector of int32_t
- length [in] Number of accumulators to merge

Throws ET_LOAD_STORE

Raised if b or a is not word-aligned (See Note: Vector Alignment)

void vect_split_acc_s32_shr(split_acc_s32_t a[], const unsigned length, const right_shift_t shr)

Apply a right-shift to the elements of a 32-bit split accumulator vector.

This function may be used in conjunction with *chunk_s16_accumulate()* or *bfp_s16_accumulate()* to avoid saturation of accumulators.

This function updates \bar{a} in-place.

Parameters

- a [inout] Accumulator vector \bar{a}
- length **[in]** Number of elements of \bar{a}
- shr [in] Number of bits to right-shift the elements of \bar{a}

Throws ET_LOAD_STORE

Raised if a is not double-word-aligned (See Note: Vector Alignment)

void vect_q30_power_series(int32_t a[], const q2_30 b[], const int32_t c[], const unsigned term_count, const unsigned length)

Compute a power series sum on a vector of Q2.30 values.

This function is used to compute a power series summation on a vector \overline{b} . \overline{b} contains Q2.30 values. \overline{c} is a vector containing coefficients to be multiplied by powers of \overline{b} , and may have any associated exponent. The output is vector \overline{a} and has the same exponent as \overline{c} .

c[] is an array with shape (term_count, VPU_INT32_EPV), where the second axis contains the same value replicated across all VPU_INT32_EPV elements. That is, c[k][i] = c[k][j] for i and j in 0. . (VPU_INT32_EPV-1). This is for performance reasons. (For the purpose of this explanation, \bar{c} is considered to be single-dimensional, without redundancy.)



$$\begin{split} b_{k,0} &= 2^{30} \\ b_{k,i} &= round\left(\frac{b_{k,i-1} \cdot b_k}{2^{30}}\right) \qquad \text{for } i \in 1..(N-1) \\ a_k &\leftarrow \sum_{i=0}^{N-1} round\left(\frac{b_{k,i} \cdot c_i}{2^{30}}\right) \\ &\quad \text{for } k \in 0..\texttt{length} - 1 \end{split}$$

Parameters

- a **[out]** Output vector \bar{a}
- ъ **[in]** Input vector \overline{b}
- c [in] Coefficient vector \bar{c}
- term_count [in] Number of power series terms, N
- length [in] Number of elements in vectors \bar{a} and \bar{b}

void vect_float_s32_log_base(q8_24 a]], const float_s32_t b]], const q2_30 inv_ln_base_q30, const unsigned length)

Compute the logarithm (in the specified base) of a vector of *float_s32_t*.

This function computes the logarithm of a vector \bar{b} of $float_s32_t$ values. The base of the computed logarithm is given by parameter $inv_ln_base_q30$. The result is written to output \bar{a} , a vector of Q8.24 values.

If the desired base is *D*, then inv_ln_base_q30, represented here by *R*, should be Q30 $\left(\frac{1}{\ln(D)}\right)$. That is: the inverse of the natural logarithm of the desired base, expressed as a Q2.30 value. Typically the desired base is known at compile time, so this value will usually be a precomputed constant.

The resulting a_k for $b_k \leq 0$ is undefined.

Operation Performed:

 $a_k \leftarrow log_D(b_k)$ for $k \in 0..length - 1$

Parameters

- a **[out]** Output Q8.24 vector \bar{a}
- ъ **[in]** Input vector \bar{b}
- inv_ln_base_q30 [in] Coefficient *R* converting from natural log to desired base *D*
- length [in] Number of elements in vectors \bar{a} and \bar{b}

Throws ET_LOAD_STORE

Raised if b or a is not double word-aligned (See Note: Vector Alignment)

void vect_float_s32_log(q8_24 a[], const float_s32_t b[], const unsigned length)

Compute the natural logarithm of a vector of $float_s32_t$.

This function computes the natural logarithm of a vector \bar{b} of $float_s32_t$ values. The result is written to output \bar{a} , a vector of Q8.24 values.

The resulting a_k for $b_k \leq 0$ is undefined.

Operation Performed:

 $a_k \leftarrow ln\left(b_k
ight)$ for $k \in 0..$ length - 1

Parameters

- a **[out]** Output Q8.24 vector \bar{a}
- ь **[in]** Input vector \bar{b}
- length [in] Number of elements in vectors \bar{a} and \bar{b}

Throws ET_LOAD_STORE

Raised if b or a is not double word-aligned (See Note: Vector Alignment)

void vect_float_s32_log2(q8_24 a[], const float_s32_t b[], const unsigned length)

Compute the base 2 logarithm of a vector of $f loat_s 32_t$.

This function computes the base 2 logarithm of a vector \bar{b} of $float_s32_t$ values. The result is written to output \bar{a} , a vector of Q8.24 values.

The resulting a_k for $b_k \leq 0$ is undefined.

Operation Performed:

 $a_k \leftarrow log_2(b_k)$ for $k \in 0..length - 1$

Parameters

- a **[out]** Output Q8.24 vector \bar{a}
- ь **[in]** Input vector \bar{b}
- length [in] Number of elements in vectors \bar{a} and \bar{b}

Throws ET_LOAD_STORE

Raised if b or a is not double word-aligned (See Note: Vector Alignment)

void vect_float_s32_log10(q8_24 a[], const float_s32_t b[], const unsigned length)

Compute the base 10 logarithm of a vector of $float_s32_t$.

This function computes the base 10 logarithm of a vector \bar{b} of $float_s32_t$ values. The result is written to output \bar{a} , a vector of Q8.24 values.

The resulting a_k for $b_k \leq 0$ is undefined.

 $a_k \leftarrow log_{10}\left(b_k
ight)$ for $k \in 0..length - 1$

Parameters

- a **[out]** Output Q8.24 vector \bar{a}
- b [in] Input vector \overline{b}
- length [in] Number of elements in vectors \bar{a} and \bar{b}

Throws ET_LOAD_STORE

Raised if b or a is not double word-aligned (See Note: Vector Alignment)

void vect_s32_log_base(q8_24 a], const int32_t b], const exponent_t b_exp, const q2_30 inv_ln_base_q30, const unsigned length)

Compute the logarithm (in the specified base) of a block floating-point vector.

This function computes the logarithm of the block floating-point vector $\overline{b} \cdot 2^{b_exp}$. The base of the computed logarithm is given by parameter inv_ln_base_q30. The result is written to output \overline{a} , a vector of Q8.24 values.

If the desired base is *D*, then $inv_ln_base_q30$, represented here by *R*, should be $Q30\left(\frac{1}{ln(D)}\right)$. That is: the inverse of the natural logarithm of the desired base, expressed as a Q2.30 value. Typically the desired base is known at compile time, so this value will usually be a precomputed constant.

The resulting a_k for $b_k \leq 0$ is undefined.

Operation Performed:

 $a_k \leftarrow \log_D \left(b_k \cdot 2^{b_exp} \right)$
for $k \in 0..length - 1$

Parameters

- a **[out]** Output Q8.24 vector \bar{a}
- ъ [in] Input mantissa vector \bar{b}
- **b_exp [in]** Exponent associated with \bar{b}
- inv_ln_base_q30 [in] Coefficient R converting from natural log to desired base D
- length [in] Number of elements in vectors \bar{a} and \bar{b}

Throws ET_LOAD_STORE

Raised if b or a is not double word-aligned (See Note: Vector Alignment)

void vect_s32_log(q8_24 a[], const int32_t b[], const exponent_t b_exp, const unsigned length) Compute the natural logarithm of a block floating-point vector.

This function computes the natural logarithm of the block floating-point vector $\bar{b} \cdot 2^{b_exp}$. The result is written to output \bar{a} , a vector of Q8.24 values.

The resulting a_k for $b_k \leq 0$ is undefined.

 $a_k \leftarrow ln\left(b_k \cdot 2^{b_exp}\right)$ for $k \in 0$..length - 1

Parameters

- a **[out]** Output Q8.24 vector \bar{a}
- ь **[in]** Input mantissa vector \bar{b}
- **b_exp [in]** Exponent associated with \bar{b}
- length [in] Number of elements in vectors \bar{a} and \bar{b}

Throws ET_LOAD_STORE

Raised if b or a is not double word-aligned (See Note: Vector Alignment)

void vect_s32_log2(q8_24 a[], const int32_t b[], const exponent_t b_exp, const unsigned length)

Compute the base 2 logarithm of a block floating-point vector.

This function computes the base 2 logarithm of the block floating-point vector $\overline{b} \cdot 2^{b_exp}$. The result is written to output \overline{a} , a vector of Q8.24 values.

The resulting a_k for $b_k \leq 0$ is undefined.

Operation Performed:

 $a_k \leftarrow \log_2\left(b_k \cdot 2^{b_exp}\right)$
for $k \in 0..length - 1$

Parameters

- a **[out]** Output Q8.24 vector \bar{a}
- **b [in]** Input mantissa vector \bar{b}
- **b_exp [in]** Exponent associated with \bar{b}
- length [in] Number of elements in vectors \bar{a} and \bar{b}

Throws ET_LOAD_STORE

Raised if b or a is not double word-aligned (See Note: Vector Alignment)

```
void vect_s32_log10(q8_24 a[], const int32_t b[], const exponent_t b_exp, const unsigned length)
Compute the base 10 logarithm of a block floating-point vector.
```

This function computes the base 10 logarithm of the block floating-point vector $\overline{b} \cdot 2^{b_exp}$. The result is written to output \overline{a} , a vector of Q8.24 values.

The resulting a_k for $b_k \leq 0$ is undefined.

Operation Performed:

 $a_k \leftarrow \log_{10} \left(b_k \cdot 2^{b_exp} \right)$
for $k \in 0..length - 1$

Parameters

- a **[out]** Output Q8.24 vector \bar{a}
- ь **[in]** Input mantissa vector \bar{b}
- b_{exp} [in] Exponent associated with \bar{b}
- length [in] Number of elements in vectors \bar{a} and \bar{b}

Throws ET_LOAD_STORE

Raised if b or a is not double word-aligned (See Note: Vector Alignment)

void vect_q30_exp_small(q2_30 a[], const q2_30 b[], const unsigned length)

Compute e^x for Q2.30 value near 0.

This function computes $e^{b_k \cdot 2^{-30}}$ for each b_k in input vector \overline{b} . The results are placed in output vector \overline{a} as Q2.30 values.

This function is meant to compute e^x for values of x in the interval [-0.5, 0.5]. The error grows quickly outside of this range.

Operation Performed:

$$\begin{aligned} a_k \leftarrow \frac{e^{b_k \cdot 2^{-30}}}{2^{30}} \\ \text{for } k \in 0..(\texttt{length}-1) \end{aligned}$$

Parameters

- a **[out]** Output vector \bar{a}
- b [in] Input vector \overline{b}
- length **[in]** Number of elements in vectors \bar{a} and \bar{b}

void vect_s32_to_vect_s16(int16_t a[], const int32_t b[], const unsigned length, const *right_shift_t* b_shr) Convert a 32-bit vector to a 16-bit vector.

This function converts a 32-bit mantissa vector \bar{b} into a 16-bit mantissa vector \bar{a} . Conceptually, the output BFP vector $\bar{a} \cdot 2^{a_exp}$ represents the same values as the input BFP vector $\bar{b} \cdot 2^{b_exp}$, only with a reduced bit-depth.

In most cases b_{shr} should be $16 - b_{hr}$, where b_{hr} is the headroom of the 32-bit input mantissa vector \overline{b} .

The output exponent a_exp will be given by

 $a_exp = b_exp + b_shr$

Parameter Details

a[] represents the 16-bit output mantissa vector \bar{a} .

b[] represents the 32-bit input mantissa vector \bar{b} .

a[] and b[] must each begin at a word-aligned address.

length is the number of elements in each of the vectors.

b_shr is the signed arithmetic right-shift applied to elements of \bar{b} .

$$a_k \leftarrow sat_{16}(\lfloor b_k \cdot 2^{-b_shr} \rfloor)$$

for $k \in 0 \dots (length - 1)$

Block Floating-Point

If \bar{b} are the 32-bit mantissas of a BFP vector $\bar{b} \cdot 2^{b_exp}$, then the resulting vector \bar{a} are the 16-bit mantissas of BFP vector $\bar{a} \cdot 2^{a_exp}$, where $a_exp = b_exp + b_shr$.

See also:

vect_s16_to_vect_s32

Parameters

- a **[out]** Output vector \bar{a}
- b [in] Input vector \overline{b}
- length [in] Number of elements in vectors \bar{a} and \bar{b}
- $b_{shr} [in]$ Right-shift appled to \bar{b}

Throws ET_LOAD_STORE

Raised if a or b is not word-aligned (See Note: Vector Alignment)

4.7.5 32-Bit IEEE 754 Float API

group vect_f32_api

Functions

complex_float_t *fft_f32_forward(float x[], const unsigned fft_length)

Perform forward FFT on a vector of IEEE754 floats.

This function takes real input vector \bar{x} and performs a forward FFT on the signal in-place to get output vector $\bar{X} = FFT\bar{x}$. This implementation is accelerated by converting the IEEE754 float vector into a block floating-point representation to compute the FFT. The resulting BFP spectrum is then converted back to IEEE754 single-precision floats. The operation is performed in-place on \mathbf{x} [].

See *bfp_fft_forward_mono()* for the details of the FFT.

Whereas the input x[] is an array of fft_length float elements, the output (placed in x[]) is an array of fft_length/2 *complex_float_t* elements, so the input should be cast after calling this.



```
const unsigned FFT_N = 512
float time_series[FFT_N] = { ... };
fft_f32_forward(time_series, FFT_N);
complex_float_t* freq_spectrum = (complex_float_t*) &time_series[0];
const unsigned FREQ_BINS = FFT_N/2;
// e.g. freq_spectrum[FREQ_BINS-1].re
```

x[] must begin at a double-word-aligned address.

Operation Performed:

 $\bar{X} \leftarrow FFT\bar{x}$

Parameters

- $\mathbf{x} [\text{inout}]$ Input vector \bar{x}
- fft_length [in] The length of \bar{x}

Throws ET_LOAD_STORE

Raised if x is not double-word-aligned (See Note: Vector Alignment)

Returns

```
Pointer to frequency-domain spectrum (i.e. ((complex_float_t*) &x[0]))
```

float *fft_f32_inverse(complex_float_t X[], const unsigned fft_length)

Perform inverse FFT on a vector of complex_float_t.

This function takes complex input vector \bar{X} and performs an inverse real FFT on the spectrum in-place to get output vector $\bar{x} = IFFT\bar{X}$. This implementation is accelerated by converting the IEEE754 float vector into a block floating-point representation to compute the IFFT. The resulting BFP signal is then converted back to IEEE754 single-precision floats. The operation is performed in-place on x [].

See *bfp_fft_inverse_mono()* for the details of the IFFT.

Input X[] is an array of fft_length/2 complex_float_t elements. The output (placed in X[]) is an array of fft_length float elements.

```
const unsigned FFT_N = 512
complex_float_t freq_spectrum[FFT_N/2] = { ... };
fft_f32_inverse(freq_spectrum, FFT_N);
float* time_series = (float*) &freq_spectrum[0];
```

X[] must begin at a double-word-aligned address.

Parameters

- $\mathbf{X} [\text{inout}]$ Input vector \overline{X}
- fft_length [in] The FFT length. Twice the element count of \bar{X} .

Throws ET_LOAD_STORE

Raised if **x** is not double-word-aligned (See Note: Vector Alignment)

Returns

```
Pointer to time-domain signal (i.e. ((float*) &X[0]))
```

exponent_t vect_f32_max_exponent(const float b[], const unsigned length)

Get the maximum (32-bit BFP) exponent from a vector of IEEE754 floats.

This function is used to determine the BFP exponent to use when converting a vector of IEEE754 single-precision floats into a 32-bit BFP vector.

The exponent returned, if used with $vect_f32_to_vect_s32()$, is the one which will result in no headroom in the BFP vector — that is, the *minimum* permissible exponent for the BFP vector. The minimum permissible exponent is derived from the *maximum* exponent found in the float elements themselves.

More specifically, the FSEXP instruction is used on each element to determine its exponent. The value returned is the maximum exponent given by the FSEXP instruction plus 30.

b[] must begin at a double-word-aligned address.

See also:

vect_f32_to_vect_s32

See also:

vect_s32_to_vect_f32

Note: If required, when converting to a 32-bit BFP vector, additional headroom can be included by adding the amount of required headroom to the exponent returned by this function.

Parameters

- b [in] Input vector of IEEE754 single-precision floats \overline{b}
- length **[in]** Number of elements in \bar{b}

Throws ET_LOAD_STORE

Raised ifb is not double-word-aligned (See Note: Vector Alignment)

Throws ET_ARITHMETIC

Raised if Any element of **b** is infinite or not-a-number.

Returns

Exponent used for converting to 32-bit BFP vector.

void vect_f32_to_vect_s32(int32_t a[], const float b[], const unsigned length, const exponent_t a_exp)

Convert a vector of IEEE754 single-precision floats into a 32-bit BFP vector.

This function converts a vector of IEEE754 single-precision floats \bar{b} into the mantissa vector \bar{a} of a 32bit BFP vector, given BFP vector exponent a_exp . Conceptually, the elements of output vector $\bar{a} \cdot 2^{a_exp}$ represent the same values as those of the input vector.

Because the output exponent a_exp is shared by all elements of the output vector, even though the output vector has 32-bit mantissas, precision may be lost on some elements if the exponents of the input elements b_k span a wide range.

The function $vect_f32_max_exponent()$ can be used to determine the value for a_exp which minimizes headroom of the output vector.

$$\begin{aligned} a_k \leftarrow round(\frac{b_k}{2^{b_exp}}) \\ \text{for } k \in 0 \dots (length-1) \end{aligned}$$

Parameter Details

- a[] represents the 32-bit output mantissa vector \bar{a} .
- **b**[] represents the IEEE754 float input vector \bar{b} .

a[] and b[] must each begin at a double-word-aligned address.

ь[] can be safely updated in-place.

length is the number of elements in each of the vectors.

a_exp is the exponent associated with the output vector \bar{a} .

See also:

vect_f32_max_exponent

See also:

vect_s32_to_vect_f32

Parameters

- a **[out]** Output vector \bar{a}
- ъ **[in]** Input vector \overline{b}
- length [in] Number of elements in vectors \bar{a} and \bar{b}
- $a_exp [in]$ Exponent a_exp of output vector \bar{a}

Throws ET_LOAD_STORE

Raised if a or b is not double-word-aligned (See Note: Vector Alignment)

Throws ET_ARITHMETIC

Raised if Any element of **b** is infinite or not-a-number.

float vect_f32_dot(const float b[], const float c[], const unsigned length)

Compute the inner product of two IEEE754 float vectors.

This function takes two vectors of IEEE754 single-precision floats and computes their inner product — the sum of the elementwise products. The FMACC instruction is used, granting full precision in the addition.

The inner product a is returned.

Operation Performed:

$$a \leftarrow \sum_{k=0}^{length-1} (b_k \cdot c_k)$$



Parameters

- ъ **[in]** Input vector \bar{b}
- c [in] Input vector \bar{c}
- length [in] Number of elements in vectors \bar{b} and \bar{c}

Returns

The inner product

void vect_f32_add(float a[], const float b[], const float c[], const unsigned length)

Adds together two IEEE754 float vectors.

This function takes two vectors of IEEE754 single-precision floats and computes the element-wise sum of the two vectors.

a[] is the output vector \bar{a} into which results are placed.

b[] and **c**[] are the input vectors \bar{b} and \bar{c} respectively.

a, b and c each must begin at a double-word-aligned address.

This operation can be performed safely in-place on b[] or c[].

Operation Performed:

 $a_k \leftarrow b_k + c_k$ for $k \in 0 \dots (length - 1)$

Parameters

- a **[out]** Output vector \bar{a}
- ъ **[in]** Input vector \overline{b}
- c [in] Input vector \bar{c}
- length [in] Number of elements in vectors \bar{a} , \bar{b} and \bar{c}

Throws ET_LOAD_STORE

Raised if a, b or c is not double-word-aligned (See Note: Vector Alignment)

Adds together two complex IEEE754 float vectors.

This function takes two vectors \bar{b} and \bar{c} of complex IEEE754 single-precision floats and computes the element-wise sum of the two vectors.

 ${\tt a}$ [] is the output vector \bar{a} into which results are placed.

b[] and c[] are the complex input vectors \bar{b} and \bar{c} respectively.

 ${\tt a}, {\tt b}$ and ${\tt c}$ each must begin at a double-word-aligned address.

This operation can be performed safely in-place on b[] or c[].

 $a_k \leftarrow b_k + c_k$ for $k \in 0 \dots (length - 1)$

Parameters

- a **[out]** Output vector \bar{a}
- ъ **[in]** Input vector \overline{b}
- c [in] Input vector \bar{c}
- length [in] Number of elements in vectors \bar{a}, \bar{b} and \bar{c}

Throws ET_LOAD_STORE

Raised if a, b or c is not double-word-aligned (See Note: Vector Alignment)

Multiplies together two complex IEEE754 float vectors.

This function takes two complex float vectors \overline{b} and \overline{c} as inputs. Each output element a_k is computed as b_k multiplied by c_k (using complex multiplication).

a[] is the output vector \bar{a} into which results are placed.

b[] and **c**[] are the complex input vectors \bar{b} and \bar{c} respectively.

a, b and c each must begin at a double-word-aligned address.

This operation can be performed safely in-place on b[] or c[].

Operation Performed:

 $a_k \leftarrow b_k \cdot c_k$ for $k \in 0 \dots (length - 1)$

Parameters

- a **[out]** Output vector \bar{a}
- ъ **[in]** Input vector \bar{b}
- c [in] Input vector \bar{c}
- length [in] Number of elements in vectors \bar{a}, \bar{b} and \bar{c}

Throws ET_LOAD_STORE

Raised if a, b or c is not double-word-aligned (See Note: Vector Alignment)

void vect_complex_f32_conj_mul(complex_float_t a[], const complex_float_t b[], const complex_float_t c[], const unsigned length)

Conjugate multiplies together two complex IEEE754 float vectors.

This function takes two complex float vectors \overline{b} and \overline{c} as inputs. Each output element a_k is computed as b_k multiplied by the complex conjugate of c_k (using complex multiplication).

a[] is the output vector \bar{a} into which results are placed.

<code>b[]</code> and <code>c[]</code> are the complex input vectors \bar{b} and \bar{c} respectively.

a, b and c each must begin at a double-word-aligned address.

This operation can be performed safely in-place on b[] or c[].

Operation Performed:

$$a_k \leftarrow b_k \cdot (c_k^*)$$

for $k \in 0 \dots (length - 1)$

Parameters

- a **[out]** Output vector \bar{a}
- ъ **[in]** Input vector \bar{b}
- c [in] Input vector \bar{c}
- length [in] Number of elements in vectors \bar{a} , \bar{b} and \bar{c}

Throws ET_LOAD_STORE

Raised if a, b or c is not double-word-aligned (See Note: Vector Alignment)

Adds the product of two complex IEEE754 float vectors to a third float vector.

This function takes three complex float vectors \bar{a} , \bar{b} and \bar{c} as inputs. Each output element a_k is computed as input a_k plus b_k multiplied by c_k .

- a[] is accumulator vector \bar{a} , serving as both input and output.
- b[] and c[] are the complex input vectors \bar{b} and \bar{c} respectively.
- a, b and c each must begin at a double-word-aligned address.

Operation Performed:

 $a_k \leftarrow a_k + b_k \cdot c_k$
for $k \in 0 \dots (length - 1)$

Parameters

- a **[inout]** Input/Output accumulator vector \bar{a}
- ъ **[in]** Input vector \bar{b}
- c [in] Input vector \bar{c}
- length [in] Number of elements in vectors \bar{a} , \bar{b} and \bar{c}

Throws ET_LOAD_STORE

Raised if a, b or c is not double-word-aligned (See Note: Vector Alignment)

void vect_complex_f32_conj_macc(complex_float_t a[], const complex_float_t b[], const complex_float_t c[], const unsigned length)

Adds the product of two complex IEEE754 float vectors to a third float vector.

This function takes three complex float vectors \bar{a} , \bar{b} and \bar{c} as inputs. Each output element a_k is computed as input a_k plus b_k multiplied by the complex conjugate of c_k .

a[] is accumulator vector \bar{a} , serving as both input and output.

b[] and c[] are the complex input vectors \overline{b} and \overline{c} respectively.

a, b and c each must begin at a double-word-aligned address.

Operation Performed:

 $a_k \leftarrow a_k + b_k \cdot (c_k^*)$
for $k \in 0 \dots (length - 1)$

Parameters

- a **[inout]** Input/Output accumulator vector \bar{a}
- b [in] Input vector \overline{b}
- c [in] Input vector \bar{c}
- length [in] Number of elements in vectors \bar{a} , \bar{b} and \bar{c}

Throws ET_LOAD_STORE

Raised if a, b or c is not double-word-aligned (See Note: Vector Alignment)

void vect_s32_to_vect_f32(float a[], const int32_t b[], const unsigned length, const exponent_t b_exp) Convert a 32-bit BFP vector into a vector of IEEE754 single-precision floats.

This function converts a 32-bit mantissa vector and exponent $\overline{b} \cdot 2^{b_exp}$ into a vector of 32-bit IEEE754 single-precision floating-point elements \overline{a} . Conceptually, the elements of output vector \overline{a} represent the same values as those of the input vector.

Because IEEE754 single-precision floats hold fewer mantissa bits, this operation may result in a loss of precision for some elements.

Operation Performed:

 $\begin{array}{l} a_k \leftarrow b_k \cdot 2^{b_exp} \\ & \text{for } k \in 0 \dots (length-1) \end{array}$

Parameter Details

- **a**[] represents the output IEEE754 float vector \bar{a} .
- b[] represents the 32-bit input mantissa vector \bar{b} .
- a[] and b[] must each begin at a double-word-aligned address.
- b[] can be safely updated in-place.

length is the number of elements in each of the vectors.

b_exp is the exponent associated with the input vector \bar{b} .

See also:

vect_f32_to_vect_s32

Parameters

- a **[out]** Output vector \bar{a}
- ь **[in]** Input vector \overline{b}
- length [in] Number of elements in vectors \bar{a} and \bar{b}
- **b_exp [in]** Exponent b_{exp} of input vector \overline{b}

Throws ET_LOAD_STORE

Raised if a or b is not double-word-aligned (See Note: Vector Alignment)

4.7.6 Complex 16-Bit Vector API

group vect_complex_s16_api

Functions

headroom_t vect_complex_s16_add(int16_t a_real[], int16_t a_imag[], const int16_t b_real[], const int16_t b_imag[], const int16_t c_real[], const int16_t c_imag[], const unsigned length, const right_shift_t b_shr, const right_shift_t c_shr)

Add one complex 16-bit vector to another.

a_real[] and a_imag[] together represent the complex 16-bit output mantissa vector \bar{a} . Each $Re\{a_k\}$ is a_real[k], and each $Im\{a_k\}$ is a_imag[k].

b_real[] and **b_imag**[] together represent the complex 16-bit input mantissa vector \overline{b} . Each $Re\{b_k\}$ is **b_real**[k], and each $Im\{b_k\}$ is **b_imag**[k].

c_real[] and c_imag[] together represent the complex 16-bit input mantissa vector \bar{c} . Each $Re\{c_k\}$ is c_real[k], and each $Im\{c_k\}$ is c_imag[k].

Each of the input vectors must begin at a word-aligned address. This operation can be performed safely in-place on inputs b_real[], b_imag[], c_real[] and c_imag[].

length is the number of elements in each of the vectors.

b_shr and **c_shr** are the signed arithmetic right-shifts applied to each element of \bar{b} and \bar{c} respectively.

Operation Performed:

 $b'_{k} \leftarrow sat_{16}(\lfloor b_{k} \cdot 2^{-b_shr} \rfloor)$ $c'_{k} \leftarrow sat_{16}(\lfloor c_{k} \cdot 2^{-c_shr} \rfloor)$ $Re\{a_{k}\} \leftarrow Re\{b'_{k}\} + Re\{c'_{k}\}$ $Im\{a_{k}\} \leftarrow Im\{b'_{k}\} + Im\{c'_{k}\}$ for $k \in 0 \dots (length - 1)$

Block Floating-Point

If \bar{b} and \bar{c} are the complex 16-bit mantissas of BFP vectors $\bar{b} \cdot 2^{b_exp}$ and $\bar{c} \cdot 2^{c_exp}$, then the resulting vector \bar{a} are the complex 16-bit mantissas of BFP vector $\bar{a} \cdot 2^{a_exp}$.



In this case, b_shr and c_shr **must** be chosen so that $a_exp = b_exp + b_shr = c_exp + c_shr$. Adding or subtracting mantissas only makes sense if they are associated with the same exponent.

The function vect_complex_s16_add_prepare() can be used to obtain values for a_exp , b_shr and c_shr based on the input exponents b_exp and c_exp and the input headrooms b_hr and c_hr .

See also:

vect_complex_s16_add_prepare

Parameters

- a_real **[out]** Real part of complex output vector \bar{a}
- a_imag [out] Imaginary aprt of complex output vector \bar{a}
- **b_real [in]** Real part of complex input vector \bar{b}
- b_{imag} [in] Imaginary part of complex input vector \bar{b}
- c_real [in] Real part of complex input vector \bar{c}
- c_imag [in] Imaginary part of complex input vector \bar{c}
- length [in] Number of elements in vectors \bar{a} , \bar{b} and \bar{c}
- $b_{shr} [in]$ Right-shift applied to \bar{b}
- c_shr [in] Right-shift applied to \bar{c}

Throws ET_LOAD_STORE

Raised if a_real, a_imag, b_real, b_imag, c_real or c_imag is not word-aligned (See *Note: Vector Alignment*)

Returns

Headroom of output vector \bar{a} .

```
headroom_t vect_complex_s16_add_scalar(int16_t a_real[], int16_t a_imag[], const int16_t b_real[], const
int16_t b_imag[], const complex_s16_t c, const unsigned
length, const right_shift_t b_shr)
```

Add a scalar to a complex 16-bit vector.

a[] and b[] represent the complex 16-bit mantissa vectors \bar{a} and \bar{b} respectively. Each must begin at a word-aligned address. This operation can be performed safely in-place on b[].

c is the complex scalar cto be added to each element of \bar{b} .

length is the number of elements in each of the vectors.

 b_shr is the signed arithmetic right-shift applied to each element of \bar{b} .

Operation Performed:

$$\begin{split} b'_k &\leftarrow sat_{16}(\lfloor b_k \cdot 2^{-b_shr} \rfloor) \\ Re\{a_k\} &\leftarrow Re\{b'_k\} + Re\{c\} \\ Im\{a_k\} &\leftarrow Im\{b'_k\} + Im\{c\} \\ \text{for } k \in 0 \dots (length-1) \end{split}$$



Block Floating-Point

If elements of \overline{b} are the complex mantissas of BFP vector $\overline{b} \cdot 2^{b_exp}$, and c is the mantissa of floatingpoint value $c \cdot 2^{c_exp}$, then the resulting vector \overline{a} are the mantissas of BFP vector $\overline{a} \cdot 2^{a_exp}$.

In this case, b_shr and c_shr **must** be chosen so that $a_exp = b_exp + b_shr = c_exp + c_shr$. Adding or subtracting mantissas only makes sense if they are associated with the same exponent.

The function vect_complex_s16_add_scalar_prepare() can be used to obtain values for a_exp , b_shr and c_shr based on the input exponents b_exp and c_exp and the input headrooms b_hr and c_hr .

Note that c_shr is an output of $vect_complex_s16_add_scalar_prepare()$, but is not a parameter to this function. The c_shr produced by $vect_complex_s16_add_scalar_prepare()$ is to be applied by the user, and the result passed as input c.

See also:

vect_complex_s16_add_scalar_prepare

Parameters

- a_real **[out]** Real part of complex output vector \bar{a}
- a_imag **[out]** Imaginary aprt of complex output vector \bar{a}
- **b_real [in]** Real part of complex input vector \bar{b}
- b_{imag} [in] Imaginary part of complex input vector \overline{b}
- c **[in]** Complex input scalar c
- length [in] Number of elements in vectors \bar{a} and \bar{b}
- $b_{shr} [in]$ Right-shift applied to \bar{b}

Throws ET_LOAD_STORE

Raised if a or b is not word-aligned (See Note: Vector Alignment)

Returns

Headroom of output vector \bar{a} .

headroom_t vect_complex_s16_conj_mul(int16_t a_real[], int16_t a_imag[], const int16_t b_real[], const int16_t b_imag[], const int16_t c_real[], const int16_t c_imag[], const unsigned length, const right_shift_t a_shr)

Multiply one complex 16-bit vector element-wise by the complex conjugate of another.

a_real[] and a_imag[] together represent the complex 16-bit output mantissa vector \bar{a} . Each $Re\{a_k\}$ is a_real[k], and each $Im\{a_k\}$ is a_imag[k].

b_real[] and **b_imag**[] together represent the complex 16-bit input mantissa vector \bar{b} . Each $Re\{b_k\}$ is **b_real**[k], and each $Im\{b_k\}$ is **b_imag**[k].

c_real[] and c_imag[] together represent the complex 16-bit input mantissa vector \bar{c} . Each $Re\{c_k\}$ is c_real[k], and each $Im\{c_k\}$ is c_imag[k].

Each of the input vectors must begin at a word-aligned address. This operation can be performed safely in-place on inputs b_real[], b_imag[], c_real[] and c_imag[].

length is the number of elements in each of the vectors.

a_shr is the unsigned arithmetic right-shift applied to the 32-bit accumulators holding the penultimate results.

Operation Performed:

$$\begin{split} v_k &= \leftarrow Re\{b_k\} \cdot Re\{c_k\} + Im\{b_k\} \cdot Im\{c_k\} \\ s_k &= \leftarrow Im\{b_k\} \cdot Re\{c_k\} - Re\{b_k\} \cdot Im\{c_k\} \\ Re\{a_k\} \leftarrow round(sat_{16}(v_k \cdot 2^{-a_shr})) \\ Im\{a_k\} \leftarrow round(sat_{16}(s_k \cdot 2^{-a_shr})) \\ \text{for } k \in 0 \dots (length-1) \end{split}$$

Block Floating-Point

If \bar{b} are the complex 16-bit mantissas of a BFP vector $\bar{b} \cdot 2^{b_exp}$ and c is the complex 16-bit mantissas of floating-point value $c \cdot 2^{c_exp}$, then the resulting vector \bar{a} are the mantissas of BFP vector $\bar{a} \cdot 2^{a_exp}$, where $a_exp = b_exp + c_exp + a_shr$.

The function vect_complex_s16_mul_prepare() can be used to obtain values for a_exp and a_shr based on the input exponents b_exp and c_exp and the input headrooms b_hr and c_hr .

See also:

vect_complex_s16_mul_prepare

Parameters

- a_real **[out]** Real part of complex output vector \bar{a}
- a_imag [out] Imaginary aprt of complex output vector \bar{a}
- **b_real [in]** Real part of complex input vector \bar{b}
- $b_{imag} [in]$ Imaginary part of complex input vector \overline{b}
- c_real [in] Real part of complex input vector \bar{c}
- c_imag [in] Imaginary part of complex input vector \bar{c}
- length [in] Number of elements in vectors \bar{a} , \bar{b} and \bar{c}
- a_shr [in] Right-shift applied to 32-bit intermediate results.

Throws ET_LOAD_STORE

Raised if a_real, a_imag, b_real, b_imag, c_real or c_imag is not word-aligned (See *Note: Vector Alignment*)

Returns

Headroom of the output vector \bar{a}

Calculate the headroom of a complex 16-bit array.

The headroom of an N-bit integer is the number of bits that the integer's value may be left-shifted without any information being lost. Equivalently, it is one less than the number of leading sign bits.

The headroom of a $complex_s16_t$ struct is the minimum of the headroom of each of its 16-bit fields, re and im.

The headroom of a $complex_{s16_t}$ array is the minimum of the headroom of each of its $complex_{s16_t}$ elements.

This function efficiently traverses the elements of \bar{x} to determine its headroom.

b_real[] and **b_imag[]** together represent the complex 16-bit input mantissa vector \bar{b} .

length is the number of elements in b_real[] and b_imag[].

Operation Performed:

 $min\{HR_{16}(x_0), HR_{16}(x_1), ..., HR_{16}(x_{length-1})\}$

See also:

vect_s16_headroom, vect_s32_headroom, vect_complex_s32_headroom

Parameters

- **b_real [in]** Real part of complex input vector \overline{b}
- b_{imag} [in] Imaginary part of complex input vector \bar{b}
- length **[in]** Number of elements in \bar{x}

Returns

Headroom of vector $\bar{\boldsymbol{x}}$

headroom_t vect_complex_s16_mag(int16_t a[], const int16_t b_real[], const int16_t b_imag[], const unsigned length, const right_shift_t b_shr, const int16_t *rot_table, const unsigned table_rows)

Compute the magnitude of each element of a complex 16-bit vector.

a[] represents the real 16-bit output mantissa vector \bar{a} .

b_real[] and **b_imag[]** together represent the complex 16-bit input mantissa vector \overline{b} . Each $Re\{b_k\}$ is **b_real[k]**, and each $Im\{b_k\}$ is **b_imag[k]**.

Each of the input vectors must begin at a word-aligned address. This operation can be performed safely in-place on inputs b_real[] or b_imag[].

length is the number of elements in each of the vectors.

b_shr is the signed arithmetic right-shift applied to elements of \bar{b} .

rot_table must point to a pre-computed table of complex vectors used in calculating the magnitudes. table_rows is the number of rows in the table. This library is distributed with a default version of the required rotation table. The following symbols can be used to refer to it in user code:

```
const extern unsigned rot_table16_rows;
const extern complex_s16_t rot_table16[30][4];
```



Faster computation (with reduced precision) can be achieved by generating a smaller version of the table. A python script is provided to generate this table.

Operation Performed:

$$v_k \leftarrow b_k \cdot 2^{-b_shr}$$
$$a_k \leftarrow \sqrt{\left(Re\{v_k\}\right)^2 + \left(Im\{v_k\}\right)^2} \qquad \qquad \text{for } k \in 0 \dots (length - 1)$$

Block Floating-Point

If \bar{b} are the complex 16-bit mantissas of a BFP vector $\bar{b} \cdot 2^{b_exp}$, then the resulting vector \bar{a} are the real 16-bit mantissas of BFP vector $\bar{a} \cdot 2^{a_exp}$, where $a_exp = b_exp + b_shr$.

The function vect_complex_s16_mag_prepare() can be used to obtain values for a_exp and b_shr based on the input exponent b_exp and headroom b_hr .

See also:

vect_complex_s16_mag_prepare

Parameters

- a **[out]** Real output vector \bar{a}
- **b_real [in]** Real part of complex input vector \bar{b}
- b_{imag} [in] Imag part of complex input vector \bar{b}
- length [in] Number of elements in vectors \bar{a} and \bar{b}
- $b_shr [in]$ Right-shift appled to \bar{b}
- rot_table [in] Pre-computed rotation table required for calculating magnitudes
- table_rows [in] Number of rows in rot_table

Throws ET_LOAD_STORE

Raised if a, b_real or b_imag is not word-aligned (See Note: Vector Alignment)

Returns

Headroom of the output vector \bar{a} .

headroom_t vect_complex_s16_macc(int16_t acc_real[], int16_t acc_imag[], const int16_t b_real[], const int16_t b_imag[], const int16_t c_real[], const int16_t c_imag[], const unsigned length, const right_shift_t acc_shr, const right_shift_t bc_sat)

Multiply one complex 16-bit vector element-wise by another, and add the result to an accumulator.

acc_real[] and acc_imag[] together represent the complex 16-bit accumulator mantissa vector \bar{a} . Each $Re\{a_k\}$ is acc_real[k], and each $Im\{a_k\}$ is acc_imag[k].

b_real[] and **b_imag**[] together represent the complex 16-bit input mantissa vector \overline{b} . Each $Re\{b_k\}$ is **b_real**[k], and each $Im\{b_k\}$ is **b_imag**[k].

c_real[] and c_imag[] together represent the complex 16-bit input mantissa vector \bar{c} . Each $Re\{c_k\}$ is c_real[k], and each $Im\{c_k\}$ is c_imag[k].



Each of the input vectors must begin at a word-aligned address.

length is the number of elements in each of the vectors.

acc_shr is the signed arithmetic right-shift applied to the accumulators a_k .

 bc_sat is the unsigned arithmetic right-shift applied to the product of b_k and c_k before being added to the accumulator.

Operation Performed:

$$\begin{split} v_k &\leftarrow Re\{b_k\} \cdot Re\{c_k\} - Im\{b_k\} \cdot Im\{c_k\} \\ s_k &\leftarrow Im\{b_k\} \cdot Re\{c_k\} + Re\{b_k\} \cdot Im\{c_k\} \\ \hat{a}_k &\leftarrow sat_{16}(a_k \cdot 2^{-acc_shr}) \\ Re\{a_k\} &\leftarrow sat_{16}(Re\{\hat{a}_k\} + round(sat_{16}(v_k \cdot 2^{-bc_sat}))) \\ Im\{a_k\} &\leftarrow sat_{16}(Im\{\hat{a}_k\} + round(sat_{16}(s_k \cdot 2^{-bc_sat}))) \\ \text{for } k \in 0 \dots (length - 1) \end{split}$$

Block Floating-Point

If inputs \bar{b} and \bar{c} are the mantissas of BFP vectors $\bar{b} \cdot 2^{b_exp}$ and $\bar{c} \cdot 2^{c_exp}$, and input \bar{a} is the accumulator BFP vector $\bar{a} \cdot 2^{a_exp}$, then the output values of \bar{a} have the exponent $2^{a_exp+acc_shr}$.

For accumulation to make sense mathematically, bc_sat must be chosen such that $a_exp + acc_shr = b_exp + c_exp + bc_sat$.

The function vect_complex_s16_macc_prepare() can be used to obtain values for a_exp , acc_shr and bc_sat based on the input exponents a_exp , b_exp and c_exp and the input headrooms a_hr , b_hr and c_hr .

See also:

vect_complex_s16_macc_prepare

Parameters

- acc_real [inout] Real part of complex accumulator \bar{a}
- acc_imag [inout] Imaginary aprt of complex accumulator \bar{a}
- **b_real [in]** Real part of complex input vector \bar{b}
- b_{imag} [in] Imaginary part of complex input vector \overline{b}
- c_real [in] Real part of complex input vector \bar{c}
- c_imag [in] Imaginary part of complex input vector \bar{c}
- length [in] Number of elements in vectors \bar{a} , \bar{b} and \bar{c}
- acc_shr [in] Signed arithmetic right-shift applied to accumulator elements.
- bc_sat [in] Unsigned arithmetic right-shift applied to the products of elements b_k and c_k

Throws ET_LOAD_STORE

Raised if acc_real, acc_imag, b_real, b_imag, c_real or c_imag is not word-aligned (See *Note: Vector Alignment*)

Returns

Headroom of the output vector \bar{a}

Multiply one complex 16-bit vector element-wise by another, and subtract the result from an accumulator.

acc_real[] and acc_imag[] together represent the complex 16-bit accumulator mantissa vector \bar{a} . Each $Re\{a_k\}$ is acc_real[k], and each $Im\{a_k\}$ is acc_imag[k].

b_real[] and **b_imag[]** together represent the complex 16-bit input mantissa vector \bar{b} . Each $Re\{b_k\}$ is **b_real[k]**, and each $Im\{b_k\}$ is **b_imag[k]**.

c_real[] and c_imag[] together represent the complex 16-bit input mantissa vector \bar{c} . Each $Re\{c_k\}$ is c_real[k], and each $Im\{c_k\}$ is c_imag[k].

Each of the input vectors must begin at a word-aligned address.

length is the number of elements in each of the vectors.

 acc_shr is the signed arithmetic right-shift applied to the accumulators a_k .

 bc_sat is the unsigned arithmetic right-shift applied to the product of b_k and c_k before being subtracted from the accumulator.

Operation Performed:

$$\begin{split} v_k &\leftarrow Re\{b_k\} \cdot Re\{c_k\} - Im\{b_k\} \cdot Im\{c_k\} \\ s_k &\leftarrow Im\{b_k\} \cdot Re\{c_k\} + Re\{b_k\} \cdot Im\{c_k\} \\ \hat{a}_k &\leftarrow sat_{16}(a_k \cdot 2^{-acc_shr}) \\ Re\{a_k\} &\leftarrow sat_{16}(Re\{\hat{a}_k\} - round(sat_{16}(v_k \cdot 2^{-bc_sat}))) \\ Im\{a_k\} &\leftarrow sat_{16}(Im\{\hat{a}_k\} - round(sat_{16}(s_k \cdot 2^{-bc_sat}))) \\ \text{for } k \in 0 \dots (length - 1) \end{split}$$

Block Floating-Point

If inputs \bar{b} and \bar{c} are the mantissas of BFP vectors $\bar{b} \cdot 2^{b_exp}$ and $\bar{c} \cdot 2^{c_exp}$, and input \bar{a} is the accumulator BFP vector $\bar{a} \cdot 2^{a_exp}$, then the output values of \bar{a} have the exponent $2^{a_exp+acc_shr}$.

For accumulation to make sense mathematically, bc_sat must be chosen such that $a_exp + acc_shr = b_exp + c_exp + bc_sat$.

The function vect_complex_s16_nmacc_prepare() can be used to obtain values for a_exp , acc_shr and bc_sat based on the input exponents a_exp , b_exp and c_exp and the input headrooms a_hr , b_hr and c_hr .

See also:

vect_complex_s16_nmacc_prepare

Parameters

- acc_real [inout] Real part of complex accumulator \bar{a}
- acc_imag [inout] Imaginary aprt of complex accumulator \bar{a}
- **b_real [in]** Real part of complex input vector \bar{b}
- b_{imag} [in] Imaginary part of complex input vector \overline{b}
- c_real [in] Real part of complex input vector \bar{c}
- c_imag [in] Imaginary part of complex input vector \bar{c}
- length [in] Number of elements in vectors \bar{a}, \bar{b} and \bar{c}
- acc_shr [in] Signed arithmetic right-shift applied to accumulator elements.
- $bc_sat [in]$ Unsigned arithmetic right-shift applied to the products of elements b_k and c_k

Throws ET_LOAD_STORE

Raised if acc_real, acc_imag, b_real, b_imag, c_real or c_imag is not word-aligned (See *Note: Vector Alignment*)

Returns

Headroom of the output vector \bar{a}

Multiply one complex 16-bit vector element-wise by the complex conjugate of another, and add the result to an accumulator.

acc_real[] and acc_imag[] together represent the complex 16-bit accumulator mantissa vector \bar{a} . Each $Re\{a_k\}$ is acc_real[k], and each $Im\{a_k\}$ is acc_imag[k].

b_real[] and b_imag[] together represent the complex 16-bit input mantissa vector \bar{b} . Each $Re\{b_k\}$ is b_real[k], and each $Im\{b_k\}$ is b_imag[k].

c_real[] and c_imag[] together represent the complex 16-bit input mantissa vector \bar{c} . Each $Re\{c_k\}$ is c_real[k], and each $Im\{c_k\}$ is c_imag[k].

Each of the input vectors must begin at a word-aligned address.

length is the number of elements in each of the vectors.

 acc_shr is the signed arithmetic right-shift applied to the accumulators a_k .

 bc_sat is the unsigned arithmetic right-shift applied to the product of b_k and c_k^* before being added to the accumulator.



$$\begin{split} v_k &\leftarrow Re\{b_k\} \cdot Re\{c_k\} + Im\{b_k\} \cdot Im\{c_k\} \\ s_k &\leftarrow Im\{b_k\} \cdot Re\{c_k\} - Re\{b_k\} \cdot Im\{c_k\} \\ \hat{a}_k &\leftarrow sat_{16}(a_k \cdot 2^{-acc_shr}) \\ Re\{a_k\} &\leftarrow sat_{16}(Re\{\hat{a}_k\} + round(sat_{16}(v_k \cdot 2^{-bc_sat}))) \\ Im\{a_k\} &\leftarrow sat_{16}(Im\{\hat{a}_k\} + round(sat_{16}(s_k \cdot 2^{-bc_sat}))) \\ for k &\in 0 \dots (length - 1) \end{split}$$

Block Floating-Point

If inputs \bar{b} and \bar{c} are the mantissas of BFP vectors $\bar{b} \cdot 2^{b_exp}$ and $\bar{c} \cdot 2^{c_exp}$, and input \bar{a} is the accumulator BFP vector $\bar{a} \cdot 2^{a_exp}$, then the output values of \bar{a} have the exponent $2^{a_exp+acc_shr}$.

For accumulation to make sense mathematically, bc_sat must be chosen such that $a_exp + acc_shr = b_exp + c_exp + bc_sat$.

The function vect_complex_s16_macc_prepare() can be used to obtain values for a_exp , acc_shr and bc_sat based on the input exponents a_exp , b_exp and c_exp and the input headrooms a_hr , b_hr and c_hr .

See also:

vect_complex_s16_conj_macc_prepare

Parameters

- acc_real [inout] Real part of complex accumulator \bar{a}
- acc_imag [inout] Imaginary aprt of complex accumulator \bar{a}
- **b_real [in]** Real part of complex input vector \bar{b}
- b_{imag} [in] Imaginary part of complex input vector \bar{b}
- c_real **[in]** Real part of complex input vector \bar{c}
- c_imag [in] Imaginary part of complex input vector \bar{c}
- length [in] Number of elements in vectors \bar{a} , \bar{b} and \bar{c}
- acc_shr [in] Signed arithmetic right-shift applied to accumulator elements.
- bc_sat [in] Unsigned arithmetic right-shift applied to the products of elements b_k and c_k^*

Throws ET_LOAD_STORE

Raised if acc_real, acc_imag, b_real, b_imag, c_real or c_imag is not word-aligned (See *Note: Vector Alignment*)

Returns

Headroom of the output vector \bar{a}



Multiply one complex 16-bit vector element-wise by the complex conjugate of another, and subtract the result from an accumulator.

acc_real[] and acc_imag[] together represent the complex 16-bit accumulator mantissa vector \bar{a} . Each $Re\{a_k\}$ is acc_real[k], and each $Im\{a_k\}$ is acc_imag[k].

b_real[] and **b_imag**[] together represent the complex 16-bit input mantissa vector \bar{b} . Each $Re\{b_k\}$ is **b_real**[k], and each $Im\{b_k\}$ is **b_imag**[k].

c_real[] and c_imag[] together represent the complex 16-bit input mantissa vector \bar{c} . Each $Re\{c_k\}$ is c_real[k], and each $Im\{c_k\}$ is c_imag[k].

Each of the input vectors must begin at a word-aligned address.

length is the number of elements in each of the vectors.

acc_shr is the signed arithmetic right-shift applied to the accumulators a_k .

 bc_sat is the unsigned arithmetic right-shift applied to the product of b_k and c_k^* before being subtracted from the accumulator.

Operation Performed:

 $\begin{aligned} v_k &\leftarrow Re\{b_k\} \cdot Re\{c_k\} + Im\{b_k\} \cdot Im\{c_k\} \\ s_k &\leftarrow Im\{b_k\} \cdot Re\{c_k\} - Re\{b_k\} \cdot Im\{c_k\} \\ \hat{a}_k &\leftarrow sat_{16}(a_k \cdot 2^{-acc_shr}) \\ Re\{a_k\} &\leftarrow sat_{16}(Re\{\hat{a}_k\} - round(sat_{16}(v_k \cdot 2^{-bc_sat}))) \\ Im\{a_k\} &\leftarrow sat_{16}(Im\{\hat{a}_k\} - round(sat_{16}(s_k \cdot 2^{-bc_sat}))) \\ \text{for } k \in 0 \dots (length - 1) \end{aligned}$

Block Floating-Point

If inputs \bar{b} and \bar{c} are the mantissas of BFP vectors $\bar{b} \cdot 2^{b_exp}$ and $\bar{c} \cdot 2^{c_exp}$, and input \bar{a} is the accumulator BFP vector $\bar{a} \cdot 2^{a_exp}$, then the output values of \bar{a} have the exponent $2^{a_exp+acc_shr}$.

For accumulation to make sense mathematically, bc_sat must be chosen such that $a_exp + acc_shr = b_exp + c_exp + bc_sat$.

The function vect_complex_s16_macc_prepare() can be used to obtain values for a_exp , acc_shr and bc_sat based on the input exponents a_exp , b_exp and c_exp and the input headrooms a_hr , b_hr and c_hr .

See also:

vect_complex_s16_conj_nmacc_prepare

Parameters

- acc_real **[inout]** Real part of complex accumulator \bar{a}
- acc_imag [inout] Imaginary aprt of complex accumulator \bar{a}
- **b_real [in]** Real part of complex input vector \bar{b}

- $b_{imag} [in]$ Imaginary part of complex input vector \overline{b}
- c_real [in] Real part of complex input vector \bar{c}
- c_imag [in] Imaginary part of complex input vector \bar{c}
- length [in] Number of elements in vectors \bar{a} , \bar{b} and \bar{c}
- acc_shr [in] Signed arithmetic right-shift applied to accumulator elements.
- bc_sat [in] Unsigned arithmetic right-shift applied to the products of elements b_k and c_k^\ast

```
Raised if acc_real, acc_imag, b_real, b_imag, c_real or c_imag is not word-aligned (See Note: Vector Alignment)
```

Returns

Headroom of the output vector \bar{a}

headroom_t vect_complex_s16_mul(int16_t a_real[], int16_t a_imag[], const int16_t b_imag[], const int16_t c_real[], const int16_t c_imag[], const unsigned length, const right_shift_t a_shr)

Multiply one complex 16-bit vector element-wise by another.

a_real[] and a_imag[] together represent the complex 16-bit output mantissa vector \bar{a} . Each $Re\{a_k\}$ is a_real[k], and each $Im\{a_k\}$ is a_imag[k].

b_real[] and **b_imag**[] together represent the complex 16-bit input mantissa vector \overline{b} . Each $Re\{b_k\}$ is **b_real**[**k**], and each $Im\{b_k\}$ is **b_imag**[**k**].

c_real[] and c_imag[] together represent the complex 16-bit input mantissa vector \bar{c} . Each $Re\{c_k\}$ is c_real[k], and each $Im\{c_k\}$ is c_imag[k].

Each of the input vectors must begin at a word-aligned address. This operation can be performed safely in-place on inputs b_real[], b_imag[], c_real[] and c_imag[].

length is the number of elements in each of the vectors.

a_shr is the unsigned arithmetic right-shift applied to the 32-bit accumulators holding intermediate results.

Operation Performed:

$$\begin{split} v_k &= \leftarrow Re\{b_k\} \cdot Re\{c_k\} - Im\{b_k\} \cdot Im\{c_k\} \\ s_k &= \leftarrow Im\{b_k\} \cdot Re\{c_k\} + Re\{b_k\} \cdot Im\{c_k\} \\ Re\{a_k\} \leftarrow round(sat_{16}(v_k \cdot 2^{-a_shr})) \\ Im\{a_k\} \leftarrow round(sat_{16}(s_k \cdot 2^{-a_shr})) \\ \text{for } k \in 0 \dots (length - 1) \end{split}$$

Block Floating-Point

If \bar{b} are the complex 16-bit mantissas of a BFP vector $\bar{b} \cdot 2^{b_exp}$ and c is the complex 16-bit mantissas of floating-point value $c \cdot 2^{c_exp}$, then the resulting vector \bar{a} are the mantissas of BFP vector $\bar{a} \cdot 2^{a_exp}$, where $a_exp = b_exp + c_exp + a_shr$.

The function vect_complex_s16_mul_prepare() can be used to obtain values for a_exp and a_shr based on the input exponents b_exp and c_exp and the input headrooms b_hr and c_hr .

See also:

vect_complex_s16_mul_prepare

Parameters

- a_real **[out]** Real part of complex output vector \bar{a}
- a_imag [out] Imaginary aprt of complex output vector \bar{a}
- **b_real [in]** Real part of complex input vector \overline{b}
- b_{imag} [in] Imaginary part of complex input vector \bar{b}
- c_real [in] Real part of complex input vector \bar{c}
- c_imag [in] Imaginary part of complex input vector \bar{c}
- length [in] Number of elements in vectors \bar{a} , \bar{b} and \bar{c}
- a_shr [in] Right-shift applied to 32-bit intermediate results.

Throws ET_LOAD_STORE

Raised if a_real, a_imag, b_real, b_imag, c_real or c_imag is not word-aligned (See *Note: Vector Alignment*)

Returns

Headroom of the output vector \bar{a}

headroom_t vect_complex_s16_real_mul(int16_t a_real[], int16_t a_imag[], const int16_t b_real[], const int16_t b_imag[], const int16_t c_real[], const unsigned length, const right_shift_t a_shr)

Multiply a complex 16-bit vector element-wise by a real 16-bit vector.

a_real[] and a_imag[] together represent the complex 16-bit output mantissa vector \bar{a} . Each $Re\{a_k\}$ is a_real[k], and each $Im\{a_k\}$ is a_imag[k].

b_real[] and **b_imag**[] together represent the complex 16-bit input mantissa vector \overline{b} . Each $Re\{b_k\}$ is **b_real**[k], and each $Im\{b_k\}$ is **b_imag**[k].

c_real[] represents the real 16-bit input mantissa vector \bar{c} .

Each of the input vectors must begin at a word-aligned address. This operation can be performed safely in-place on inputs b_real[], b_imag[] and c_real[].

length is the number of elements in each of the vectors.

a_shr is the unsigned arithmetic right-shift applied to the 32-bit accumulators holding the penultimate results.

Operation Performed:

```
\begin{split} v_k &= \leftarrow Re\{b_k\} \cdot c_k \\ s_k &= \leftarrow Im\{b_k\} \cdot c_k \\ Re\{a_k\} \leftarrow round(sat_{16}(v_k \cdot 2^{-a\_shr})) \\ Im\{a_k\} \leftarrow round(sat_{16}(s_k \cdot 2^{-a\_shr})) \\ \text{for } k \in 0 \dots (length-1) \end{split}
```



Block Floating-Point

If \bar{b} are the complex 16-bit mantissas of a BFP vector $\bar{b} \cdot 2^{b_exp}$ and c is the complex 16-bit mantissa of floating-point value $c \cdot 2^{c_exp}$, then the resulting vector \bar{a} are the mantissas of BFP vector $\bar{a} \cdot 2^{a_exp}$, where $a_exp = b_exp + c_exp + a_shr$.

The function vect_s16_real_mul_prepare() can be used to obtain values for a_exp and a_shr based on the input exponents b_exp and c_exp and the input headrooms b_hr and c_hr .

See also:

vect_complex_s16_real_mul_prepare

Parameters

- a_real **[out]** Real part of complex output vector \bar{a}
- a_imag **[out]** Imaginary aprt of complex output vector \bar{a}
- **b_real [in]** Real part of complex input vector \bar{b}
- b_{imag} [in] Imaginary part of complex input vector \bar{b}
- c_real **[in]** Real part of complex input vector \bar{c}
- length [in] Number of elements in vectors \bar{a} , \bar{b} and \bar{c}
- a_shr [in] Right-shift applied to 32-bit intermediate results.

Throws ET_LOAD_STORE

Raised if a_real, a_imag, b_real, b_imag or c_real is not word-aligned (See *Note: Vector Alignment*)

Returns

Headroom of the output vector \bar{a} .

headroom_t vect_complex_s16_real_scale(int16_t a_real[], int16_t a_imag[], const int16_t b_real[], const int16_t b_imag[], const int16_t c, const unsigned length, const right_shift_t a_shr)

Multiply a complex 16-bit vector by a real scalar.

a_real[] and a_imag[] together represent the complex 16-bit output mantissa vector \bar{a} . Each $Re\{a_k\}$ is a_real[k], and each $Im\{a_k\}$ is a_imag[k].

b_real[] and **b_imag[]** together represent the complex 16-bit input mantissa vector \overline{b} . Each $Re\{b_k\}$ is **b_real[k]**, and each $Im\{b_k\}$ is **b_imag[k]**.

Each of the input vectors must begin at a word-aligned address. This operation can be performed safely in-place on inputs <code>b_real[]</code> and <code>b_imag[]</code>.

c is the real 16-bit input mantissa c.

length is the number of elements in each of the vectors.

a_shr is an unsigned arithmetic right-shift applied to the 32-bit accumulators holding the penultimate results.



$$\begin{split} v_k &= \leftarrow Re\{b_k\} \cdot c \\ s_k &= \leftarrow Im\{b_k\} \cdot c \\ Re\{a_k\} \leftarrow round(sat_{16}(v_k \cdot 2^{-a_shr})) \\ Im\{a_k\} \leftarrow round(sat_{16}(s_k \cdot 2^{-a_shr})) \\ & \text{for } k \in 0 \dots (length-1) \end{split}$$

Block Floating-Point

If \bar{b} are the complex 16-bit mantissas of a BFP vector $\bar{b} \cdot 2^{b_exp}$ and c is the complex 16-bit mantissas of floating-point value $c \cdot 2^{c_exp}$, then the resulting vector \bar{a} are the mantissas of BFP vector $\bar{a} \cdot 2^{a_exp}$, where $a_exp = b_exp + c_exp + a_shr$.

The function vect_complex_s16_real_scale_prepare() can be used to obtain values for a_exp and a_shr based on the input exponents b_exp and c_exp and the input headrooms b_hr and c_hr .

Parameters

- a_real **[out]** Real part of complex output vector \bar{a}
- a_imag **[out]** Imaginary aprt of complex output vector \bar{a}
- **b_real [in]** Real part of complex input vector \bar{b}
- b_{imag} [in] Imaginary part of complex input vector \bar{b}
- c [in] Real input scalar c
- length [in] Number of elements in vectors \bar{a} and \bar{b}
- a_shr [in] Right-shift applied to 32-bit intermediate results.

Throws ET_LOAD_STORE

Raised if a_real, a_imag, b_real, b_imag or c is not word-aligned (See Note: Vector Alignment)

Returns

Headroom of the output vector \bar{a} .

headroom_t vect_complex_s16_scale(int16_t a_real[], int16_t a_imag[], const int16_t b_real[], const int16_t c_real, const int16_t c_imag, const unsigned length, const right_shift_t a_shr)

Multiply a complex 16-bit vector by a complex 16-bit scalar.

a_real[] and a_imag[] together represent the complex 16-bit output mantissa vector \bar{a} . Each $Re\{a_k\}$ is a_real[k], and each $Im\{a_k\}$ is a_imag[k].

b_real[] and **b_imag**[] together represent the complex 16-bit input mantissa vector \overline{b} . Each $Re\{b_k\}$ is **b_real**[k], and each $Im\{b_k\}$ is **b_imag**[k].

Each of the input vectors must begin at a word-aligned address. This operation can be performed safely in-place on inputs <code>b_real[]</code> and <code>b_imag[]</code>.

c_real and c_imag are the real and imaginary parts of the complex 16-bit input mantissa c.

length is the number of elements in each of the vectors.

a_shr is the unsigned arithmetic right-shift applied to the 32-bit accumulators holding the penultimate results.

Operation Performed:

$$\begin{split} v_k &= \leftarrow Re\{b_k\} \cdot Re\{c\} - Im\{b_k\} \cdot Im\{c\} \\ s_k &= \leftarrow Im\{b_k\} \cdot Re\{c\} + Re\{b_k\} \cdot Im\{c\} \\ Re\{a_k\} \leftarrow round(sat_{16}(v_k \cdot 2^{-a_shr})) \\ Im\{a_k\} \leftarrow round(sat_{16}(s_k \cdot 2^{-a_shr})) \\ \text{for } k \in 0 \dots (length-1) \end{split}$$

Block Floating-Point

If \bar{b} are the complex 16-bit mantissas of a BFP vector $\bar{b} \cdot 2^{b_exp}$ and c is the complex 16-bit mantissas of floating-point value $c \cdot 2^{c_exp}$, then the resulting vector \bar{a} are the mantissas of BFP vector $\bar{a} \cdot 2^{a_exp}$, where $a_exp = b_exp + c_exp + a_shr$.

The function vect_complex_s16_scale_prepare() can be used to obtain values for a_exp and a_shr based on the input exponents b_exp and c_exp and the input headrooms b_hr and c_hr .

Parameters

- a_real **[out]** Real part of complex output vector \bar{a}
- a_imag [out] Imaginary aprt of complex output vector \bar{a}
- **b_real [in]** Real part of complex input vector \bar{b}
- b_{imag} [in] Imaginary part of complex input vector \bar{b}
- c_real [in] Real part of complex input scalar c
- c_imag [in] Imaginary part of complex input scalar c
- length **[in]** Number of elements in vectors \bar{a} and \bar{b}
- a_shr [in] Right-shift applied to 32-bit intermediate results

Throws ET_LOAD_STORE

Raised if a_real, a_imag, b_real, b_imag, c_real or c_imag is not word-aligned (See *Note: Vector Alignment*)

Returns

Headroom of the output vector \bar{a} .

Set each element of a complex 16-bit vector to a specified value.

a_real[] and a_imag[] together represent the complex 16-bit output mantissa vector \bar{a} . Each $Re\{a_k\}$ is a_real[k], and each $Im\{a_k\}$ is a_imag[k]. Each must begin at a word-aligned address.

b_real and b_imag are the real and imaginary parts of the complex 16-bit input mantissa b. Each a_real[k] will be set to b_real. Each a_imag[k] will be set to b_imag.

length is the number of elements in a_real[] and a_imag[].

 $\begin{aligned} &Re\{a_k\} \leftarrow Re\{b\} \\ &Im\{a_k\} \leftarrow Im\{b\} \\ & \text{for } k \in 0 \dots (length-1) \end{aligned}$

Block Floating-Point

If *b* is the mantissa of floating-point value $b \cdot 2^{b_exp}$, then the output vector \bar{a} are the mantissas of BFP vector $\bar{a} \cdot 2^{a_exp}$, where $a_exp = b_exp$.

Parameters

- a_real **[out]** Real part of complex output vector \bar{a}
- a_imag [out] Imaginary aprt of complex output vector \bar{a}
- b_real **[in]** Real part of complex input scalar b
- b_imag **[in]** Imaginary part of complex input scalar b
- length [in] Number of elements in vectors \bar{a} and \bar{b}

Throws ET_LOAD_STORE

Raised if a_real or a_imag is not word-aligned (See Note: Vector Alignment)

headroom_t vect_complex_s16_sh1(int16_t a_real[], int16_t a_imag[], const int16_t b_real[], const int16_t b_imag[], const unsigned length, const left_shift_t b_shl)

Left-shift each element of a complex 16-bit vector by a specified number of bits.

a_real[] and a_imag[] together represent the complex 16-bit output mantissa vector \bar{a} . Each $Re\{a_k\}$ is a_real[k], and each $Im\{a_k\}$ is a_imag[k].

b_real[] and **b_imag**[] together represent the complex 16-bit input mantissa vector \overline{b} . Each $Re\{b_k\}$ is **b_real**[k], and each $Im\{b_k\}$ is **b_imag**[k].

Each of the input vectors must begin at a word-aligned address. This operation can be performed safely in-place on inputs <code>b_real[]</code> and <code>b_imag[]</code>.

length is the number of elements in \bar{a} and \bar{b} .

b_shl is the signed arithmetic left-shift applied to each element of \bar{b} .

Operation Performed:

 $\begin{aligned} Re\{a_k\} &\leftarrow sat_{16}(\lfloor Re\{b_k\} \cdot 2^{b_shl} \rfloor) \\ Im\{a_k\} &\leftarrow sat_{16}(\lfloor Im\{b_k\} \cdot 2^{b_shl} \rfloor) \\ \text{for } k \in 0 \dots (length-1) \end{aligned}$

Block Floating-Point

If \bar{b} are the complex 16-bit mantissas of a BFP vector $\bar{b} \cdot 2^{b_exp}$, then the resulting vector \bar{a} are the complex 16-bit mantissas of BFP vector $\bar{a} \cdot 2^{a_exp}$, where $\bar{a} = \bar{b} \cdot 2^{b_shl}$ and $a_exp = b_exp$.



Parameters

- a_real **[out]** Real part of complex output vector \bar{a}
- a_imag [out] Imaginary aprt of complex output vector \bar{a}
- **b_real [in]** Real part of complex input vector \bar{b}
- b_{imag} [in] Imaginary part of complex input vector \bar{b}
- length [in] Number of elements in vectors \bar{a} and \bar{b}
- $b_{shl} [in]$ Left-shift applied to \bar{b}

Throws ET_LOAD_STORE

Raised if a_real, a_imag, b_real or b_imag is not word-aligned (See Note: Vector Alignment)

Returns

Headroom of the output vector \bar{a}

headroom_t vect_complex_s16_shr(int16_t a_real[], int16_t a_imag[], const int16_t b_real[], const int16_t b_imag[], const unsigned length, const right_shift_t b_shr)

Right-shift each element of a complex 16-bit vector by a specified number of bits.

a_real[] and a_imag[] together represent the complex 16-bit output mantissa vector \bar{a} . Each $Re\{a_k\}$ is a_real[k], and each $Im\{a_k\}$ is a_imag[k].

b_real[] and b_imag[] together represent the complex 16-bit input mantissa vector \bar{b} . Each $Re\{b_k\}$ is b_real[k], and each $Im\{b_k\}$ is b_imag[k].

Each of the input vectors must begin at a word-aligned address. This operation can be performed safely in-place on inputs <code>b_real[]</code> and <code>b_imag[]</code>.

length is the number of elements in \bar{a} and \bar{b} .

b_shr is the signed arithmetic right-shift applied to each element of \bar{b} .

Operation Performed:

```
Re\{a_k\} \leftarrow sat_{16}(\lfloor Re\{b_k\} \cdot 2^{-b\_shr}\rfloor)Im\{a_k\} \leftarrow sat_{16}(\lfloor Im\{b_k\} \cdot 2^{-b\_shr}\rfloor)for k \in 0 \dots (length - 1)
```

Block Floating-Point

If \bar{b} are the complex 16-bit mantissas of a BFP vector $\bar{b} \cdot 2^{b_exp}$, then the resulting vector \bar{a} are the complex 16-bit mantissas of BFP vector $\bar{a} \cdot 2^{a_exp}$, where $\bar{a} = \bar{b} \cdot 2^{-b_shr}$ and $a_exp = b_exp$.

- a_real **[out]** Real part of complex output vector \bar{a}
- a_imag **[out]** Imaginary aprt of complex output vector \bar{a}
- **b_real [in]** Real part of complex input vector \bar{b}
- $b_{imag} [in]$ Imaginary part of complex input vector \overline{b}

- length [in] Number of elements in vectors \bar{a} and \bar{b}
- $b_{shr} [in]$ Right-shift applied to \bar{b}

Raised if a_real, a_imag, b_real or b_imag is not word-aligned (See *Note: Vector Alignment*)

Returns

Headroom of the output vector \bar{a}

Get the squared magnitudes of elements of a complex 16-bit vector.

a[] represents the real 16-bit output mantissa vector \bar{a} .

b_real[] and **b_imag**[] together represent the complex 16-bit input mantissa vector \overline{b} . Each $Re\{b_k\}$ is **b_real**[k], and each $Im\{b_k\}$ is **b_imag**[k].

Each of the input vectors must begin at a word-aligned address.

length is the number of elements in each of the vectors.

a_shr is the unsigned arithmetic right-shift applied to the 32-bit accumulators holding the penultimate results.

Operation Performed:

 $a_k \leftarrow ((Re\{b'_k\})^2 + (Im\{b'_k\})^2) \cdot 2^{-a_shr}$ for $k \in 0 \dots (length - 1)$

Block Floating-Point

If \bar{b} are the complex 16-bit mantissas of a BFP vector $\bar{b} \cdot 2^{b_exp}$, then the resulting vector \bar{a} are the real 16-bit mantissas of BFP vector $\bar{a} \cdot 2^{a_exp}$, where $a_exp = 2 \cdot b_exp + a_shr$.

The function vect_complex_s16_squared_mag_prepare() can be used to obtain values for a_exp and a_shr based on the input exponent b_exp and headroom b_hr .

See also:

vect_complex_s16_squared_mag_prepare

- a **[out]** Real output vector \bar{a}
- **b_real [in]** Real part of complex input vector \bar{b}
- b_{imag} [in] Imaginary part of complex input vector \bar{b}
- length [in] Number of elements in vectors \bar{a} and \bar{b}
- a_shr [in] Right-shift appled to 32-bit intermediate results

Raised if a, b_real or b_imag is not word-aligned (See Note: Vector Alignment)

headroom_t vect_complex_s16_sub(int16_t a_real[], int16_t a_imag[], const int16_t b_real[], const int16_t c_real[], const int16_t c_imag[], const unsigned length, const right_shift_t b_shr, const right_shift_t c_shr)

Subtract one complex 16-bit vector from another.

a_real[] and a_imag[] together represent the complex 16-bit output mantissa vector \bar{a} . Each $Re\{a_k\}$ is a_real[k], and each $Im\{a_k\}$ is a_imag[k].

b_real[] and **b_imag**[] together represent the complex 16-bit input mantissa vector \bar{b} . Each $Re\{b_k\}$ is **b_real**[k], and each $Im\{b_k\}$ is **b_imag**[k].

c_real[] and c_imag[] together represent the complex 16-bit input mantissa vector \bar{c} . Each $Re\{c_k\}$ is c_real[k], and each $Im\{c_k\}$ is c_imag[k].

Each of the input vectors must begin at a word-aligned address. This operation can be performed safely in-place on inputs b_real[], b_imag[], c_real[] and c_imag[].

length is the number of elements in each of the vectors.

b_shr and **c_shr** are the signed arithmetic right-shifts applied to each element of \bar{b} and \bar{c} respectively.

Operation Performed:

$$\begin{split} b'_k &\leftarrow sat_{16}(\lfloor b_k \cdot 2^{-b_shr} \rfloor) \\ c'_k &\leftarrow sat_{16}(\lfloor c_k \cdot 2^{-c_shr} \rfloor) \\ Re\{a_k\} &\leftarrow Re\{b'_k\} - Re\{c'_k\} \\ Im\{a_k\} &\leftarrow Im\{b'_k\} - Im\{c'_k\} \\ \text{for } k \in 0 \dots (length-1) \end{split}$$

Block Floating-Point

If \bar{b} and \bar{c} are the complex 16-bit mantissas of BFP vectors $\bar{b} \cdot 2^{b_exp}$ and $\bar{c} \cdot 2^{c_exp}$, then the resulting vector \bar{a} are the complex 16-bit mantissas of BFP vector $\bar{a} \cdot 2^{a_exp}$.

In this case, b_shr and c_shr **must** be chosen so that $a_exp = b_exp + b_shr = c_exp + c_shr$. Adding or subtracting mantissas only makes sense if they are associated with the same exponent.

The function vect_complex_s16_sub_prepare() can be used to obtain values for a_exp , b_shr and c_shr based on the input exponents b_exp and c_exp and the input headrooms b_hr and c_hr .

See also:

vect_complex_s16_sub_prepare

- a_real **[out]** Real part of complex output vector \bar{a}
- a_imag [out] Imaginary aprt of complex output vector \bar{a}
- **b_real [in]** Real part of complex input vector \bar{b}

- $b_{imag} [in]$ Imaginary part of complex input vector \overline{b}
- c_real **[in]** Real part of complex input vector \bar{c}
- c_imag [in] Imaginary part of complex input vector \bar{c}
- length [in] Number of elements in vectors \bar{a} , \bar{b} and \bar{c}
- $b_shr [in]$ Right-shift applied to \bar{b}
- c_shr [in] Right-shift applied to \bar{c}

Raised if a_real, a_imag, b_real, b_imag, c_real or c_imag is not word-aligned (See *Note: Vector Alignment*)

Returns

Headroom of output vector \bar{a} .

Get the sum of elements of a complex 16-bit vector.

b_real[] and **b_imag[]** together represent the complex 16-bit input mantissa vector \overline{b} , and must both begin at a word-aligned address. Each $Re\{b_k\}$ is **b_real[k]**, and each $Im\{b_k\}$ is **b_imag[k]**.

length is the number of elements in \bar{b} .

Operation Performed:

$$\begin{aligned} Re\{a\} &\leftarrow \sum_{k=0}^{length-1} (Re\{b_k\})\\ Im\{a\} &\leftarrow \sum_{k=0}^{length-1} (Im\{b_k\}) \end{aligned}$$

Block Floating-Point

If \bar{b} are the mantissas of BFP vector $\bar{b} \cdot 2^{b_exp}$, then the returned value *a* is the complex 32-bit mantissa of floating-point value $a \cdot 2^{a_exp}$, where $a_exp = b_exp$.

Parameters

- **b_real [in]** Real part of complex input vector \overline{b}
- $b_{imag} [in]$ Imaginary part of complex input vector \overline{b}
- length **[in]** Number of elements in vector \overline{b} .

Throws ET_LOAD_STORE

Raised if b_real or b_imag is not word-aligned (See Note: Vector Alignment)

Returns

a, the 32-bit complex sum of elements in \bar{b} .

void vect_complex_s16_to_vect_complex_s32(complex_s32_t a[], const int16_t b_real[], const int16_t b_imag[], const unsigned length)

Convert a complex 16-bit vector into a complex 32-bit vector.

a[] represents the complex 32-bit output vector \bar{a} . It must begin at a double word (8-byte) aligned address.

b_real[] and **b_imag**[] together represent the complex 16-bit input mantissa vector \overline{b} . Each $Re\{b_k\}$ is **b_real**[k], and each $Im\{b_k\}$ is **b_imag**[k].

The parameter length is the number of elements in each of the vectors.

length is the number of elements in each of the vectors.

Operation Performed:

 $Re\{a_k\} \leftarrow Re\{b_k\}$ $Im\{a_k\} \leftarrow Im\{b_k\}$ for $k \in 0 \dots (length - 1)$

Block Floating-Point

If \bar{b} are the complex 16-bit mantissas of a BFP vector $\bar{b} \cdot 2^{b_exp}$, then the resulting vector \bar{a} are the complex 32-bit mantissas of BFP vector $\bar{a} \cdot 2^{a_exp}$, where $a_exp = b_exp$.

Notes

• The headroom of output vector \bar{a} is not returned by this function. The headroom of the output is always 16 bits greater than the headroom of the input.

Parameters

- a **[out]** Complex output vector \bar{a} .
- **b_real [in]** Real part of complex input vector \overline{b} .
- $b_{imag} [in]$ Imaginary part of complex input vector \overline{b} .
- length **[in]** Number of elements in vectors \bar{a} and \bar{b}

Throws ET_LOAD_STORE

Raised if a is not double-word-aligned (See Note: Vector Alignment)

4.7.7 Complex 32-Bit Vector API

group vect_complex_s32_api

Functions

Add one complex 32-bit vector to another.

a[], b[] and c[] represent the complex 32-bit mantissa vectors \bar{a} , \bar{b} and \bar{c} respectively. Each must begin at a word-aligned address. This operation can be performed safely in-place on b[] or c[].

length is the number of elements in each of the vectors.

b_shr and **c_shr** are the signed arithmetic right-shifts applied to each element of \bar{b} and \bar{c} respectively.

Operation Performed:

 $b'_{k} \leftarrow sat_{32}(\lfloor b_{k} \cdot 2^{-b_shr} \rfloor)$ $c'_{k} \leftarrow sat_{32}(\lfloor c_{k} \cdot 2^{-c_shr} \rfloor)$ $Re\{a_{k}\} \leftarrow Re\{b'_{k}\} + Re\{c'_{k}\}$ $Im\{a_{k}\} \leftarrow Im\{b'_{k}\} + Im\{c'_{k}\}$ for $k \in 0 \dots (length - 1)$

Block Floating-Point

If \bar{b} and \bar{c} are the complex 32-bit mantissas of BFP vectors $\bar{b} \cdot 2^{b_exp}$ and $\bar{c} \cdot 2^{c_exp}$, then the resulting vector \bar{a} are the complex 32-bit mantissas of BFP vector $\bar{a} \cdot 2^{a_exp}$.

In this case, b_shr and c_shr **must** be chosen so that $a_exp = b_exp + b_shr = c_exp + c_shr$. Adding or subtracting mantissas only makes sense if they are associated with the same exponent.

The function vect_complex_s32_add_prepare() can be used to obtain values for a_exp , b_shr and c_shr based on the input exponents b_exp and c_exp and the input headrooms b_hr and c_hr .

See also:

vect_complex_s32_add_prepare

Parameters

- a **[out]** Complex output vector \bar{a}
- ъ **[in]** Complex input vector \bar{b}
- c **[in]** Complex input vector \bar{c}
- length [in] Number of elements in vectors \bar{a} , \bar{b} and \bar{c}
- $b_shr [in]$ Right-shift applied to \bar{b}
- $c_{shr} [in]$ Right-shift applied to \bar{c}

Throws ET_LOAD_STORE

Raised if a, b or c is not word-aligned (See Note: Vector Alignment)

Returns

Headroom of output vector \bar{a} .

Add a scalar to a complex 32-bit vector.

a[] and b[]represent the complex 32-bit mantissa vectors \bar{a} and \bar{b} respectively. Each must begin at a word-aligned address. This operation can be performed safely in-place on b[].

c is the complex scalar c to be added to each element of \bar{b} .

length is the number of elements in each of the vectors.

b_shr is the signed arithmetic right-shift applied to each element of \bar{b} .

Operation Performed:

 $b'_{k} \leftarrow sat_{32}(\lfloor b_{k} \cdot 2^{-b_shr} \rfloor)$ $Re\{a_{k}\} \leftarrow Re\{b'_{k}\} + Re\{c\}$ $Im\{a_{k}\} \leftarrow Im\{b'_{k}\} + Im\{c\}$ for $k \in 0 \dots (length - 1)$

Block Floating-Point

If elements of \bar{b} are the complex mantissas of BFP vector $\bar{b} \cdot 2^{b_exp}$, and c is the mantissa of floatingpoint value $c \cdot 2^{c_exp}$, then the resulting vector \bar{a} are the mantissas of BFP vector $\bar{a} \cdot 2^{a_exp}$.

In this case, b_shr and c_shr **must** be chosen so that $a_exp = b_exp + b_shr = c_exp + c_shr$. Adding or subtracting mantissas only makes sense if they are associated with the same exponent.

The function vect_complex_s32_add_scalar_prepare() can be used to obtain values for a_exp , b_shr and c_shr based on the input exponents b_exp and c_exp and the input headrooms b_hr and c_hr .

Note that c_shr is an output of $vect_complex_s32_add_scalar_prepare()$, but is not a parameter to this function. The c_shr produced by $vect_complex_s32_add_scalar_prepare()$ is to be applied by the user, and the result passed as input c.

See also:

vect_complex_s32_add_scalar_prepare

Parameters

- a **[out]** Complex output vector \bar{a}
- ъ **[in]** Complex input vector \bar{b}
- c **[in]** Complex input scalar c
- length [in] Number of elements in vectors \bar{a} and \bar{b}
- $b_shr [in]$ Right-shift applied to \bar{b}

Throws ET_LOAD_STORE

Raised if a or b is not word-aligned (See Note: Vector Alignment)

Returns

Headroom of output vector \bar{a} .

Multiply one complex 32-bit vector element-wise by the complex conjugate of another.

a[], b[] and c[] represent the 32-bit mantissa vectors \bar{a} , \bar{b} and \bar{c} respectively. Each must begin at a word-aligned address. This operation can be performed safely in-place on b[] or c[].

length is the number of elements in each of the vectors.

b_shr and c_shr are the signed arithmetic right-shifts applied to each element of \bar{b} and \bar{c} respectively.

Operation Performed:

$$\begin{aligned} b'_{k} &\leftarrow sat_{32}(\lfloor b_{k} \cdot 2^{-b_shr} \rfloor) \\ c'_{k} &\leftarrow sat_{32}(\lfloor c_{k} \cdot 2^{-c_shr} \rfloor) \\ Re\{a_{k}\} &\leftarrow (Re\{b'_{k}\} \cdot Re\{c'_{k}\} + Im\{b'_{k}\} \cdot Im\{c'_{k}\}) \cdot 2^{-30} \\ Im\{a_{k}\} &\leftarrow (Im\{b'_{k}\} \cdot Re\{c'_{k}\} - Re\{b'_{k}\} \cdot Im\{c'_{k}\}) \cdot 2^{-30} \\ \text{for } k \in 0 \dots (length - 1) \end{aligned}$$

Block Floating-Point

If \bar{b} are the complex 32-bit mantissas of a BFP vector $\bar{b} \cdot 2^{b_exp}$ and c is the complex 32-bit mantissa of floating-point value $c \cdot 2^{c_exp}$, then the resulting vector \bar{a} are the mantissas of BFP vector $\bar{a} \cdot 2^{a_exp}$, where $a_exp = b_exp + c_exp + a_shr$.

The function vect_complex_s32_conj_mul_prepare() can be used to obtain values for a_exp and a_shr based on the input exponents b_exp and c_exp and the input headrooms b_hr and c_hr .

See also:

vect_complex_s32_conj_mul_prepare

Parameters

- a **[out]** Complex output vector \bar{a}
- ъ **[in]** Complex input vector \bar{b}
- c [in] Complex input vector \bar{c}
- length [in] Number of elements in vectors \bar{a} , \bar{b} and \bar{c}
- $b_{shr} [in]$ Right-shift applied to elements of \bar{b} .
- $c_{shr} [in]$ Right-shift applied to elements of \bar{c} .

Throws ET_LOAD_STORE

Raised if a, b or c is not word-aligned (See Note: Vector Alignment)

Returns

Headroom of the output vector \bar{a}

headroom_t vect_complex_s32_headroom(const *complex_s32_t* x[], const unsigned length) Calculate the headroom of a complex 32-bit array.

The headroom of an N-bit integer is the number of bits that the integer's value may be left-shifted without any information being lost. Equivalently, it is one less than the number of leading sign bits.

The headroom of a $complex_s32_t$ struct is the minimum of the headroom of each of its 32-bit fields, re and im.

The headroom of a $complex_s32_t$ array is the minimum of the headroom of each of its $complex_s32_t$ elements.

This function efficiently traverses the elements of \bar{x} to determine its headroom.

x[] represents the complex 32-bit vector \bar{x} . x[] must begin at a word-aligned address.

length is the number of elements in x[].

Operation Performed:

 $min\{HR_{32}(x_0), HR_{32}(x_1), ..., HR_{32}(x_{length-1})\}$

See also:

vect_s16_headroom, vect_s32_headroom, vect_complex_s16_headroom

Parameters

- $\mathbf{x} [in]$ Complex input vector \bar{x}
- length **[in]** Number of elements in \bar{x}

Throws ET_LOAD_STORE

Raised if x is not word-aligned (See Note: Vector Alignment)

Returns

Headroom of vector $\bar{\boldsymbol{x}}$

headroom_t vect_complex_s32_macc(complex_s32_t acc[], const complex_s32_t b[], const complex_s32_t c[], const unsigned length, const right_shift_t acc_shr, const right_shift_t b_shr, const right_shift_t c_shr)

Multiply one complex 32-bit vector element-wise by another, and add the result to an accumulator.

acc[] represents the complex 32-bit accumulator mantissa vector \bar{a} . Each a_k is acc[k].

b[] and c[] represent the complex 32-bit input mantissa vectors \overline{b} and \overline{c} , where each b_k is **b**[**k**] and each c_k is c[**k**].

Each of the input vectors must begin at a word-aligned address.

length is the number of elements in each of the vectors.

acc_shr, b_shr and c_shr are the signed arithmetic right-shifts applied to input elements a_k , b_k and c_k .

$$\begin{split} \tilde{b}_{k} &\leftarrow sat_{32}(b_{k} \cdot 2^{-b_shr}) \\ \tilde{c}_{k} &\leftarrow sat_{32}(c_{k} \cdot 2^{-c_shr}) \\ \tilde{a}_{k} &\leftarrow sat_{32}(a_{k} \cdot 2^{-acc_shr}) \\ v_{k} &\leftarrow round(sat_{32}((Re\{\tilde{b}_{k}\} \cdot Re\{\tilde{c}_{k}\} - Im\{\tilde{b}_{k}\} \cdot Im\{\tilde{c}_{k}\}) \cdot 2^{-30})) \\ s_{k} &\leftarrow round(sat_{32}((Im\{\tilde{b}_{k}\} \cdot Re\{\tilde{c}_{k}\} + Re\{\tilde{b}_{k}\} \cdot Im\{\tilde{c}_{k}\}) \cdot 2^{-30})) \\ Re\{a_{k}\} &\leftarrow sat_{32}(Re\{\tilde{a}_{k}\} + v_{k}) \\ Im\{a_{k}\} &\leftarrow sat_{32}(Im\{\tilde{a}_{k}\} + s_{k}) \\ &\text{for } k \in 0 \dots (length - 1) \end{split}$$

Block Floating-Point

If inputs \bar{b} and \bar{c} are the mantissas of BFP vectors $\bar{b} \cdot 2^{b_exp}$ and $\bar{c} \cdot 2^{c_exp}$, and input \bar{a} is the accumulator BFP vector $\bar{a} \cdot 2^{a_exp}$, then the output values of \bar{a} have the exponent $2^{a_exp+acc_shr}$.

For accumulation to make sense mathematically, bc_sat must be chosen such that $a_exp + acc_shr = b_exp + c_exp + b_shr + c_shr$.

The function vect_complex_s32_macc_prepare() can be used to obtain values for a_exp , acc_shr , b_shr and c_shr based on the input exponents a_exp , b_exp and c_exp and the input headrooms a_hr , b_hr and c_hr .

See also:

vect_complex_s32_macc_prepare

Parameters

- acc **[inout]** Complex accumulator \bar{a}
- ъ **[in]** Complex input vector \bar{b}
- c **[in]** Complex input vector \bar{c}
- length [in] Number of elements in vectors \bar{a} , \bar{b} and \bar{c}
- acc_shr [in] Signed arithmetic right-shift applied to accumulator elements.
- b_{shr} [in] Signed arithmetic right-shift applied to elements of \bar{b}
- c_shr [in] Signed arithmetic right-shift applied to elements of \bar{c}

Throws ET_LOAD_STORE

Raised if acc, b or c is not word-aligned (See Note: Vector Alignment)

Returns

Headroom of the output vector \bar{a}

Multiply one complex 32-bit vector element-wise by another, and subtract the result from an accumulator.



acc[] represents the complex 32-bit accumulator mantissa vector \bar{a} . Each a_k is acc[k].

b[] and c[] represent the complex 32-bit input mantissa vectors \overline{b} and \overline{c} , where each b_k is **b**[**k**] and each c_k is c[**k**].

Each of the input vectors must begin at a word-aligned address.

length is the number of elements in each of the vectors.

acc_shr, b_shr and c_shr are the signed arithmetic right-shifts applied to input elements a_k , b_k and c_k .

Operation Performed:

$$\begin{split} \tilde{b}_{k} &\leftarrow sat_{32}(b_{k} \cdot 2^{-b_shr}) \\ \tilde{c}_{k} &\leftarrow sat_{32}(c_{k} \cdot 2^{-c_shr}) \\ \tilde{a}_{k} &\leftarrow sat_{32}(a_{k} \cdot 2^{-acc_shr}) \\ v_{k} &\leftarrow round(sat_{32}((Re\{\tilde{b}_{k}\} \cdot Re\{\tilde{c}_{k}\} - Im\{\tilde{b}_{k}\} \cdot Im\{\tilde{c}_{k}\}) \cdot 2^{-30})) \\ s_{k} &\leftarrow round(sat_{32}((Im\{\tilde{b}_{k}\} \cdot Re\{\tilde{c}_{k}\} + Re\{\tilde{b}_{k}\} \cdot Im\{\tilde{c}_{k}\}) \cdot 2^{-30})) \\ Re\{a_{k}\} &\leftarrow sat_{32}(Re\{\tilde{a}_{k}\} - v_{k}) \\ Im\{a_{k}\} &\leftarrow sat_{32}(Im\{\tilde{a}_{k}\} - s_{k}) \\ &\quad \text{for } k \in 0 \dots (length - 1) \end{split}$$

Block Floating-Point

If inputs \bar{b} and \bar{c} are the mantissas of BFP vectors $\bar{b} \cdot 2^{b_exp}$ and $\bar{c} \cdot 2^{c_exp}$, and input \bar{a} is the accumulator BFP vector $\bar{a} \cdot 2^{a_exp}$, then the output values of \bar{a} have the exponent $2^{a_exp+acc_shr}$.

For accumulation to make sense mathematically, bc_sat must be chosen such that $a_exp + acc_shr = b_exp + c_exp + b_shr + c_shr$.

The function vect_complex_s32_macc_prepare() can be used to obtain values for a_exp , acc_shr , b_shr and c_shr based on the input exponents a_exp , b_exp and c_exp and the input headrooms a_hr , b_hr and c_hr .

See also:

vect_complex_s32_nmacc_prepare

- acc **[inout]** Complex accumulator \bar{a}
- ъ **[in]** Complex input vector \bar{b}
- c [in] Complex input vector \bar{c}
- length [in] Number of elements in vectors \bar{a} , \bar{b} and \bar{c}
- acc_shr [in] Signed arithmetic right-shift applied to accumulator elements.
- b_{shr} [in] Signed arithmetic right-shift applied to elements of \bar{b}
- c_shr [in] Signed arithmetic right-shift applied to elements of \bar{c}

Raised if acc, b or c is not word-aligned (See Note: Vector Alignment)

Returns

Headroom of the output vector \bar{a}

Multiply one complex 32-bit vector element-wise by the complex conjugate of another, and add the result to an accumulator.

acc[] represents the complex 32-bit accumulator mantissa vector \bar{a} . Each a_k is acc[k].

b[] and c[] represent the complex 32-bit input mantissa vectors \overline{b} and \overline{c} , where each b_k is **b**[**k**] and each c_k is c[**k**].

Each of the input vectors must begin at a word-aligned address.

length is the number of elements in each of the vectors.

acc_shr, b_shr and c_shr are the signed arithmetic right-shifts applied to input elements a_k , b_k and c_k .

Operation Performed:

$$\begin{split} \tilde{b}_{k} &\leftarrow sat_{32}(b_{k} \cdot 2^{-b_shr}) \\ \tilde{c}_{k} &\leftarrow sat_{32}(c_{k} \cdot 2^{-c_shr}) \\ \tilde{a}_{k} &\leftarrow sat_{32}(a_{k} \cdot 2^{-acc_shr}) \\ v_{k} &\leftarrow round(sat_{32}((Re\{\tilde{b}_{k}\} \cdot Re\{\tilde{c}_{k}\} + Im\{\tilde{b}_{k}\} \cdot Im\{\tilde{c}_{k}\}) \cdot 2^{-30})) \\ s_{k} &\leftarrow round(sat_{32}((Im\{\tilde{b}_{k}\} \cdot Re\{\tilde{c}_{k}\} - Re\{\tilde{b}_{k}\} \cdot Im\{\tilde{c}_{k}\}) \cdot 2^{-30})) \\ Re\{a_{k}\} &\leftarrow sat_{32}(Re\{\tilde{a}_{k}\} + v_{k}) \\ Im\{a_{k}\} &\leftarrow sat_{32}(Im\{\tilde{a}_{k}\} + s_{k}) \\ &\text{for } k \in 0 \dots (length - 1) \end{split}$$

Block Floating-Point

If inputs \bar{b} and \bar{c} are the mantissas of BFP vectors $\bar{b} \cdot 2^{b_exp}$ and $\bar{c} \cdot 2^{c_exp}$, and input \bar{a} is the accumulator BFP vector $\bar{a} \cdot 2^{a_exp}$, then the output values of \bar{a} have the exponent $2^{a_exp+acc_shr}$.

For accumulation to make sense mathematically, bc_sat must be chosen such that $a_exp + acc_shr = b_exp + c_exp + b_shr + c_shr$.

The function vect_complex_s32_conj_macc_prepare() can be used to obtain values for a_exp , acc_shr , b_shr and c_shr based on the input exponents a_exp , b_exp and c_exp and the input head-rooms a_hr , b_hr and c_hr .

See also:

vect_complex_s32_conj_macc_prepare

- acc **[inout]** Complex accumulator \bar{a}
- ъ **[in]** Complex input vector \bar{b}
- c [in] Complex input vector \bar{c}
- length [in] Number of elements in vectors \bar{a} , \bar{b} and \bar{c}
- acc_shr [in] Signed arithmetic right-shift applied to accumulator elements.
- **b_shr [in]** Signed arithmetic right-shift applied to elements of \bar{b}
- c_shr [in] Signed arithmetic right-shift applied to elements of \bar{c}

Raised if acc, b or c is not word-aligned (See Note: Vector Alignment)

Returns

Headroom of the output vector \bar{a}

Multiply one complex 32-bit vector element-wise by the complex conjugate of another, and subtract the result from an accumulator.

acc[] represents the complex 32-bit accumulator mantissa vector \bar{a} . Each a_k is acc[k].

b[] and c[] represent the complex 32-bit input mantissa vectors \overline{b} and \overline{c} , where each b_k is **b**[**k**] and each c_k is c[**k**].

Each of the input vectors must begin at a word-aligned address.

length is the number of elements in each of the vectors.

acc_shr, b_shr and c_shr are the signed arithmetic right-shifts applied to input elements a_k , b_k and c_k .

Operation Performed:

$$\begin{split} \tilde{b}_k &\leftarrow sat_{32}(b_k \cdot 2^{-b_shr}) \\ \tilde{c}_k &\leftarrow sat_{32}(c_k \cdot 2^{-c_shr}) \\ \tilde{a}_k &\leftarrow sat_{32}(a_k \cdot 2^{-acc_shr}) \\ v_k &\leftarrow round(sat_{32}((Re\{\tilde{b}_k\} \cdot Re\{\tilde{c}_k\} + Im\{\tilde{b}_k\} \cdot Im\{\tilde{c}_k\}) \cdot 2^{-30})) \\ s_k &\leftarrow round(sat_{32}((Im\{\tilde{b}_k\} \cdot Re\{\tilde{c}_k\} - Re\{\tilde{b}_k\} \cdot Im\{\tilde{c}_k\}) \cdot 2^{-30})) \\ Re\{a_k\} &\leftarrow sat_{32}(Re\{\tilde{a}_k\} - v_k) \\ Im\{a_k\} &\leftarrow sat_{32}(Im\{\tilde{a}_k\} - s_k) \\ &\quad \text{for } k \in 0 \dots (length - 1) \end{split}$$

Block Floating-Point

If inputs \bar{b} and \bar{c} are the mantissas of BFP vectors $\bar{b} \cdot 2^{b_exp}$ and $\bar{c} \cdot 2^{c_exp}$, and input \bar{a} is the accumulator BFP vector $\bar{a} \cdot 2^{a_exp}$, then the output values of \bar{a} have the exponent $2^{a_exp+acc_shr}$.



For accumulation to make sense mathematically, bc_sat must be chosen such that $a_exp + acc_shr = b_exp + c_exp + b_shr + c_shr$.

The function vect_complex_s32_conj_nmacc_prepare() can be used to obtain values for a_exp , acc_shr , b_shr and c_shr based on the input exponents a_exp , b_exp and c_exp and the input head-rooms a_hr , b_hr and c_hr .

See also:

vect_complex_s32_conj_nmacc_prepare

Parameters

- acc **[inout]** Complex accumulator \bar{a}
- ъ **[in]** Complex input vector \bar{b}
- c [in] Complex input vector \bar{c}
- length [in] Number of elements in vectors \bar{a} , \bar{b} and \bar{c}
- acc_shr [in] Signed arithmetic right-shift applied to accumulator elements.
- b_{shr} **[in]** Signed arithmetic right-shift applied to elements of \bar{b}
- c_shr [in] Signed arithmetic right-shift applied to elements of \bar{c}

Throws ET_LOAD_STORE

Raised if acc, b or c is not word-aligned (See Note: Vector Alignment)

Returns

Headroom of the output vector \bar{a}

headroom_t vect_complex_s32_mag(int32_t a], const complex_s32_t b], const unsigned length, const right_shift_t b_shr, const complex_s32_t *rot_table, const unsigned

table_rows)

Compute the magnitude of each element of a complex 32-bit vector.

a[] represents the real 32-bit output mantissa vector \bar{a} .

b[] represents the complex 32-bit input mantissa vector \bar{b} .

a[] and b[] must each begin at a word-aligned address.

length is the number of elements in each of the vectors.

b_shr is the signed arithmetic right-shift applied to elements of \bar{b} .

rot_table must point to a pre-computed table of complex vectors used in calculating the magnitudes. table_rows is the number of rows in the table. This library is distributed with a default version of the required rotation table. The following symbols can be used to refer to it in user code:

const extern unsigned rot_table32_rows; const extern complex_s32_t rot_table32[30][4];

Faster computation (with reduced precision) can be achieved by generating a smaller version of the table. A python script is provided to generate this table.

Todo:

Point to documentation page on generating this table.

Operation Performed:

$$v_k \leftarrow b_k \cdot 2^{-b_shr}$$
$$a_k \leftarrow \sqrt{\left(Re\{v_k\}\right)^2 + \left(Im\{v_k\}\right)^2} \qquad \qquad \text{for } k \in 0 \dots (length - 1)$$

Block Floating-Point

If \bar{b} are the complex 32-bit mantissas of a BFP vector $\bar{b} \cdot 2^{b_exp}$, then the resulting vector \bar{a} are the real 32-bit mantissas of BFP vector $\bar{a} \cdot 2^{a_exp}$, where $a_exp = b_exp + b_shr$.

The function vect_complex_s32_mag_prepare() can be used to obtain values for a_exp and b_shr based on the input exponent b_exp and headroom b_hr .

See also:

vect_complex_s32_mag_prepare

Parameters

- a **[out]** Real output vector \bar{a}
- ъ **[in]** Complex input vector \bar{b}
- length [in] Number of elements in vectors \bar{a} and \bar{b}
- $b_shr [in]$ Right-shift appled to \bar{b}
- rot_table [in] Pre-computed rotation table required for calculating magnitudes
- table_rows [in] Number of rows in rot_table

Throws ET_LOAD_STORE

Raised if a or b is not word-aligned (See Note: Vector Alignment)

Returns

Headroom of the output vector \bar{a} .

Multiply one complex 32-bit vector element-wise by another.

a[], b[] and c[] represent the 32-bit mantissa vectors \bar{a} , \bar{b} and \bar{c} respectively. Each must begin at a word-aligned address. This operation can be performed safely in-place on b[] or c[].

length is the number of elements in each of the vectors.

b_shr and **c_shr** are the signed arithmetic right-shifts applied to each element of \bar{b} and \bar{c} respectively.

$$\begin{split} b'_{k} &\leftarrow sat_{32}(\lfloor b_{k} \cdot 2^{-b_shr} \rfloor) \\ c'_{k} &\leftarrow sat_{32}(\lfloor c_{k} \cdot 2^{-c_shr} \rfloor) \\ Re\{a_{k}\} &\leftarrow (Re\{b'_{k}\} \cdot Re\{c'_{k}\} - Im\{b'_{k}\} \cdot Im\{c'_{k}\}) \cdot 2^{-30} \\ Im\{a_{k}\} &\leftarrow (Im\{b'_{k}\} \cdot Re\{c'_{k}\} + Re\{b'_{k}\} \cdot Im\{c'_{k}\}) \cdot 2^{-30} \\ \text{for } k \in 0 \dots (length - 1) \end{split}$$

Block Floating-Point

If \bar{b} are the complex 32-bit mantissas of a BFP vector $\bar{b} \cdot 2^{b_exp}$ and c is the complex 32-bit mantissa of floating-point value $c \cdot 2^{c_exp}$, then the resulting vector \bar{a} are the mantissas of BFP vector $\bar{a} \cdot 2^{a_exp}$, where $a_exp = b_exp + c_exp + b_shr + c_shr$.

The function vect_complex_s32_mul_prepare() can be used to obtain values for a_exp , b_shr and c_shr based on the input exponents b_exp and c_exp and the input headrooms b_hr and c_hr .

See also:

vect_complex_s32_mul_prepare

Parameters

- a **[out]** Complex output vector \bar{a}
- ъ **[in]** Complex input vector \bar{b}
- c [in] Complex input vector \bar{c}
- length **[in]** Number of elements in vectors \bar{a} , \bar{b} , and \bar{c}
- **b_shr [in]** Right-shift appled to \bar{b}
- $c_{shr} [in]$ Right-shift appled to \bar{c}

Throws ET_LOAD_STORE

Raised if a, b or c is not word-aligned (See Note: Vector Alignment)

Returns

Headroom of the output vector \bar{a}

Multiply a complex 32-bit vector element-wise by a real 32-bit vector.

a[] and b[] represent the complex 32-bit mantissa vectors \bar{a} and \bar{b} respectively.

c[] represents the real 32-bit mantissa vector \bar{c} .

a[], b[], and c[] each must begin at a word-aligned address. This operation can be performed safely in-place on b[].

length is the number of elements in each of the vectors.

b_shr and **c_shr** are the signed arithmetic right-shifts applied to each element of \bar{b} and \bar{c} respectively.



$$\begin{split} b'_k &\leftarrow sat_{32}(\lfloor b_k \cdot 2^{-b_shr} \rfloor) \\ c'_k &\leftarrow sat_{32}(\lfloor c_k \cdot 2^{-c_shr} \rfloor) \\ Re\{a_k\} &\leftarrow (Re\{b'_k\} \cdot c'_k) \cdot 2^{-30} \\ Im\{a_k\} &\leftarrow (Im\{b'_k\} \cdot c'_k) \cdot 2^{-30} \\ \text{for } k \in 0 \dots (length-1) \end{split}$$

Block Floating-Point

If \bar{b} are the complex 32-bit mantissas of a BFP vector $\bar{b} \cdot 2^{b_exp}$ and c is the complex 32-bit mantissa of floating-point value $c \cdot 2^{c_exp}$, then the resulting vector \bar{a} are the mantissas of BFP vector $\bar{a} \cdot 2^{a_exp}$, where $a_exp = b_exp + c_exp + b_shr + c_shr$.

The function vect_complex_s32_real_mul_prepare() can be used to obtain values for a_exp , b_shr and c_shr based on the input exponents b_exp and c_exp and the input headrooms b_hr and c_hr .

See also:

vect_complex_s32_real_mul_prepare

Parameters

- a **[out]** Complex output vector \bar{a} .
- $\mathbf{b} [in]$ Complex input vector \overline{b} .
- c **[in]** Real input vector \bar{c} .
- length **[in]** Number of elements in vectors \bar{a} , \bar{b} , and \bar{c} .
- $b_shr [in]$ Right-shift appled to \bar{b} .
- $c_{shr} [in]$ Right-shift appled to \bar{c} .

Throws ET_LOAD_STORE

Raised if a, b or c is not word-aligned (See Note: Vector Alignment)

Returns

Headroom of the output vector \bar{a} .

Multiply a complex 32-bit vector by a real scalar.

a[] and b[] represent the complex 32-bit mantissa vectors \bar{a} and \bar{b} respectively.

c represents the real 32-bit scale factor c.

a[] and b[] each must begin at a word-aligned address. This operation can be performed safely in-place on b[].

length is the number of elements in each of the vectors.

b_shr and **c_shr** are the signed arithmetic right-shift applied to each element of \bar{b} and to c.

$$\begin{split} b'_k &\leftarrow sat_{32}(\lfloor b_k \cdot 2^{-b_shr} \rfloor) \\ Re\{a_k\} &\leftarrow Re\{b'_k\} \cdot c \\ Im\{a_k\} &\leftarrow Im\{b'_k\} \cdot c \\ \text{for } k \in 0 \dots (length-1) \end{split}$$

Block Floating-Point

If \bar{b} are the complex 16-bit mantissas of a BFP vector $\bar{b} \cdot 2^{b_exp}$ and c is the complex 16-bit mantissa of floating-point value $c \cdot 2^{c_exp}$, then the resulting vector \bar{a} are the mantissas of BFP vector $\bar{a} \cdot 2^{a_exp}$, where $a_exp = b_exp + c_exp + b_shr + c_shr$.

The function vect_complex_s32_real_scale_prepare() can be used to obtain values for a_exp , b_shr and c_shr based on the input exponents b_exp and c_exp and the input headrooms b_hr and c_hr .

Parameters

- a **[out]** Complex output vector \bar{a}
- ь **[in]** Complex input vector \bar{b}
- c **[in]** Complex input vector \bar{c}
- length **[in]** Number of elements in vectors \bar{a} , \bar{b} , and \bar{c}
- $b_shr [in]$ Right-shift applied to \bar{b}
- $c_{shr} [in]$ Right-shift applied to c

Throws ET_LOAD_STORE

Raised if a or b is not word-aligned (See Note: Vector Alignment)

Returns

Headroom of the output vector \bar{a} .

Multiply a complex 32-bit vector by a complex 32-bit scalar.

a[] and b[] represent the complex 32-bit mantissa vectors \bar{a} and \bar{b} respectively.

c represents the complex 32-bit scale factor c.

a[] and b[] each must begin at a word-aligned address. This operation can be performed safely in-place on b[].

length is the number of elements in each of the vectors.

b_shr and c_shr are the signed arithmetic right-shifts applied to each element of \bar{b} and to c.



$$\begin{split} b'_k &\leftarrow sat_{32}(\lfloor b_k \cdot 2^{-b_shr} \rfloor) \\ Re\{a_k\} &\leftarrow (Re\{v_k\} \cdot Re\{c\} - Im\{v_k\} \cdot Im\{c\}) \cdot 2^{-30} \\ Im\{a_k\} &\leftarrow (Re\{v_k\} \cdot Im\{c\} + Im\{v_k\} \cdot Re\{c\}) \cdot 2^{-30} \\ \text{for } k \in 0 \dots (length - 1) \end{split}$$

Block Floating-Point

If \bar{b} are the complex 32-bit mantissas of a BFP vector $\bar{b} \cdot 2^{b_exp}$ and c is the complex 32-bit mantissa of floating-point value $c \cdot 2^{c_exp}$, then the resulting vector \bar{a} are the mantissas of BFP vector $\bar{a} \cdot 2^{a_exp}$, where $a_exp = b_exp + c_exp + b_shr + c_shr$.

The function vect_complex_s32_mul_prepare() can be used to obtain values for a_exp , b_shr and c_shr based on the input exponents b_exp and c_exp and the input headrooms b_hr and c_hr .

Parameters

- a **[out]** Complex output vector \bar{a} .
- $\mathbf{b} [in]$ Complex input vector \overline{b} .
- c_real **[in]** Real part of c
- c_imag [in] Imaginary part of c
- length **[in]** Number of elements in vectors \bar{a} and \bar{b} .
- $b_shr [in]$ Right-shift appled to \overline{b} .
- $c_{shr} [in]$ Right-shift applied to c.

Throws ET_LOAD_STORE

Raised if a or b is not word-aligned (See Note: Vector Alignment)

Returns

Headroom of the output vector \bar{a} .

void vect_complex_s32_set(complex_s32_t a[], const int32_t b_real, const int32_t b_imag, const unsigned length)

Set each element of a complex 32-bit vector to a specified value.

a[] represents a complex 32-bit vector \bar{a} . a[] must begin at a word-aligned address.

b_real and b_imag are the real and imaginary parts to which each element will be set.

length is the number of elements in a[].

Operation Performed:

 $a_k \leftarrow b_real + j \cdot b_imag$ for $k \in 0 \dots (length - 1)$ where $j^2 = -1$



Block Floating-Point

If *b* is the mantissa of floating-point value $b \cdot 2^{b_exp}$, then the output vector \bar{a} are the mantissas of BFP vector $\bar{a} \cdot 2^{a_exp}$, where $a_exp = b_exp$.

Parameters

- a **[out]** Complex output vector \bar{a}
- **b_real [in]** Value to set real part of elements of \bar{a} to
- b_{imag} [in] Value to set imaginary part of elements of \bar{a} to
- length **[in]** Number of elements in \bar{a}

Throws ET_LOAD_STORE

Raised if a is not word-aligned (See Note: Vector Alignment)

Left-shift each element of a complex 32-bit vector by a specified number of bits.

a[] and b[] represent the complex 32-bit mantissa vectors \bar{a} and \bar{b} respectively. Each must begin at a word-aligned address. This operation can be performed safely in-place on b[].

length is the number of elements in \bar{a} and \bar{b} .

b_shl is the signed arithmetic left-shift applied to each element of \bar{b} .

Operation Performed:

$$\begin{split} Re\{a_k\} &\leftarrow sat_{32}(\lfloor Re\{b_k\} \cdot 2^{b_shl} \rfloor)\\ Im\{a_k\} &\leftarrow sat_{32}(\lfloor Im\{b_k\} \cdot 2^{b_shl} \rfloor)\\ \text{for } k \in 0 \dots (length-1) \end{split}$$

Block Floating-Point

If \bar{b} are the complex 32-bit mantissas of a BFP vector $\bar{b} \cdot 2^{b_exp}$, then the resulting vector \bar{a} are the complex 32-bit mantissas of BFP vector $\bar{a} \cdot 2^{a_exp}$, where $\bar{a} = \bar{b} \cdot 2^{b_shl}$ and $a_exp = b_exp$.

Parameters

- a **[out]** Complex output vector \bar{a}
- b [in] Complex input vector \overline{b}
- length **[in]** Number of elements in vector \bar{b}
- **b_shl [in]** Left-shift applied to \bar{b}

Throws ET_LOAD_STORE

Raised if a or b is not word-aligned (See Note: Vector Alignment)

Returns

Headroom of the output vector \bar{a}

Right-shift each element of a complex 32-bit vector by a specified number of bits.

a[] and b[] represent the complex 32-bit mantissa vectors \bar{a} and \bar{b} respectively. Each must begin at a word-aligned address. This operation can be performed safely in-place on b[].

length is the number of elements in \bar{a} and \bar{b} .

 b_shr is the signed arithmetic right-shift applied to each element of \bar{b} .

Operation Performed:

```
Re\{a_k\} \leftarrow sat_{32}(\lfloor Re\{b_k\} \cdot 2^{-b\_shr}\rfloor)Im\{a_k\} \leftarrow sat_{32}(\lfloor Im\{b_k\} \cdot 2^{-b\_shr}\rfloor)for k \in 0 \dots (length - 1)
```

Block Floating-Point

If \bar{b} are the complex 32-bit mantissas of a BFP vector $\bar{b} \cdot 2^{b_exp}$, then the resulting vector \bar{a} are the complex 32-bit mantissas of BFP vector $\bar{a} \cdot 2^{a_exp}$, where $\bar{a} = \bar{b} \cdot 2^{-b_shr}$ and $a_exp = b_exp$.

Parameters

- a **[out]** Complex output vector \bar{a}
- ъ [in] Complex input vector \bar{b}
- length [in] Number of elements in vector \bar{b}
- $b_{shr} [in]$ Right-shift applied to \bar{b}

Throws ET_LOAD_STORE

Raised if a or b is not word-aligned (See Note: Vector Alignment)

Returns

Headroom of the output vector \bar{a}

Computes the squared magnitudes of elements of a complex 32-bit vector.

a[] represents the complex 32-bit mantissa vector \bar{a} . b[] represents the real 32-bit mantissa vector \bar{b} . Each must begin at a word-aligned address.

length is the number of elements in each of the vectors.

<code>b_shr</code> is the signed arithmetic right-shift appled to each element of \bar{b} .

Operation Performed:

$$\begin{split} b_k' &\leftarrow sat_{32}(\lfloor b_k \cdot 2^{-b_shr} \rfloor) \\ a_k &\leftarrow ((Re\{b_k'\})^2 + (Im\{b_k'\})^2) \cdot 2^{-30} \\ & \text{for } k \in 0 \dots (length-1) \end{split}$$



Block Floating-Point

If \bar{b} are the complex 32-bit mantissas of a BFP vector $\bar{b} \cdot 2^{b_exp}$, then the resulting vector \bar{a} are the real 32-bit mantissas of BFP vector $\bar{a} \cdot 2^{a_exp}$, where $a_exp = 2 \cdot (b_exp + b_shr)$.

The function vect_complex_s32_squared_mag_prepare() can be used to obtain values for a_exp and b_shr based on the input exponent b_exp and headroom b_hr .

See also:

vect_complex_s32_squared_mag_prepare

Parameters

- a **[out]** Complex output vector \bar{a}
- ъ **[in]** Complex input vector \bar{b}
- length [in] Number of elements in vectors \bar{a} and \bar{b}
- **b_shr [in]** Right-shift appled to \bar{b}

Throws ET_LOAD_STORE

Raised if a is not double word-aligned or b is not word-aligned (See Note: Vector Alignment)

Subtract one complex 32-bit vector from another.

a[], b[] and c[] represent the complex 32-bit mantissa vectors \bar{a} , \bar{b} and \bar{c} respectively. Each must begin at a word-aligned address. This operation can be performed safely in-place on b[] or c[].

length is the number of elements in each of the vectors.

b_shr and **c_shr** are the signed arithmetic right-shifts applied to each element of \bar{b} and \bar{c} respectively.

Operation Performed:

 $b'_{k} \leftarrow sat_{32}(\lfloor b_{k} \cdot 2^{-b_shr} \rfloor)$ $c'_{k} \leftarrow sat_{32}(\lfloor c_{k} \cdot 2^{-c_shr} \rfloor)$ $Re\{a_{k}\} \leftarrow Re\{b'_{k}\} - Re\{c'_{k}\}$ $Im\{a_{k}\} \leftarrow Im\{b'_{k}\} - Im\{c'_{k}\}$ for $k \in 0 \dots (length - 1)$

Block Floating-Point

If \bar{b} and \bar{c} are the complex 32-bit mantissas of BFP vectors $\bar{b} \cdot 2^{b_exp}$ and $\bar{c} \cdot 2^{c_exp}$, then the resulting vector \bar{a} are the complex 32-bit mantissas of BFP vector $\bar{a} \cdot 2^{a_exp}$.

In this case, b_shr and c_shr **must** be chosen so that $a_exp = b_exp + b_shr = c_exp + c_shr$. Adding or subtracting mantissas only makes sense if they are associated with the same exponent. The function vect_complex_s32_sub_prepare() can be used to obtain values for a_exp , b_shr and c_shr based on the input exponents b_exp and c_exp and the input headrooms b_hr and c_hr .

See also:

vect_complex_s32_sub_prepare

Parameters

- a **[out]** Complex output vector \bar{a}
- ь **[in]** Complex input vector \bar{b}
- c **[in]** Complex input vector \bar{c}
- length [in] Number of elements in vectors \bar{a} , \bar{b} and \bar{c}
- $b_shr [in]$ Right-shift applied to \bar{b}
- c_shr [in] Right-shift applied to \bar{c}

Throws ET_LOAD_STORE

Raised if a, b or c is not word-aligned (See Note: Vector Alignment)

Returns

Headroom of output vector \bar{a} .

Compute the sum of elements of a complex 32-bit vector.

a is the complex 64-bit mantissa of the resulting sum.

b[] represents the complex 32-bit mantissa vector \bar{b} . **b**[] must begin at a word-aligned address.

length is the number of elements in \bar{b} .

b_shr is the **unsigned** arithmetic right-shift appled to each element of \bar{b} . **b_shr** cannot be negative.

Operation Performed:

$$\begin{split} b_k' &\leftarrow b_k \cdot 2^{-b_shr} \\ Re\{a\} &\leftarrow \sum_{k=0}^{length-1} (Re\{b_k'\}) \\ Im\{a\} &\leftarrow \sum_{k=0}^{length-1} (Im\{b_k'\}) \end{split}$$

Block Floating-Point

If \bar{b} are the mantissas of BFP vector $\bar{b} \cdot 2^{b_exp}$, then a is the complex 64-bit mantissa of floating-point value $a \cdot 2^{a_exp}$, where $a_exp = b_exp + b_shr$.

The function vect_complex_s32_sum_prepare() can be used to obtain values for a_exp and b_shr based on the input exponents b_exp and c_exp and the input headrooms b_hr and c_hr .

Additional Details

Internally the sum accumulates into four separate complex 40-bit accumulators. These accumulators apply symmetric 40-bit saturation logic (with bounds $\pm 2^{39} - 1$) with each added element. At the end, the 4 accumulators are summed together into the 64-bit fields of **a**. No saturation logic is applied at this final step.

In the most extreme case, each b_k may be -2^{31} . 256 of these added into the same accumulator is -2^{39} which would saturate to $-2^{39} + 1$, introducing 1 LSb of error (which may or may not be acceptable given a particular circumstance). The final result for each part then may be as large as $4 \cdot (-2^{39} + 1) = -2^{41} + 4$, each fitting into a 42-bit signed integer.

See also:

vect_complex_s32_sum_prepare

Parameters

- a **[out]** Complex sum a
- **b [in]** Complex input vector \overline{b} .
- length [in] Number of elements in vector \overline{b} .
- $b_shr [in]$ Right-shift appled to \overline{b} .

Throws ET_LOAD_STORE

Raised if b is not word-aligned (See Note: Vector Alignment)

void vect_complex_s32_tail_reverse(complex_s32_t x[], const unsigned length)

Reverses the order of the tail of a complex 32-bit vector.

Reverses the order of elements in the tail of the complex 32-bit vector \bar{x} . The tail of \bar{x} , in this context, is all elements of \bar{x} except for x_0 . In other words, the first element x_0 remains where it is, and the remaining length - 1 elements are rearranged to have their order reversed.

This function is used when performing a forward or inverse FFT on a single sequence of real values (i.e. the mono FFT), and operates in-place on x[].

Parameter Details

x[] represents the complex 32-bit vector \bar{x} , which is both an input to and an output of this function. x[] must begin at a word-aligned address.

length is the number of elements in \bar{x} .

Operation Performed:

 $\begin{array}{l} x_0 \leftarrow x_0 \\ x_k \leftarrow x_{length-k} \\ \text{for } k \in 1 \dots (length-1) \end{array}$



See also:

bfp_fft_forward_mono, bfp_fft_inverse_mono

Parameters

- x [inout] Complex vector to have its tail reversed.
- length **[in]** Number of elements in \bar{x}

Throws ET_LOAD_STORE

Raised if x is not word-aligned (See Note: Vector Alignment)

Get the complex conjugate of a complex 32-bit vector.

The complex conjugate of a complex scalar z = x + yi is $z^* = x - yi$. This function computes the complex conjugate of each element of \bar{b} (negates the imaginary part of each element) and places the result in \bar{a} .

a[] is the complex 32-bit output vector \bar{a} .

b[] is the complex 32-bit input vector \bar{b} .

Both a and b must point to word-aligned addresses.

length is the number of elements in \bar{a} and \bar{b} .

Operation Performed:

 $Re\{a_k\} \leftarrow Re\{b_k\}$ $Im\{a_k\} \leftarrow -Im\{b_k\}$ for $k \in 1 \dots (length - 1)$

Parameters

- a **[out]** Complex 32-bit output vector \bar{a}
- ь [in] Complex 32-bit input vector \bar{b}
- length [in] Number of elements in vectors \bar{a} and \bar{b}

Throws ET_LOAD_STORE

Raised if a or b is not word-aligned (See Note: Vector Alignment)

Returns

Headroom of the output vector \bar{a} .

Convert a complex 32-bit vector into a complex 16-bit vector.

This function converts a complex 32-bit mantissa vector \overline{b} into a complex 16-bit mantissa vector \overline{a} . Conceptually, the output BFP vector $\overline{a} \cdot 2^{a_exp}$ represents the same value as the input BFP vector $\overline{b} \cdot 2^{b_exp}$, only with a reduced bit-depth. In most cases b_{shr} should be $16 - b_{hr}$, where b_{hr} is the headroom of the 32-bit input mantissa vector \bar{b} . The output exponent a_{exp} will then be given by

 $a_exp = b_exp + b_shr$

Parameter Details

a_real[] and a_imag[] together represent the complex 16-bit output mantissa vector \bar{a} , with the real part of each a_k going in a_real[] and the imaginary part going in a_imag[].

b[] represents the complex 32-bit mantissa vector \bar{b} .

a_real[], a_imag[] and b[] must each begin at a word-aligned address.

length is the number of elements in each of the vectors.

b_shr is the signed arithmetic right-shift applied to elements of \bar{b} .

Operation Performed:

 $b'_{k} \leftarrow sat_{16}(\lfloor b_{k} \cdot 2^{-b_shr} \rfloor)$ $Re\{a_{k}\} \leftarrow Re\{b'_{k}\}$ $Im\{a_{k}\} \leftarrow Im\{b'_{k}\}$ for $k \in 0 \dots (length - 1)$

Block Floating-Point

If \bar{b} are the complex 32-bit mantissas of a BFP vector $\bar{b} \cdot 2^{b_exp}$, then the resulting vector \bar{a} are the complex 16-bit mantissas of BFP vector $\bar{a} \cdot 2^{a_exp}$, where $a_exp = b_exp + b_shr$.

See also:

vect_s32_to_vect_s16, vect_complex_s16_to_vect_complex_s32

Parameters

- a_real [out] Real part of complex output vector \bar{a} .
- a_{imag} [out] Imaginary part of complex output vector \bar{a} .
- **b [in]** Complex input vector \overline{b} .
- length [in] Number of elements in vectors \bar{a} and \bar{b}
- $b_{shr} [in]$ Right-shift appled to \bar{b} .

Throws ET_LOAD_STORE

Raised if a_real, a_imag or b are not word-aligned (See Note: Vector Alignment)

4.7.8 Mixed-Precision Vector API

group vect_mixed_api

Functions

void mat_mul_s8_x_s16_yield_s32(int32_t output[], const int8_t matrix[], const int16_t input_vect[], const unsigned M_rows, const unsigned N_cols, int8_t scratch[])

Multiply an 8-bit matrix by a 16-bit vetor for a 32-bit result vector.

This function multiplies an 8-bit $M \times N$ matrix \overline{W} by a 16-bit N-element column vector \overline{v} and returns the result as a 32-bit M-element vector \overline{a} .

output is the output vector \bar{a} .

matrix is the matrix \overline{W} .

input_vect is the vector \bar{v} .

matrix and input_vect must both begin at a word-aligned offsets.

M_rows and N_rows are the dimensions M and N of matrix \overline{W} . M must be a multiple of 16, and N must be a multiple of 32.

scratch is a pointer to a word-aligned buffer that this function may use to store intermediate results. This buffer must be at least N bytes long.

The result of this multiplication is exact, so long as saturation does not occur.

Parameters

- output [inout] The output vector \bar{a}
- matrix **[in]** The weight matrix \bar{W}
- input_vect **[in]** The input vector \bar{v}
- M_rows **[in]** The number of rows M in matrix \overline{W}
- N_cols [in] The number of columns N in matrix \bar{W}
- scratch [in] Scratch buffer required by this function.

Throws ET_LOAD_STORE

Raised if matrix or input_vect is not word-aligned (See Note: Vector Alignment)

unsigned vect_sXX_add_scalar(int32_t a[], const int32_t b[], const unsigned length_bytes, const int32_t c, const int32_t d, const *right_shift_t* b_shr, const unsigned mode_bits)

Add a scalar to a vector.

Add a scalar to a vector. This works for 8, 16 or 32 bits, real or complex.

length_bytes is the total number of bytes to be output. So, for 16-bit vectors, length_bytes is twice the number of elements, whereas for complex 32-bit vectors, length_bytes is 8 times the number of elements.

c and a are the values that populate the internal buffer to be added to the input vector as follows: Internally an 8 word (32 byte) buffer is allocated (on the stack). Even-indexed words are populated with c and odd-indexed words are populated with a. For real vectors, c and a should be the same value — the reason for a is to allow this same function to work for complex 32-bit vectors. This also means that for 16-bit vectors, the value to be added needs to be duplicated in both the higher 2 bytes and lower 2 bytes of the word.

mode_bits should be 0x0000 for 32-bit mode, 0x0100 for 16-bit mode or 0x0200 for 8-bit mode.

4.7.9 16-Bit Vector Prepare Functions

group vect_s16_prepare_api

4.7.10 32-Bit Vector Prepare Functions

group vect_s32_prepare_api

Defines

vect_s32_add_scalar_prepare

Obtain the output exponent and shifts required for a call to *vect_s32_add_scalar()*.

The logic for computing the shifts and exponents of $vect_s32_add_scalar()$ is identical to that for $vect_s32_add()$.

This macro is provided as a convenience to developers and to make the code more readable.

See also:

vect_s32_add_prepare()

vect_s32_nmacc_prepare

Obtain the output exponent and shifts required for a call to vect_s32_nmacc().

The logic for computing the shifts and exponents of $vect_s32_nmacc()$ is identical to that for $vect_s32_macc_prepare()$.

This macro is provided as a convenience to developers and to make the code more readable.

See also:

vect_s32_macc_prepare(), vect_s32_nmacc()

vect_s32_scale_prepare

Obtain the output exponent and shifts required for a call to *vect_s32_scale()*.

The logic for computing the shifts and exponents of $vect_s32_scale()$ is identical to that for $vect_s32_mul()$.

This macro is provided as a convenience to developers and to make the code more readable.

See also:

vect_s32_mul_prepare()

vect_s32_sub_prepare

Obtain the output exponent and shifts required for a call to *vect_s32_sub()*.

The logic for computing the shifts and exponents of $vect_s32_sub()$ is identical to that for $vect_s32_add()$.

This macro is provided as a convenience to developers and to make the code more readable.

See also:

vect_s32_add_prepare()

Functions

void vect_s32_add_prepare(exponent_t *a_exp, right_shift_t *b_shr, right_shift_t *c_shr, const exponent_t b_exp, const exponent_t c_exp, const headroom_t b_hr, const headroom_t c_hr)

Obtain the output exponent and input shifts to add or subtract two 16- or 32-bit BFP vectors.

The block floating-point functions in this library which add or subtract vectors are of the general form:

 $\bar{a} \cdot 2^{a_exp} = \bar{b} \cdot 2^{b_exp} \pm \bar{c} \cdot 2^{c_exp} \}$

 \bar{b} and \bar{c} are the input mantissa vectors with exponents b_exp and c_exp , which are shared by each element of their respective vectors. \bar{a} is the output mantissa vector with exponent a_exp . Two additional properties, b_hr and c_hr , which are the headroom of mantissa vectors \bar{b} and \bar{c} respectively, are required by this function.

In order to avoid any overflows in the output mantissas, the output exponent a_exp must be chosen such that the largest (in the sense of absolute value) possible output mantissa will fit into the allotted space (e.g. 32 bits for vect_s32_add()). Once a_exp is chosen, the input bit-shifts b_shr and c_shr are calculated to achieve that resulting exponent.

This function chooses a_exp to be the minimum exponent known to avoid overflows, given the input exponents (b_exp and c_exp) and input headroom (b_hr and c_hr).

This function is used calculate the output exponent and input bit-shifts for each of the following functions:

- vect_s16_add()
- vect_s32_add()
- vect_s16_sub()
- vect_s32_sub()
- vect_complex_s16_add()
- vect_complex_s32_add()
- vect_complex_s16_sub()
- vect_complex_s32_sub()

Adjusting Output Exponents

If a specific output exponent desired_exp is needed for the result (e.g. for emulating fixed-point arithmetic), the b_shr and c_shr produced by this function can be adjusted according to the following:

```
exponent_t desired_exp = ...; // Value known a priori
right_shift_t new_b_shr = b_shr + (desired_exp - a_exp);
right_shift_t new_c_shr = c_shr + (desired_exp - a_exp);
```

When applying the above adjustment, the following conditions should be maintained:

```
• b_hr + b_shr \ge 0
```

```
• c_hr + c_shr >= 0
```

Be aware that using smaller values than strictly necessary for b_{shr} and c_{shr} can result in saturation, and using larger values may result in unnecessary underflows or loss of precision.

Notes

• If *b_hr* or *c_hr* are unknown, they can be calculated using the appropriate headroom function (e.g. *vect_complex_s16_headroom()* for complex 16-bit vectors) or the value 0 can always be safely used (but may result in reduced precision).

See also:

vect_s16_add, vect_s32_add, vect_s16_sub, vect_s32_sub, vect_complex_s16_add, vect_complex_s32_add, vect_complex_s16_sub, vect_complex_s32_sub

Parameters

- a_exp [out] Output exponent associated with output mantissa vector \bar{a}
- $b_{shr} [out]$ Signed arithmetic right-shift to be applied to elements of \overline{b} . Used by the function which computes the output mantissas \overline{a}
- $c_{shr} [out]$ Signed arithmetic right-shift to be applied to elements of \bar{c} . Used by the function which computes the output mantissas \bar{a}
- **b_exp [in]** Exponent of BFP vector \bar{b}
- c_exp [in] Exponent of BFP vector \bar{c}
- $b_hr [in]$ Headroom of BFP vector \bar{b}
- c_hr [in] Headroom of BFP vector \bar{c}

Obtain the output exponent, input shift and modified bounds used by vect_s32_clip().

This function is used in conjunction with *vect_s32_clip()* to bound the elements of a 32-bit BFP vector to a specified range.

This function computes a_exp, b_shr, lower_bound and upper_bound.

a_exp is the exponent associated with the 32-bit mantissa vector \bar{a} computed by vect_s32_clip().

b_shr is the shift parameter required by vect_s32_clip() to achieve the output exponent a_exp.

lower_bound and upper_bound are the 32-bit mantissas which indicate the lower and upper clipping bounds respectively. The values are modified by this function, and the resulting values should be passed along to vect_s32_clip().

b_exp is the exponent associated with the input mantissa vector \bar{b} .

bound_exp is the exponent associated with the bound mantissas lower_bound and upper_bound respectively.

b_hr is the headroom of \overline{b} . If unknown, it can be obtained using vect_s32_headroom(). Alternatively, the value 0 can always be safely used (but may result in reduced precision).

See also:

vect_s32_clip

Parameters

- a_exp [out] Exponent associated with output mantissa vector \bar{a}
- **b_shr [out]** Signed arithmetic right-shift for \overline{b} used by vect_s32_clip()
- lower_bound [inout] Lower bound of clipping range
- upper_bound [inout] Upper bound of clipping range
- $b_{exp} [in]$ Exponent associated with input mantissa vector \bar{b}
- bound_exp [in] Exponent associated with clipping bounds lower_bound and upper_bound
- $b_hr [in]$ Headroom of input mantissa vector \bar{b}

void vect_s32_dot_prepare(exponent_t *a_exp, right_shift_t *b_shr, right_shift_t *c_shr, const exponent_t b_exp, const exponent_t c_exp, const headroom_t b_hr, const headroom_t c_hr, const unsigned length)

Obtain the output exponent and input shift used by vect_s32_dot().

This function is used in conjunction with *vect_s32_dot()* to compute the inner product of two 32-bit BFP vectors.

This function computes a_exp, b_shr and c_shr.

a_exp is the exponent associated with the 64-bit mantissa *a* returned by vect_s32_dot(), and must be chosen to be large enough to avoid saturation when *a* is computed. To maximize precision, this function chooses a_exp to be the smallest exponent known to avoid saturation (see exception below). The a_exp chosen by this function is derived from the exponents and headrooms associated with the input vectors.

b_shr and **c_shr** are the shift parameters required by vect_s32_dot() to achieve the chosen output exponent **a_exp**.

b_exp and **c_exp** are the exponents associated with the input mantissa vectors \overline{b} and \overline{c} respectively.

b_hr and **c_hr** are the headroom of \bar{b} and \bar{c} respectively. If either is unknown, they can be obtained using vect_s32_headroom(). Alternatively, the value 0 can always be safely used (but may result in reduced precision).

length is the number of elements in the input mantissa vectors \bar{b} and \bar{c} .



Adjusting Output Exponents

If a specific output exponent desired_exp is needed for the result (e.g. for emulating fixed-point arithmetic), the b_shr and c_shr produced by this function can be adjusted according to the following:

```
exponent_t desired_exp = ...; // Value known a priori
right_shift_t new_b_shr = b_shr + (desired_exp - a_exp);
right_shift_t new_c_shr = c_shr + (desired_exp - a_exp);
```

When applying the above adjustment, the following conditions should be maintained:

• b_hr + b_shr >= 0

• $c_hr + c_shr >= 0$

Be aware that using smaller values than strictly necessary for b_shr or c_shr can result in saturation, and using larger values may result in unnecessary underflows or loss of precision.

See also:

vect_s32_dot

Parameters

- a_exp [out] Exponent associated with output mantissa a
- **b_shr [out]** Signed arithmetic right-shift for \overline{b} used by vect_s32_dot()
- c_shr **[out]** Signed arithmetic right-shift for \bar{c} used by vect_s32_dot()
- b_{exp} [in] Exponent associated with input mantissa vector \bar{b}
- c_exp [in] Exponent associated with input mantissa vector \bar{b}
- $b_hr [in]$ Headroom of input mantissa vector \bar{b}
- c_hr [in] Headroom of input mantissa vector \bar{b}
- length **[in]** Number of elements in vectors \bar{b} and \bar{c}

Obtain the output exponent and input shift used by vect_s32_energy().

This function is used in conjunction with vect_s32_energy() to compute the inner product of a 32-bit BFP vector with itself.

This function computes a_exp and b_shr.

a_exp is the exponent associated with the 64-bit mantissa *a* returned by vect_s32_energy(), and must be chosen to be large enough to avoid saturation when *a* is computed. To maximize precision, this function chooses a_exp to be the smallest exponent known to avoid saturation (see exception below). The a_exp chosen by this function is derived from the exponent and headroom associated with the input vector.

b_shr is the shift parameter required by *vect_s32_energy()* to achieve the chosen output exponent a_exp.

b_exp is the exponent associated with the input mantissa vector \bar{b} .

b_hr is the headroom of \overline{b} . If it is unknown, it can be obtained using vect_s32_headroom(). Alternatively, the value 0 can always be safely used (but may result in reduced precision).

length is the number of elements in the input mantissa vector \bar{b} .

Adjusting Output Exponents

If a specific output exponent desired_exp is needed for the result (e.g. for emulating fixed-point arithmetic), the b_shr produced by this function can be adjusted according to the following:

```
exponent_t desired_exp = ...; // Value known a priori
right_shift_t new_b_shr = b_shr + (desired_exp - a_exp);
```

When applying the above adjustment, the following condition should be maintained:

• b_hr + b_shr >= 0

Be aware that using smaller values than strictly necessary for b_shr can result in saturation, and using larger values may result in unnecessary underflows or loss of precision.

See also:

vect_s32_energy

Parameters

- a_exp [out] Exponent of outputs of vect_s32_energy()
- **b_shr [out]** Right-shift to be applied to elements of \bar{b}
- length **[in]** Number of elements in vector \bar{b}
- b_exp [in] Exponent of vector{b}
- b_hr [in] Headroom of vector{b}

void vect_s32_inverse_prepare(exponent_t *a_exp, unsigned *scale, const int32_t b[], const exponent_t b_exp, const unsigned length)

Obtain the output exponent and scale used by vect_s32_inverse().

This function is used in conjunction with <u>vect_s32_inverse()</u> to compute the inverse of elements of a 32-bit BFP vector.

This function computes a_exp and scale.

 a_exp is the exponent associated with output mantissa vector \bar{a} , and must be chosen to avoid overflow in the smallest element of the input vector, which when inverted becomes the largest output element. To maximize precision, this function chooses a_exp to be the smallest exponent known to avoid saturation. The a_exp chosen by this function is derived from the exponent and smallest element of the input vector.

scale is a scaling parameter used by vect_s32_inverse() to achieve the chosen output exponent.

b[] is the input mantissa vector \overline{b} .

b_exp is the exponent associated with the input mantissa vector \overline{b} .

length is the number of elements in \bar{b} .

See also:

vect_s32_inverse

Parameters

- a_exp **[out]** Exponent of output vector \bar{a}
- scale [out] Scale factor to be applied when computing inverse
- ъ **[in]** Input vector \bar{b}
- $b_exp [in]$ Exponent of \bar{b}
- length [in] Number of elements in vector \bar{b}

Obtain the output exponent and shifts needed by vect_s32_macc().

This function is used in conjunction with <u>vect_s32_macc()</u> to perform an element-wise multiplyaccumlate of 32-bit BFP vectors.

This function computes new_acc_exp, acc_shr, b_shr and c_shr, which are selected to maximize precision in the resulting accumulator vector without causing saturation of final or intermediate values. Normally the caller will pass these outputs to their corresponding inputs of vect_s32_macc().

 acc_exp is the exponent associated with the accumulator mantissa vector \bar{a} prior to the operation, whereas new_acc_exp is the exponent corresponding to the updated accumulator vector.

b_exp and **c_exp** are the exponents associated with the complex input mantissa vectors \bar{b} and \bar{c} respectively.

acc_hr, b_hr and c_hr are the headrooms of \bar{a} , \bar{b} and \bar{c} respectively. If the headroom of any of these vectors is unknown, it can be obtained by calling vect_s32_headroom(). Alternatively, the value 0 can always be safely used (but may result in reduced precision).

Adjusting Output Exponents

If a specific output exponent desired_exp is needed for the result (e.g. for emulating fixed-point arithmetic), the acc_shr and bc_sat produced by this function can be adjusted according to the following:

// Presumed to be set somewhere
exponent_t acc_exp, b_exp, c_exp;
headroom_t acc_hr, b_hr, c_hr;
exponent_t desired_exp;

. . .

(continues on next page)



```
(continued from previous page)
```

// acc_shr, b_shr and c_shr may now be used in a call to vect_s32_macc() $\,$

When applying the above adjustment, the following conditions should be maintained:

- acc_shr > -acc_hr (Shifting any further left may cause saturation)
- b_shr => -b_hr (Shifting any further left may cause saturation)
- c_shr => -c_hr (Shifting any further left may cause saturation)

It is up to the user to ensure any such modification does not result in saturation or unacceptable loss of precision.

See also:

vect_s32_macc

Parameters

- new_acc_exp **[out]** Exponent associated with output mantissa vector \bar{a} (after macc)
- acc_shr **[out]** Signed arithmetic right-shift used for \bar{a} in vect_s32_macc()
- **b_shr [out]** Signed arithmetic right-shift used for \bar{b} in vect_s32_macc()
- c_shr **[out]** Signed arithmetic right-shift used for \bar{c} in vect_s32_macc()
- acc_exp [in] Exponent associated with input mantissa vector \bar{a} (before macc)
- b_{exp} [in] Exponent associated with input mantissa vector \bar{b}
- c_{exp} [in] Exponent associated with input mantissa vector \bar{c}
- acc_hr [in] Headroom of input mantissa vector \bar{a} (before macc)
- $b_hr [in]$ Headroom of input mantissa vector \bar{b}
- c_hr [in] Headroom of input mantissa vector \bar{c}

void vect_s32_mul_prepare(exponent_t *a_exp, right_shift_t *b_shr, right_shift_t *c_shr, const exponent_t b_exp, const exponent_t c_exp, const headroom_t b_hr, const headroom_t c_hr)

Obtain the output exponent and input shifts used by vect_s32_mul().

This function is used in conjunction with *vect_s32_mul(*) to perform an element-wise multiplication of two 32-bit BFP vectors.



This function computes a_exp, b_shr, c_shr.

a_exp is the exponent associated with mantissa vector \bar{a} , and must be chosen to be large enough to avoid overflow when elements of \bar{a} are computed. To maximize precision, this function chooses **a_exp** to be the smallest exponent known to avoid saturation (see exception below). The **a_exp** chosen by this function is derived from the exponents and headrooms of associated with the input vectors.

b_shr and **c_shr** are the shift parameters required by *vect_complex_s32_mul()* to achieve the chosen output exponent **a_exp**.

b_exp and **c_exp** are the exponents associated with the input mantissa vectors \overline{b} and \overline{c} respectively.

b_hr and **c_hr** are the headroom of \overline{b} and \overline{c} respectively. If the headroom of \overline{b} or \overline{c} is unknown, they can be obtained by calling vect_s32_headroom(). Alternatively, the value 0 can always be safely used (but may result in reduced precision).

Adjusting Output Exponents

If a specific output exponent desired_exp is needed for the result (e.g. for emulating fixed-point arithmetic), the b_shr and c_shr produced by this function can be adjusted according to the following:

```
exponent_t desired_exp = ...; // Value known a priori
right_shift_t new_b_shr = b_shr + (desired_exp - a_exp);
right_shift_t new_c_shr = c_shr + (desired_exp - a_exp);
```

When applying the above adjustment, the following conditions should be maintained:

• $b_hr + b_shr \ge 0$

• $c_hr + c_shr \ge 0$

Be aware that using smaller values than strictly necessary for **b_shr** and **c_shr** can result in saturation, and using larger values may result in unnecessary underflows or loss of precision.

Notes

• Using the outputs of this function, an output mantissa which would otherwise be INT32_MIN will instead saturate to -INT32_MAX. This is due to the symmetric saturation logic employed by the VPU and is a hardware feature. This is a corner case which is usually unlikely and results in 1 LSb of error when it occurs.

See also:

vect_s32_mul

Parameters

- a_exp [out] Exponent of output elements of vect_s32_mul()
- b_{shr} [out] Right-shift to be applied to elements of \bar{b}
- c_shr **[out]** Right-shift to be applied to elemeths of \bar{c}

- $b_exp [in]$ Exponent of \bar{b}
- c_exp **[in]** Exponent of \bar{c}
- $b_hr [in]$ Headroom of \bar{b}
- c_hr **[in]** Headroom of \bar{c}

Obtain the output exponent and shift parameter used by vect_s32_sqrt().

This function is used in conjunction withx vect_s32_sqrt() to compute the square root of elements of a 32-bit BFP vector.

This function computes a_exp and b_shr.

a_exp is the exponent associated with output mantissa vector \bar{a} , and should be chosen to maximize the precision of the results. To that end, this function chooses **a_exp** to be the smallest exponent known to avoid saturation of the resulting mantissa vector \bar{a} . It is derived from the exponent and headroom of the input BFP vector.

b_shr is the shift parameter required by vect_s32_sqrt() to achieve the chosen output exponent **a_exp**.

b_exp is the exponent associated with the input mantissa vector \bar{b} .

b_hr is the headroom of \bar{b} . If it is unknown, it can be obtained using vect_s32_headroom(). Alternatively, the value 0 can always be safely used (but may result in reduced precision).

Adjusting Output Exponents

If a specific output exponent desired_exp is needed for the result (e.g. for emulating fixed-point arithmetic), the b_shr produced by this function can be adjusted according to the following:

```
exponent_t a_exp;
right_shift_t b_shr;
vect_s16_mul_prepare(&a_exp, &b_shr, b_exp, c_exp, b_hr, c_hr);
exponent_t desired_exp = ...; // Value known a priori
b_shr = b_shr + (desired_exp - a_exp);
a_exp = desired_exp;
```

When applying the above adjustment, the following condition should be maintained:

• $b_hr + b_shr \ge 0$

Be aware that using smaller values than strictly necessary for **b_shr** can result in saturation, and using larger values may result in unnecessary underflows or loss of precision.

Also, if a larger exponent is used than necessary, a larger depth parameter (see vect_s32_sqrt()) will be required to achieve the same precision, as the results are computed bit by bit, starting with the most significant bit.

See also:

vect_s32_sqrt

Parameters

- a_exp [out] Exponent of outputs of vect_s32_sqrt()
- **b_shr [out]** Right-shift to be applied to elements of \bar{b}
- b_exp [in] Exponent of vector{b}
- b_hr [in] Headroom of vector{b}

```
void vect_2vec_prepare(exponent_t *a_exp, right_shift_t *b_shr, right_shift_t *c_shr, const exponent_t
b_exp, const exponent_t c_exp, const headroom_t b_hr, const headroom_t c_hr,
const headroom_t extra_operand_hr)
```

Obtain the output exponent and input shifts required to perform a binary add-like operation.

This function computes the output exponent and input shifts required for BFP operations which take two vectors as input, where the operation is "add-like".

Here, "add-like" operations are loosely defined as those which require input vectors to share an exponent before their mantissas can be meaningfully used to perform that operation.

For example, consider adding $3 \cdot 2^x + 4 \cdot 2^y$. If x = y, then the mantissas can be added directly to get a meaningful result $(3 + 4) \cdot 2^x$. If $x \neq y$ however, adding the mantissas together is meaningless. Before the mantissas can be added in this case, one or both of the input mantissas must be shifted so that the representations correspond to the same exponent. Likewise, similar logic applies to binary comparisons.

This is in contrast to a "multiply-like" operation, which does not have this same requirement (e.g. $a \cdot 2^x \cdot b \cdot 2^y = ab \cdot 2^{x+y}$, regardless of whether x = y).

For a general operation like:

 $\bar{a} \cdot 2^{a_exp} = \bar{b} \cdot 2^{b_exp} \oplus \bar{c} \cdot 2^{c_exp}$

 \bar{b} and \bar{c} are the input mantissa vectors with exponents b_exp and c_exp , which are shared by each element of their respective vectors. \bar{a} is the output mantissa vector with exponent a_exp . Two additional properties, b_hr and c_hr , which are the headroom of mantissa vectors \bar{b} and \bar{c} respectively, are required by this function.

In addition to a_exp , this function computes b_shr and c_shr , signed arithmetic right-shifts applied to the mantissa vectors \bar{b} and \bar{c} so that the add-like \oplus operation can be applied.

This function chooses a_exp to be the minimum exponent which can be used to express both \overline{B} and \overline{C} without saturation of their mantissas, and which leaves both \overline{b} and \overline{c} with at least extra_operand_hr bits of headroom. The shifts b_shr and c_shr are derived from a_exp using b_exp and c_exp .

Adjusting Output Exponents

If a specific output exponent desired_exp is needed for the result (e.g. for emulating fixed-point arithmetic), the b_shr and c_shr produced by this function can be adjusted according to the following:

```
exponent_t desired_exp = ...; // Value known a priori
right_shift_t new_b_shr = b_shr + (desired_exp - a_exp);
right_shift_t new_c_shr = c_shr + (desired_exp - a_exp);
```

When applying the above adjustment, the following conditions should be maintained:

• b_hr + b_shr >= 0
• c_hr + c_shr >= 0



Be aware that using smaller values than strictly necessary for **b_shr** and **c_shr** can result in saturation, and using larger values may result in unnecessary underflows or loss of precision.

Notes

• If *b_hr* or *c_hr* are unknown, they can be calculated using the appropriate headroom function (e.g. vect_complex_s16_headroom() for complex 16-bit vectors) or the value 0 can always be safely used (but may result in reduced precision).

Parameters

- a_exp [out] Output exponent associated with output mantissa vector \bar{a}
- **b_shr [out]** Signed arithmetic right-shift to be applied to elements of \overline{b} . Used by the function which computes the output mantissas \overline{a}
- $c_{shr} [out]$ Signed arithmetic right-shift to be applied to elements of \bar{c} . Used by the function which computes the output mantissas \bar{a}
- $b_{exp} [in]$ Exponent of BFP vector \bar{b}
- $c_{exp} [in]$ Exponent of BFP vector \bar{c}
- $b_hr [in]$ Headroom of BFP vector \bar{b}
- c_hr [in] Headroom of BFP vector \bar{c}
- extra_operand_hr [in] The minimum amount of headroom that will be left in the mantissa vectors following the arithmetic right-shift, as required by some operations.

4.7.11 16-Bit Complex Vector Prepare Functions

group vect_complex_s16_prepare_api

Defines

vect_complex_s16_add_prepare

Obtain the output exponent and shifts required for a call to *vect_complex_s16_add()*.

The logic for computing the shifts and exponents of *vect_complex_s16_add()* is identical to that for *vect_s32_add()*.

This macro is provided as a convenience to developers and to make the code more readable.

See also:

vect_s32_add_prepare()

$\verb|vect_complex_s16_add_scalar_prepare||$

Obtain the output exponent and shifts required for a call to *vect_complex_s16_add_scalar()*.

The logic for computing the shifts and exponents of $vect_complex_s16_add_scalar()$ is identical to that for $vect_s32_add()$.

This macro is provided as a convenience to developers and to make the code more readable.

See also:

vect_s16_add_prepare()

vect_complex_s16_conj_mul_prepare

Obtain the output exponent and shifts required for a call to *vect_complex_s16_conj_mul()*.

The logic for computing the shifts and exponents of *vect_complex_s16_conj_mul()* is identical to that for *vect_complex_s16_mul()*.

This macro is provided as a convenience to developers and to make the code more readable.

See also:

vect_complex_s16_mul_prepare()

vect_complex_s16_nmacc_prepare

Obtain the output exponent and shifts required for a call to vect_complex_s16_nmacc().

The logic for computing the shifts and exponents of *vect_complex_s16_nmacc()* is identical to that for *vect_complex_s16_macc()*.

This macro is provided as a convenience to developers and to make the code more readable.

See also:

vect_complex_s16_macc_prepare(), vect_complex_s16_nmacc()

vect_complex_s16_conj_macc_prepare

Obtain the output exponent and shifts required for a call to vect_complex_s16_conj_macc().

The logic for computing the shifts and exponents of *vect_complex_s16_conj_macc()* is identical to that for *vect_complex_s16_macc()*.

This macro is provided as a convenience to developers and to make the code more readable.

See also:

vect_complex_s16_macc_prepare(), vect_complex_s16_conj_macc()

vect_complex_s16_conj_nmacc_prepare

Obtain the output exponent and shifts required for a call to vect_complex_s16_conj_nmacc().

The logic for computing the shifts and exponents of *vect_complex_s16_conj_nmacc()* is identical to that for *vect_complex_s16_macc()*.

This macro is provided as a convenience to developers and to make the code more readable.

See also:

vect_complex_s16_macc_prepare(), vect_complex_s16_conj_nmacc()

vect_complex_s16_mag_prepare

Obtain the output exponent and shifts required for a call to *vect_complex_s16_mag()*.

The logic for computing the shifts and exponents of *vect_complex_s16_mag()* is identical to that for *vect_complex_s32_mag()*.

This macro is provided as a convenience to developers and to make the code more readable.

See also:

vect_complex_s32_mag_prepare()

vect_complex_s16_real_scale_prepare

Obtain the output exponent and shifts required for a call to vect_complex_s16_real_scale().

The logic for computing the shifts and exponents of *vect_complex_s16_real_scale()* is identical to that for *vect_s32_scale()*.

This macro is provided as a convenience to developers and to make the code more readable.

See also:

vect_s16_scale_prepare()

vect_complex_s16_scale_prepare

Obtain the output exponent and shifts required for a call to *vect_complex_s16_scale()*.

The logic for computing the shifts and exponents of *vect_complex_s16_scale()* is identical to that for *vect_complex_s32_mul()*.

This macro is provided as a convenience to developers and to make the code more readable.

See also:

vect_complex_s16_mul_prepare()

vect_complex_s16_sub_prepare

Obtain the output exponent and shifts required for a call to *vect_complex_s16_sub()*.

The logic for computing the shifts and exponents of $vect_complex_s16_sub()$ is identical to that for $vect_s32_add()$.

This macro is provided as a convenience to developers and to make the code more readable.

See also:

vect_s32_add_prepare()

Functions

Obtain the output exponent and shifts needed by vect_complex_s16_macc().

This function is used in conjunction with <u>vect_complex_s16_macc()</u> to perform an element-wise multiply-accumlate of complex 16-bit BFP vectors.

This function computes new_acc_exp and acc_shr and bc_sat, which are selected to maximize precision in the resulting accumulator vector without causing saturation of final or intermediate values. Normally the caller will pass these outputs to their corresponding inputs of vect_complex_s16_macc().

 acc_exp is the exponent associated with the accumulator mantissa vector \bar{a} prior to the operation, whereas new_acc_exp is the exponent corresponding to the updated accumulator vector.

b_exp and c_exp are the exponents associated with the complex input mantissa vectors \bar{b} and \bar{c} respectively.

acc_hr, b_hr and c_hr are the headrooms of \bar{a} , \bar{b} and \bar{c} respectively. If the headroom of any of these vectors is unknown, it can be obtained by calling vect_complex_s16_headroom(). Alternatively, the value 0 can always be safely used (but may result in reduced precision).

Adjusting Output Exponents

If a specific output exponent desired_exp is needed for the result (e.g. for emulating fixed-point arithmetic), the acc_shr and bc_sat produced by this function can be adjusted according to the following:

// acc_shr and bc_sat may now be used in a call to vect_complex_s16_macc()

When applying the above adjustment, the following conditions should be maintained:

- bc_sat >= 0 (bc_sat is an unsigned right-shift)
- acc_shr > -acc_hr (Shifting any further left may cause saturation)

It is up to the user to ensure any such modification does not result in saturation or unacceptable loss of precision.

See also:

vect_complex_s16_macc

Parameters

- new_acc_exp **[out]** Exponent associated with output mantissa vector \bar{a} (after macc)
- acc_shr **[out]** Signed arithmetic right-shift used for \bar{a} in vect_complex_s16_macc()
- $bc_sat [out]$ Unsigned arithmetic right-shift applied to the product of elements b_k and c_k in vect_complex_s16_macc()
- acc_exp [in] Exponent associated with input mantissa vector \bar{a} (before macc)
- b_{exp} [in] Exponent associated with input mantissa vector \bar{b}
- c_exp [in] Exponent associated with input mantissa vector \bar{c}
- $acc_hr [in]$ Headroom of input mantissa vector \bar{a} (before macc)
- $b_hr [in]$ Headroom of input mantissa vector \bar{b}
- $c_hr [in]$ Headroom of input mantissa vector \bar{c}

void vect_complex_s16_mul_prepare(exponent_t *a_exp, right_shift_t *a_shr, const exponent_t b_exp,

const exponent_t c_exp, const headroom_t b_hr, const headroom_t c_hr)

Obtain the output exponent and output shift used by vect_complex_s16_mul() and vect_complex_s16_conj_mul().

This function is used in conjunction with <u>vect_complex_s16_mul()</u> to perform a complex element-wise multiplication of two complex 16-bit BFP vectors.

This function computes a_exp and a_shr.

a_exp is the exponent associated with mantissa vector \bar{a} , and must be chosen to be large enough to avoid overflow when elements of \bar{a} are computed. To maximize precision, this function chooses **a_exp** to be the smallest exponent known to avoid saturation (see exception below). The **a_exp** chosen by this function is derived from the exponents and headrooms of associated with the input vectors.

a_shr is the shift parameter required by *vect_complex_s16_mul()* to achieve the chosen output exponent **a_exp**.

b_exp and **c_exp** are the exponents associated with the input mantissa vectors \bar{b} and \bar{c} respectively.

b_hr and **c**_hr are the headroom of \overline{b} and \overline{c} respectively. If the headroom of \overline{b} or \overline{c} is unknown, they can be obtained by calling vect_complex_s16_headroom(). Alternatively, the value 0 can always be safely used (but may result in reduced precision).

Adjusting Output Exponents

If a specific output exponent desired_exp is needed for the result (e.g. for emulating fixed-point arithmetic), the a_shr and c_shr produced by this function can be adjusted according to the following:

exponent_t desired_exp = ...; // Value known a priori
right_shift_t new_a_shr = a_shr + (desired_exp - a_exp);

When applying the above adjustment, the following conditions should be maintained:

• new_a_shr >= 0

Be aware that using smaller values than strictly necessary for a_shr can result in saturation, and using larger values may result in unnecessary underflows or loss of precision.

Notes

• Using the outputs of this function, an output mantissa which would otherwise be INT16_MIN will instead saturate to -INT16_MAX. This is due to the symmetric saturation logic employed by the VPU and is a hardware feature. This is a corner case which is usually unlikely and results in 1 LSb of error when it occurs.

See also:

vect_complex_s16_conj_mul, vect_complex_s16_mul

Parameters

- a_exp [out] Exponent associated with output mantissa vector \bar{a}
- a_shr **[out]** Unsigned arithmetic right-shift for \bar{b} used by vect_complex_s16_mul()
- b_{exp} [in] Exponent associated with input mantissa vector \bar{b}
- c_exp [in] Exponent associated with input mantissa vector \bar{c}
- $b_hr [in]$ Headroom of input mantissa vector \bar{b}
- c_hr [in] Headroom of input mantissa vector \bar{c}

Obtain the output exponent and output shift used by vect_complex_s16_real_mul().

This function is used in conjunction with *vect_complex_s16_real_mul()* to perform a complex elementwise multiplication of a complex 16-bit BFP vector by a real 16-bit vector.

This function computes a_exp and a_shr.

 a_exp is the exponent associated with mantissa vector \bar{a} , and must be chosen to be large enough to avoid overflow when elements of \bar{a} are computed. To maximize precision, this function chooses a_exp to be the smallest exponent known to avoid saturation (see exception below). The a_exp chosen by this function is derived from the exponents and headrooms of associated with the input vectors.

a_shr is the shift parameter required by <u>vect_complex_s16_real_mul()</u> to achieve the chosen output exponent **a_exp**.



b_exp and **c_exp** are the exponents associated with the input mantissa vectors \overline{b} and \overline{c} respectively.

b_hr and **c_hr** are the headroom of \overline{b} and \overline{c} respectively. If the headroom of \overline{b} or \overline{c} is unknown, they can be obtained by calling vect_complex_s16_headroom(). Alternatively, the value 0 can always be safely used (but may result in reduced precision).

Adjusting Output Exponents

If a specific output exponent desired_exp is needed for the result (e.g. for emulating fixed-point arithmetic), the a_shr and c_shr produced by this function can be adjusted according to the following:

```
exponent_t desired_exp = ...; // Value known a priori
right_shift_t new_a_shr = a_shr + (desired_exp - a_exp);
```

When applying the above adjustment, the following conditions should be maintained:

• new_a_shr >= 0

Be aware that using smaller values than strictly necessary for a_shr can result in saturation, and using larger values may result in unnecessary underflows or loss of precision.

Notes

• Using the outputs of this function, an output mantissa which would otherwise be INT16_MIN will instead saturate to -INT16_MAX. This is due to the symmetric saturation logic employed by the VPU and is a hardware feature. This is a corner case which is usually unlikely and results in 1 LSb of error when it occurs.

See also:

vect_complex_s16_real_mul

Parameters

- a_exp [out] Exponent associated with output mantissa vector \bar{a}
- a_shr **[out]** Unsigned arithmetic right-shift for \bar{a} used by vect_complex_s16_real_mul()
- $b_exp [in]$ Exponent associated with input mantissa vector \bar{b}
- c_exp [in] Exponent associated with input mantissa vector \bar{c}
- $b_hr [in]$ Headroom of input mantissa vector \bar{b}
- c_hr [in] Headroom of input mantissa vector \bar{c}

void vect_complex_s16_squared_mag_prepare(exponent_t *a_exp, right_shift_t *a_shr, const exponent_t b_exp, const headroom_t b_hr)

Obtain the output exponent and input shift used by vect_complex_s16_squared_mag().

This function is used in conjunction with <u>vect_complex_s16_squared_mag()</u> to compute the squared magnitude of each element of a complex 16-bit BFP vector.

This function computes a_exp and a_shr.

 a_exp is the exponent associated with mantissa vector \bar{a} , and is be chosen to maximize precision when elements of \bar{a} are computed. The a_exp chosen by this function is derived from the exponent and headroom associated with the input vector.

a_shr is the shift parameter required by vect_complex_s16_mag() to achieve the chosen output exponent a_exp.

b_exp is the exponent associated with the input mantissa vector \bar{b} .

b_hr is the headroom of \overline{b} . If the headroom of \overline{b} is unknown it can be calculated using vect_complex_s16_headroom(). Alternatively, the value 0 can always be safely used (but may result in reduced precision).

Adjusting Output Exponents

If a specific output exponent desired_exp is needed for the result (e.g. for emulating fixed-point arithmetic), the a_shr produced by this function can be adjusted according to the following:

```
exponent_t a_exp;
right_shift_t a_shr;
vect_s16_mul_prepare(&a_exp, &a_shr, b_exp, c_exp, b_hr, c_hr);
exponent_t desired_exp = ...; // Value known a priori
a_shr = a_shr + (desired_exp - a_exp);
a_exp = desired_exp;
```

When applying the above adjustment, the following condition should be maintained:

• a_shr >= 0

Using larger values than strictly necessary for a_shr may result in unnecessary underflows or loss of precision.

See also:

vect_complex_s16_squared_mag()

Parameters

- a_exp [out] Output exponent associated with output mantissa vector \bar{a}
- a_shr **[out]** Unsigned arithmetic right-shift for \bar{a} used by vect_complex_s16_squared_mag()
- b_{exp} [in] Exponent associated with input mantissa vector \bar{b}
- $b_hr [in]$ Headroom of input mantissa vector \bar{b}

4.7.12 32-Bit Complex Vector Prepare Functions

group vect_complex_s32_prepare_api

Defines

vect_complex_s32_add_prepare

Obtain the output exponent and shifts required for a call to *vect_complex_s32_add()*.

The logic for computing the shifts and exponents of $vect_complex_s32_add()$ is identical to that for $vect_s32_add()$.

This macro is provided as a convenience to developers and to make the code more coherent.

See also:

vect_s32_add_prepare()

vect_complex_s32_add_scalar_prepare

Obtain the output exponent and shifts required for a call to vect_complex_s32_add_scalar().

The logic for computing the shifts and exponents of $vect_complex_s32_add_scalar()$ is identical to that for $vect_s32_add()$.

This macro is provided as a convenience to developers and to make the code more readable.

See also:

vect_s32_add_prepare()

vect_complex_s32_conj_mul_prepare

Obtain the output exponent and shifts required for a call to *vect_complex_s32_conj_mul()*.

The logic for computing the shifts and exponents of *vect_complex_s32_conj_mul()* is identical to that for *vect_complex_s32_mul()*.

This macro is provided as a convenience to developers and to make the code more readable.

See also:

vect_complex_s32_mul_prepare()

vect_complex_s32_nmacc_prepare

Obtain the output exponent and shifts required for a call to vect_complex_s32_nmacc().

The logic for computing the shifts and exponents of vect_complex_s32_nmacc() is identical to that for vect_complex_s32_macc_prepare().

This macro is provided as a convenience to developers and to make the code more readable.

See also:

vect_complex_s32_macc_prepare(), vect_complex_s32_nmacc()

$\verb|vect_complex_s32_conj_macc_prepare||$

Obtain the output exponent and shifts required for a call to vect_complex_s32_conj_macc().

The logic for computing the shifts and exponents of *vect_complex_s32_conj_macc()* is identical to that for *vect_complex_s32_macc_prepare()*.

This macro is provided as a convenience to developers and to make the code more readable.

See also:

vect_complex_s32_macc_prepare(), vect_complex_s32_conj_macc()

vect_complex_s32_conj_nmacc_prepare

Obtain the output exponent and shifts required for a call to vect_complex_s32_conj_nmacc().

The logic for computing the shifts and exponents of *vect_complex_s32_conj_nmacc()* is identical to that for *vect_complex_s32_macc_prepare()*.

This macro is provided as a convenience to developers and to make the code more readable.

See also:

vect_complex_s32_macc_prepare(), vect_complex_s32_conj_nmacc()

vect_complex_s32_real_scale_prepare

Obtain the output exponent and shifts required for a call to *vect_complex_s32_real_scale()*.

The logic for computing the shifts and exponents of *vect_complex_s32_real_scale()* is identical to that for *vect_s32_mul()*.

This macro is provided as a convenience to developers and to make the code more readable.

See also:

vect_s32_mul_prepare()

vect_complex_s32_sub_prepare

Obtain the output exponent and shifts required for a call to vect_complex_s32_sub().

The logic for computing the shifts and exponents of $vect_complex_s32_sub()$ is identical to that for $vect_s32_add()$.

This macro is provided as a convenience to developers and to make the code more readable.

See also:

vect_s32_add_prepare()

Functions

void vect_complex_s32_macc_prepare(exponent_t *new_acc_exp, right_shift_t *acc_shr, right_shift_t
 *b_shr, right_shift_t *c_shr, const exponent_t acc_exp, const
 exponent_t b_exp, const exponent_t c_exp, const exponent_t
 acc_hr, const headroom_t b_hr, const headroom_t c_hr)

Obtain the output exponent and shifts needed by vect_complex_s32_macc().

This function is used in conjunction with *vect_complex_s32_macc()* to perform an element-wise multiply-accumlate of 32-bit BFP vectors.

This function computes new_acc_exp, acc_shr, b_shr and c_shr, which are selected to maximize precision in the resulting accumulator vector without causing saturation of final or intermediate values. Normally the caller will pass these outputs to their corresponding inputs of vect_complex_s32_macc().

 acc_exp is the exponent associated with the accumulator mantissa vector \bar{a} prior to the operation, whereas new_acc_exp is the exponent corresponding to the updated accumulator vector.

b_exp and **c_exp** are the exponents associated with the complex input mantissa vectors \bar{b} and \bar{c} respectively.

acc_hr, b_hr and c_hr are the headrooms of \bar{a} , \bar{b} and \bar{c} respectively. If the headroom of any of these vectors is unknown, it can be obtained by calling vect_complex_s32_headroom(). Alternatively, the value 0 can always be safely used (but may result in reduced precision).

Adjusting Output Exponents

If a specific output exponent desired_exp is needed for the result (e.g. for emulating fixed-point arithmetic), the acc_shr and bc_sat produced by this function can be adjusted according to the following:

```
// Presumed to be set somewhere
exponent_t acc_exp, b_exp, c_exp;
headroom_t acc_hr, b_hr, c_hr;
exponent_t desired_exp;
. . .
// Call prepare
right_shift_t acc_shr, b_shr, c_shr;
vect_complex_s32_macc_prepare(&acc_exp, &acc_shr, &b_shr, &c_shr,
                                   acc_exp, b_exp, c_exp,
                                   acc_hr, b_hr, c_hr);
// Modify results
right_shift_t mant_shr = desired_exp - acc_exp;
acc_exp += mant_shr;
acc_shr += mant_shr;
b_shr += mant_shr;
c_shr += mant_shr;
// acc_shr, b_shr and c_shr may now be used in a call to vect_complex_s32_
\rightarrow macc()
```

When applying the above adjustment, the following conditions should be maintained:

- acc_shr > -acc_hr (Shifting any further left may cause saturation)
- b_shr => -b_hr (Shifting any further left may cause saturation)
- c_shr => -c_hr (Shifting any further left may cause saturation)

It is up to the user to ensure any such modification does not result in saturation or unacceptable loss of precision.

See also:

vect_complex_s32_macc

Parameters

- new_acc_exp **[out]** Exponent associated with output mantissa vector \bar{a} (after macc)
- acc_shr **[out]** Signed arithmetic right-shift used for \bar{a} in vect_complex_s32_macc()
- **b_shr [out]** Signed arithmetic right-shift used for \bar{b} in vect_complex_s32_macc()
- c_shr **[out]** Signed arithmetic right-shift used for \bar{c} in vect_complex_s32_macc()
- acc_exp **[in]** Exponent associated with input mantissa vector \bar{a} (before macc)
- b_{exp} [in] Exponent associated with input mantissa vector \bar{b}
- c_exp [in] Exponent associated with input mantissa vector \bar{c}
- acc_hr [in] Headroom of input mantissa vector \bar{a} (before macc)
- $b_hr [in]$ Headroom of input mantissa vector \bar{b}
- $c_hr [in]$ Headroom of input mantissa vector \bar{c}

Obtain the output exponent and input shift used by vect_complex_s32_mag() and vect_complex_s16_mag().

This function is used in conjunction with *vect_complex_s32_mag()* to compute the magnitude of each element of a complex 32-bit BFP vector.

This function computes a_exp and b_shr.

 a_exp is the exponent associated with mantissa vector \bar{a} , and is be chosen to maximize precision when elements of \bar{a} are computed. The a_exp chosen by this function is derived from the exponent and headroom associated with the input vector.

b_shr is the shift parameter required by <u>vect_complex_s32_mag()</u> to achieve the chosen output exponent **a_exp**.

 b_{exp} is the exponent associated with the input mantissa vector \bar{b} .

b_hr is the headroom of \overline{b} . If the headroom of \overline{b} is unknown it can be calculated using vect_complex_s32_headroom(). Alternatively, the value 0 can always be safely used (but may result in reduced precision).

Adjusting Output Exponents

If a specific output exponent desired_exp is needed for the result (e.g. for emulating fixed-point arithmetic), the b_shr produced by this function can be adjusted according to the following:

```
exponent_t desired_exp = ...; // Value known a priori
right_shift_t new_b_shr = b_shr + (desired_exp - a_exp);
```

When applying the above adjustment, the following condition should be maintained:

• $b_hr + b_shr \ge 0$

Using larger values than strictly necessary for **b_shr** may result in unnecessary underflows or loss of precision.

See also:

vect_complex_s32_mag()

Parameters

- a_exp [out] Output exponent associated with output mantissa vector \bar{a}
- **b_shr [out]** Signed arithmetic right-shift for \overline{b} used by vect_complex_s32_mag()
- b_{exp} **[in]** Exponent associated with input mantissa vector \bar{b}
- $b_hr [in]$ Headroom of input mantissa vector \bar{b}

Obtain the output exponent and input shifts used by vect_complex_s32_mul() and vect_complex_s32_conj_mul().

This function is used in conjunction with *vect_complex_s32_mul()* to perform a complex element-wise multiplication of two complex 32-bit BFP vectors.

This function computes a_exp, b_shr and c_shr.

a_exp is the exponent associated with mantissa vector \bar{a} , and must be chosen to be large enough to avoid overflow when elements of \bar{a} are computed. To maximize precision, this function chooses **a_exp** to be the smallest exponent known to avoid saturation (see exception below). The **a_exp** chosen by this function is derived from the exponents and headrooms of associated with the input vectors.

b_shr and **c_shr** are the shift parameters required by *vect_complex_s32_mul()* to achieve the chosen output exponent **a_exp**.

b_exp and **c_exp** are the exponents associated with the input mantissa vectors \overline{b} and \overline{c} respectively.

b_hr and **c_hr** are the headroom of \overline{b} and \overline{c} respectively. If the headroom of \overline{b} or \overline{c} is unknown, they can be obtained by calling vect_complex_s32_headroom(). Alternatively, the value 0 can always be safely used (but may result in reduced precision).

Adjusting Output Exponents

If a specific output exponent desired_exp is needed for the result (e.g. for emulating fixed-point arithmetic), the b_shr and c_shr produced by this function can be adjusted according to the following:

```
exponent_t desired_exp = ...; // Value known a priori
right_shift_t new_b_shr = b_shr + (desired_exp - a_exp);
right_shift_t new_c_shr = c_shr + (desired_exp - a_exp);
```

When applying the above adjustment, the following conditions should be maintained:

- $b_hr + b_shr >= 0$
- c_hr + c_shr >= 0

Be aware that using smaller values than strictly necessary for **b_shr** and **c_shr** can result in saturation, and using larger values may result in unnecessary underflows or loss of precision.

Notes

• Using the outputs of this function, an output mantissa which would otherwise be INT32_MIN will instead saturate to -INT32_MAX. This is due to the symmetric saturation logic employed by the VPU and is a hardware feature. This is a corner case which is usually unlikely and results in 1 LSb of error when it occurs.

See also:

vect_complex_s32_conj_mul, vect_complex_s32_mul

Parameters

- a_exp [out] Exponent associated with output mantissa vector \bar{a}
- $b_shr [out]$ Signed arithmetic right-shift for \overline{b} used by vect_complex_s32_mul()
- c_shr **[out]** Signed arithmetic right-shift for \bar{c} used by vect_complex_s32_mul()
- b_{exp} [in] Exponent associated with input mantissa vector \bar{b}
- c_exp [in] Exponent associated with input mantissa vector \bar{c}
- $b_hr [in]$ Headroom of input mantissa vector \bar{b}
- c_hr [in] Headroom of input mantissa vector \bar{c}

Obtain the output exponent and input shifts used by vect_complex_s32_real_mul().

This function is used in conjunction with <u>vect_complex_s32_real_mul()</u> to perform a the element-wise multiplication of complex 32-bit BFP vector by a real 32-bit BFP vector.

This function computes a_exp, b_shr and c_shr.

 a_exp is the exponent associated with mantissa vector \bar{a} , and must be chosen to be large enough to avoid overflow when elements of \bar{a} are computed. To maximize precision, this function chooses a_exp to be the smallest exponent known to avoid saturation (see exception below). The a_exp chosen by this function is derived from the exponents and headrooms of associated with the input vectors.

b_shr and **c_shr** are the shift parameters required by *vect_complex_s32_mul()* to achieve the chosen output exponent **a_exp**.

b_exp and **c_exp** are the exponents associated with the input mantissa vectors \bar{b} and \bar{c} respectively.

b_hr and **c_hr** are the headroom of \overline{b} and \overline{c} respectively. If the headroom of \overline{b} or \overline{c} is unknown, they can be obtained by calling vect_complex_s32_headroom(). Alternatively, the value 0 can always be safely used (but may result in reduced precision).

Adjusting Output Exponents

If a specific output exponent desired_exp is needed for the result (e.g. for emulating fixed-point arithmetic), the b_shr and c_shr produced by this function can be adjusted according to the following:

```
exponent_t desired_exp = ...; // Value known a priori
right_shift_t new_b_shr = b_shr + (desired_exp - a_exp);
right_shift_t new_c_shr = c_shr + (desired_exp - a_exp);
```

When applying the above adjustment, the following conditions should be maintained:

• b_hr + b_shr >= 0

• $c_hr + c_shr \ge 0$

Be aware that using smaller values than strictly necessary for **b_shr** and **c_shr** can result in saturation, and using larger values may result in unnecessary underflows or loss of precision.

Notes

• Using the outputs of this function, an output mantissa which would otherwise be INT32_MIN will instead saturate to -INT32_MAX. This is due to the symmetric saturation logic employed by the VPU and is a hardware feature. This is a corner case which is usually unlikely and results in 1 LSb of error when it occurs.

See also:

vect_complex_s32_real_mul

Parameters

- a_exp **[out]** Output exponent associated with \bar{a}
- $b_shr [out]$ Signed arithmetic right-shift for \overline{b} used by vect_complex_s32_real_mul()
- c_shr [out] Signed arithmetic right-shift for \bar{c} used by vect_complex_s32_real_mul()
- **b_exp [in]** Exponent associated with \bar{b}
- c_exp [in] Exponent associated with \bar{c}
- **b_hr [in]** Headroom of mantissa vector \bar{b}
- c_hr [in] Headroom of mantissa vector \bar{c}

Obtain the output exponent and input shifts used by vect_complex_s32_scale().

This function is used in conjunction with <u>vect_complex_s32_scale()</u> to perform a complex multiplication of a complex 32-bit BFP vector by a complex 32-bit scalar.

This function computes a_exp, b_shr and c_shr.

 a_exp is the exponent associated with mantissa vector \bar{a} , and must be chosen to be large enough to avoid overflow when elements of \bar{a} are computed. To maximize precision, this function chooses a_exp to be the smallest exponent known to avoid saturation (see exception below). The a_exp chosen by this function is derived from the exponents and headrooms associated with the input vectors.

b_shr and **c_shr** are the shift parameters required by *vect_complex_s32_mul()* to achieve the chosen output exponent **a_exp**.

b_exp and **c_exp** are the exponents associated with the input mantissa vectors \overline{b} and \overline{c} respectively.

b_hr and **c_hr** are the headroom of \overline{b} and \overline{c} respectively. If the headroom of \overline{b} or \overline{c} is unknown, they can be obtained by calling *vect_complex_s32_headroom()*. Alternatively, the value 0 can always be safely used (but may result in reduced precision).

Adjusting Output Exponents

If a specific output exponent desired_exp is needed for the result (e.g. for emulating fixed-point arithmetic), the b_shr and c_shr produced by this function can be adjusted according to the following:

```
exponent_t desired_exp = ...; // Value known a priori
right_shift_t new_b_shr = b_shr + (desired_exp - a_exp);
right_shift_t new_c_shr = c_shr + (desired_exp - a_exp);
```

When applying the above adjustment, the following conditions should be maintained:

- $b_hr + b_shr >= 0$
- c_hr + c_shr >= 0

Be aware that using smaller values than strictly necessary for **b_shr** and **c_shr** can result in saturation, and using larger values may result in unnecessary underflows or loss of precision.

Notes

• Using the outputs of this function, an output mantissa which would otherwise be INT32_MIN will instead saturate to -INT32_MAX. This is due to the symmetric saturation logic employed by the VPU and is a hardware feature. This is a corner case which is usually unlikely and results in 1 LSb of error when it occurs.



See also:

vect_complex_s32_scale

Parameters

- a_exp [out] Exponent associated with output mantissa vector \bar{a}
- **b_shr [out]** Signed arithmetic right-shift for \overline{b} used by vect_complex_s32_scale()
- c_shr **[out]** Signed arithmetic right-shift for \bar{c} used by vect_complex_s32_scale()
- + b_exp [in] Exponent associated with input mantissa vector \bar{b}
- c_exp [in] Exponent associated with input mantissa vector \bar{c}
- **b_hr [in]** Headroom of input mantissa vector \bar{b}
- c_hr [in] Headroom of input mantissa vector \bar{c}

void vect_complex_s32_squared_mag_prepare(exponent_t *a_exp, right_shift_t *b_shr, const exponent_t b_exp, const headroom_t b_hr)

Obtain the output exponent and input shift used by vect_complex_s32_squared_mag().

This function is used in conjunction with <u>vect_complex_s32_squared_mag()</u> to compute the squared magnitude of each element of a complex 32-bit BFP vector.

This function computes a_exp and b_shr.

 a_exp is the exponent associated with mantissa vector \bar{a} , and is be chosen to maximize precision when elements of \bar{a} are computed. The a_exp chosen by this function is derived from the exponent and headroom associated with the input vector.

b_shr is the shift parameter required by <u>vect_complex_s32_mag()</u> to achieve the chosen output exponent **a_exp**.

b_exp is the exponent associated with the input mantissa vector \bar{b} .

b_hr is the headroom of \overline{b} . If the headroom of \overline{b} is unknown it can be calculated using vect_complex_s32_headroom(). Alternatively, the value 0 can always be safely used (but may result in reduced precision).

Adjusting Output Exponents

If a specific output exponent desired_exp is needed for the result (e.g. for emulating fixed-point arithmetic), the b_shr produced by this function can be adjusted according to the following:

```
exponent_t desired_exp = ...; // Value known a priori
right_shift_t new_b_shr = b_shr + (desired_exp - a_exp);
```

When applying the above adjustment, the following condition should be maintained:

• b_hr + b_shr >= 0

Using larger values than strictly necessary for **b_shr** may result in unnecessary underflows or loss of precision.

See also:

vect_complex_s32_squared_mag()

Parameters

- a_exp [out] Output exponent associated with output mantissa vector \bar{a}
- **b_shr [out]** Signed arithmetic right-shift for \overline{b} used by vect_complex_s32_squared_mag()
- $b_exp [in]$ Exponent associated with input mantissa vector \bar{b}
- $b_hr [in]$ Headroom of input mantissa vector \bar{b}

Obtain the output exponent and input shift used by vect_complex_s32_sum().

This function is used in conjunction with *vect_complex_s32_sum()* to compute the sum of elements of a complex 32-bit BFP vector.

This function computes a_exp and b_shr.

 a_exp is the exponent associated with the 64-bit mantissa *a* returned by vect_complex_s32_sum(), and must be chosen to be large enough to avoid saturation when *a* is computed. To maximize precision, this function chooses a_exp to be the smallest exponent known to avoid saturation (see exception below). The a_exp chosen by this function is derived from the exponents and headrooms associated with the input vector.

b_shr is the shift parameter required by <u>vect_complex_s32_sum()</u> to achieve the chosen output exponent **a_exp**.

b_exp is the exponent associated with the input mantissa vector \bar{b} .

b_hr is the headroom of \overline{b} . If the headroom of \overline{b} is unknown it can be calculated using vect_complex_s32_headroom(). Alternatively, the value 0 can always be safely used (but may result in reduced precision).

length is the number of elements in the input mantissa vector \bar{b} .

Adjusting Output Exponents

If a specific output exponent desired_exp is needed for the result (e.g. for emulating fixed-point arithmetic), the b_shr produced by this function can be adjusted according to the following:

```
exponent_t desired_exp = ...; // Value known a priori
right_shift_t new_b_shr = b_shr + (desired_exp - a_exp);
```

When applying the above adjustment, the following conditions should be maintained:

• $b_hr + b_shr \ge 0$

Be aware that using smaller values than strictly necessary for **b_shr** can result in saturation, and using larger values may result in unnecessary underflows or loss of precision.

See also:

vect_complex_s32_sum

Parameters

- a_exp [out] Exponent associated with output mantissa a
- **b_shr [out]** Signed arithmetic right-shift for \overline{b} used by vect_complex_s32_sum()
- b_{exp} [in] Exponent associated with input mantissa vector \bar{b}
- $b_hr [in]$ Headroom of input mantissa vector \bar{b}
- length **[in]** Number of elements in \bar{b}

4.7.13 32-Bit Vector Chunk (8-Element) API

group chunk32_api

Functions

int32_t chunk_s32_dot(const int32_t b[VPU_INT32_EPV], const q2_30 c[VPU_INT32_EPV])

Compute the inner product between two vector chunks.

This function computes the inner product of two vector chunks, \bar{b} and \bar{c} .

Conceptually, elements of \bar{b} may have any number of fractional bits (int, fixed-point, mantissas of a BFP vector) so long as they're all the same. Elements of \bar{c} are Q2.30 fixed-point values. Given that, the returned value *a* will have the same number of fractional bits as \bar{b} .

Only the lowest 32 bits of the sum *a* are returned.

Operation Performed:

$$a \leftarrow \sum_{k=0}^{\texttt{VPU_INT32_EPV}-1} \left(round\left(\frac{b_k \cdot c_k}{2^{30}}\right) \right)$$

Parameters

- ъ **[in]** Input chunk \overline{b}
- c [in] Input chunk \bar{c}

Returns

a

void chunk_s32_log(q8_24 a[VPU_INT32_EPV], const int32_t b[VPU_INT32_EPV], const exponent_t b_exp)

Compute the natural log of a vector chunk of 32-bit values.

This function computes the natural logarithm of each of the 8 elements in vector chunk \bar{b} . The result is returned as an 8-element chunk \bar{a} of Q8.24 values.

b_exp is the exponent associated with elements of \bar{b} .

Any input $b_k \leq 0$ will result in a corresponding output $a_k = INT32_MIN$.

Operation Performed:

$$a_k \leftarrow \begin{cases} log(b_k \cdot 2^{\texttt{b_exp}}) & b_k > 0\\ \texttt{INT32_MIN} & \texttt{otherwise} \end{cases}$$
 for $k \in 0..\texttt{VPU_INT32_EPV} - 1$

Parameters

- a **[out]** Output vector chunk \bar{a}
- ъ [in] Input vector chunk \bar{b}
- b_{exp} [in] Exponent associated with \bar{b}

Throws ET_LOAD_STORE

Raised if b or a is not double word-aligned (See Note: Vector Alignment)

void chunk_float_s32_log(q8_24 a[VPU_INT32_EPV], const float_s32_t b[VPU_INT32_EPV])

Compute the natural log of a vector chunk of $f loat_s 32_t$.

This function computes the natural logarithm of each of the VPU_INT32_EPV elements in vector chunk \bar{b} . The result is returned as an 8-element chunk \bar{a} of Q8.24 values.

Any input $b_k \leq 0$ will result in a corresponding output $a_k = INT32_MIN$.

Operation Performed:

$$a_k \leftarrow \begin{cases} log(b_k) & b_k > 0\\ \texttt{INT32_MIN} & \texttt{otherwise} \end{cases}$$
for $k \in 0..\mathsf{VPU_INT32_EPV} - 1$

Parameters

- a **[out]** Output vector chunk \bar{a}
- ъ **[in]** Input vector chunk \bar{b}

Throws ET_LOAD_STORE

Raised if b or a is not double word-aligned (See Note: Vector Alignment)

void chunk_q30_power_series(int32_t a[VPU_INT32_EPV], const q2_30 b[VPU_INT32_EPV], const int32_t c[], const unsigned term_count)

Compute a power series on a vector chunk of Q2.30 values.

This function is used to compute a power series summation on a vector chunk (VPU_INT32_EPVelement vector) \overline{b} . \overline{b} contains Q2.30 values. \overline{c} is a vector containing coefficients to be multiplied by powers of \overline{b} , and may have any associated exponent. The output is vector chunk \overline{a} and has the same exponent as \overline{c} .

c[] is an array with shape (term_count, VPU_INT32_EPV), where the second axis contains the same value replicated across all VPU_INT32_EPV elements. That is, c[k][i] = c[k][j] for i and j in 0. . (VPU_INT32_EPV-1). This is for performance reasons. (For the purpose of this explanation, \bar{c} is considered to be single-dimensional, without redundancy.)



Operation Performed:

$$\begin{split} b_{k,0} &= 2^{30} \\ b_{k,i} &= round\left(\frac{b_{k,i-1} \cdot b_k}{2^{30}}\right) & \text{for } i \in 1..(N-1) \\ a_k &\leftarrow \sum_{i=0}^{N-1} round\left(\frac{b_{k,i} \cdot c_i}{2^{30}}\right) \\ &\text{for } k \in 0..\text{VPU_INT32_EPV} - 1 \end{split}$$

Parameters

- a **[out]** Output vector chunk \bar{a}
- ъ [in] Input vector chunk \bar{b}
- c [in] Coefficient vector \bar{c}
- term_count [in] Number of power series terms, N

void chunk_q30_exp_small(q2_30 a[VPU_INT32_EPV], const q2_30 b[VPU_INT32_EPV])

Compute e^b on a vector chunk of Q2.30 values.

This function computes e^{b_k} for each element of a vector chunk (VPU_INT32_EPV-element vector) \overline{b} of Q2.30 values near 0. The result is computed using the power series approximation of e^x near zero. It is recommended that this function only be used for $-0.5 \le b_k \cdot 2^{-30} \le 0.5$.

The output vector chunk \bar{a} is also in a Q2.30 format.

Operation Performed:

$$a_k \leftarrow e^{b_k \cdot 2^{-30}}$$
 for $k \in 0..$ VPU_INT32_EPV

Parameters

- a **[out]** Output vector chunk \bar{a}
- ъ [in] Input vector chunk \bar{b}

4.8 Q-Format Macros

group qfmt_macros

Defines

F(N)

Convert fixed-point value to double-precision float.

This macro is meant to allow for parameterized access to the more specific conversion macros, such as F8(), F24(), F31() and so on. Being parameterized allows the user to specify the Q-format (fractional bit count) using another macro. For example:

```
#define X_FRAC_BITS 24
int32_t x = ...;
...
// Convert x to double
double dbl_x = F(X_FRAC_BITS)(x);
```

Q(N)

Convert floating-point value to fixed-point value.

This macro is meant to allow for parameterized access to the more specific conversion macros, such as Q8(), Q24(), Q31() and so on. Being parameterized allows the user to specify the Q-format (fractional bit count) using another macro. For example:

```
#include <math.h>
....
#define PI_FRAC_BITS 24
int32_t x = Q(PI_FRAC_BITS)(M_PI);
```

```
Q31(f)
```

Convert double value to Q1.31 fixed-point value, with rounding.

Q30(f)

Convert double value to Q2.30 fixed-point value, with rounding.

Q29(f)

Convert double value to Q3.29 fixed-point value, with rounding.

Q28(f)

Convert double value to Q4.28 fixed-point value, with rounding.

Q27(f)

Convert double value to Q5.27 fixed-point value, with rounding.

Q26(f)

Convert double value to Q6.26 fixed-point value, with rounding.

Q25(f)

Convert double value to Q7.25 fixed-point value, with rounding.

Q24(f)

Convert double value to Q8.24 fixed-point value, with rounding.

Q23(f)

Convert double value to Q9.23 fixed-point value, with rounding.

Q22(f)

Convert double value to Q10.22 fixed-point value, with rounding.

Q21(f)
Convert double value to Q11.21 fixed-point value, with rounding.
Q20(f)
Convert double value to Q12.20 fixed-point value, with rounding.
Q19(f)
Convert double value to Q13.19 fixed-point value, with rounding.
Q18(f)
Convert double value to Q14.18 fixed-point value, with rounding.
Q17(f)
Convert double value to Q15.17 fixed-point value, with rounding.
Q16(f)
Convert double value to Q16.16 fixed-point value, with rounding.
Q15(f)
Convert double value to Q17.15 fixed-point value, with rounding.
Q14(f)
Convert double value to Q18.14 fixed-point value, with rounding.
Q13(f)
Convert double value to Q19.13 fixed-point value, with rounding.
Q12(f)
Convert double value to Q20.12 fixed-point value, with rounding.
Q11(f)
Convert double value to Q21.11 fixed-point value, with rounding.
Q10(f)
Convert double value to Q22.10 fixed-point value, with rounding.
Convert double value to Q23.9 fixed-point value, with rounding.
Q8(f)
Convert double value to Q24.8 fixed-point value, with rounding.
F31(X)
Convert Q1.31 fixed-point value to double value.
F30(X)
Convert Q2.30 fixed-point value to double value.
F29(X)
Convert Q3.29 fixed-point value to double value.
F28(X)
Convert Q4.28 fixed-point value to double value.
F27(X)
Convert OF 07 fixed point value to 1 11 value

Convert Q5.27 fixed-point value to double value.

F26(X) Convert Q6.26 fixed-point value to double value. F25(X) Convert Q7.25 fixed-point value to double value. F24(X) Convert Q8.24 fixed-point value to double value. F23(X) Convert Q9.23 fixed-point value to double value. F22(X) Convert Q10.22 fixed-point value to double value. F21(X) Convert Q11.21 fixed-point value to double value. F20(X) Convert Q12.20 fixed-point value to double value. F19(X) Convert Q13.19 fixed-point value to double value. F18(X) Convert Q14.18 fixed-point value to double value. F17(X) Convert Q15.17 fixed-point value to double value. F16(X) Convert Q16.16 fixed-point value to double value. F15(X) Convert Q17.15 fixed-point value to double value. F14(X) Convert Q18.14 fixed-point value to double value. F13(X) Convert Q19.13 fixed-point value to double value. F12(X) Convert Q20.12 fixed-point value to double value. F11(X) Convert Q21.11 fixed-point value to double value. F10(X) Convert Q22.10 fixed-point value to double value. F9(X) Convert Q23.9 fixed-point value to double value. F8(X)

Convert Q24.8 fixed-point value to double value.

4.9 XMath Util Functions and Macros

group util_macros

Defines

MAX(A, B)

Takes the greater of arguments A and B, preferring A on equality.

Note: This is not safe from multiple evaluation of arguments.

Parameters

- A [in] First input
- B [in] Second input

Returns

Maximum of the inputs.

MIN(A, B)

Takes the lesser of arguments A and B, preferring A on equality.

Note: This is not safe from multiple evaluation of arguments.

Parameters

- A [in] First input
- B [in] Second input

Returns

Minimum of the inputs.

$CLS_S8(X)$

Count leading sign bits of an int8_t.

Parameters

• x – **[in]** Input

Returns

Leading sign bits of **x**

$CLS_S16(X)$

Count leading sign bits of an int16_t.

Parameters

• x – **[in]** Input

Returns

Leading sign bits of X

$CLS_S32(X)$

Count leading sign bits of an int32_t.

Parameters

• x – [in] Input

Returns

Leading sign bits of ${\tt X}$

$CLS_S64(X)$

Count leading sign bits of an int64_t.

Parameters

• x – **[in]** Input

Returns

Leading sign bits of X

CLS_C16(X)

Count leading sign bits of a *complex_s16_t*.

The number of leading sign bits for a complex integer is defined as the minimum of the number of leading sign bits for its real part and for its imaginary part.

Parameters

• x – [in] Input

Returns

Leading sign bits of X

$CLS_C32(X)$

Count leading sign bits of a *complex_s32_t*.

The number of leading sign bits for a complex integer is defined as the minimum of the number of leading sign bits for its real part and for its imaginary part.

Parameters

• x – [in] Input

Returns

Leading sign bits of X

$HR_S64(X)$

Get the headroom of an int64_t.

Parameters

• x - [in] Input

Returns

Headroom of **X**

$HR_S32(X)$

Get the headroom of an int32_t.

Parameters

• x – [in] Input

Returns

Headroom of X

$\operatorname{HR}_{S16}(X)$

Get the headroom of an int16_t.

Parameters

• x - [in] Input

Returns

Headroom of ${\tt X}$

$HR_S8(X)$

Get the headroom of an int8_t.

Parameters

• X – [in] Input

Returns

Headroom of X

$HR_C32(X)$

Get the headroom of a *complex_s32_t*.

The headroom of a complex N-bit integer is the minimum of the headroom of each of its N-bit real and imaginary parts.

Parameters

• X – [in] Input

Returns

Headroom of X

$HR_C16(X)$

Get the headroom of a *complex_s16_t*.

The headroom of a complex N-bit integer is the minimum of the headroom of each of its N-bit real and imaginary parts.

Parameters

• x – [in] Input

Returns

Headroom of X

Functions

void xs3_memcpy(void *dst, const void *src, unsigned bytes)

VPU-based memcpy implementation.

Same as standard memcpy() except for an extra constraint that both dst andsrc` must be wordaligned addresses.

Parameters

- dst [out] Destination address
- src [in] Source address
- bytes [in] Number of bytes to copy

static inline unsigned cls(const int32_t a)

Count leading sign bits of int32_t.

This function returns the number of most-significant bits in a which are equal to its sign bit.

Note: This is the total number of leading sign bits, not redundant leading sign bits.

Parameters

• a – **[in]** Input value

Returns

Number of leading sign bits of a

static inline unsigned n_bitrev(const unsigned index, const unsigned bits)

Reverse the bits of an integer.

This function returns takes an integer index and reverses the bits least-significant bits to form a new integer which is returned. All more significant bits are ignored.

This is useful for algorithms, such as the FFT, whose implementation requires reordering of elements by reversing the bits of the indices.

Parameters

- index [in] Input value
- bits [in] The number of least-significant bits to reverse.

Returns

The bits LSb's of index reversed.

4.10 Library Configuration

4.10.1 Configuration Options

group config_options

Defines

XMATH_BFP_DEBUG_CHECK_LENGTHS

Indicates whether the BFP functions should check vector lengths for errors.

Iff true, BFP functions will check (assert()) to ensure that each BFP vector argument does not violate any length constraints. Most often this simply ensures that, where BFP functions take multiple vectors as parameters, each of the vectors has the same length.

Defaults to false (0).

XMATH_BFP_SQRT_DEPTH_S16

The number of most significant bits which are computed by *bfp_s16_sqrt(*).

The function bfp_sqrt_s16() computes results one bit at a time, starting with bit 14 (the second-tomost significant bit). Because this is a relatively expensive operation, it may be desirable to trade off precision of results for a speed-up.

The time cost of bfp_sqrt_s16() is approximately linear with respect to the depth.

Defaults to VECT_SQRT_S16_MAX_DEPTH (15)

See also:

bfp_s16_sqrt

XMATH_BFP_SQRT_DEPTH_S32

The number of most significant bits which are computed by *bfp_s32_sqrt()*.

The function bfp_sqrt_s32() computes results one bit at a time, starting with bit 30 (the second-tomost significant bit). Because this is a relatively expensive operation, it may be desirable to trade off precision of results for a speed-up.

The time cost of bfp_sqrt_s32() is approximately linear with respect to the depth.

Defaults to VECT_SQRT_S32_MAX_DEPTH (31)

See also:

bfp_s32_sqrt

XMATH_MALLOC

Function used to dynamically allocate memory.

This function is used to dynamically allocate memory. Defaults to malloc. Must have same signature as malloc()

See also:

XMATH_FREE

XMATH_FREE

Function use to free dynamically allocated memory.

This function is used to deallocate dynamically allocated memory. Defaults to free. Must have same signature as free()

See also:

XMATH_MALLOC



4.11 Library Notes

4.11.1 Note: Vector Alignment

page note_vector_alignment

This library makes use of the XMOS architecture's vector processing unit (VPU). All loads and stores to and from the XS3 VPU have the requirement that the loaded/stored addresses must be aligned to a 4-byte boundary (word-aligned).

In the current version of the API, this leads to the requirement that most API functions require vectors (or the data backing a BFP vector) to begin at word-aligned addresses. Vectors are *not* required, however, to have a size (in bytes) that is a multiple of 4.

Writing Alignment-safe Code

The alignment requirement is ultimately always on the data that backs a vector. For the low-level API, that is the pointers passed to the functions themselves. For the high-level API, that is the memory to which the data field (or the real and imag fields in the case of $bfp_complex_s16_t$) points, specified when the BFP vector is initialized.

Arrays of type int32_t and *complex_s32_t* will normally be guaranteed to be word-aligned by the compiler. However, if the user manually specifies the beginning of an int32_t array, as in the following.

```
uint8_t byte_buffer[100];
int32_t* integer_array = (int32_t*) &byte_buffer[1];
```

.. the vector may not be word-aligned. It is the responsibility of the user to ensure proper alignment of data.

For int16_t arrays, the compiler does not by default guarantee that the array starts on a word-aligned address. To force word-alignment on arrays of this type, use __attribute__((aligned (4))) in the variable definition, as in the following.

int16_t __attribute__((aligned (4))) data[100];

Occasionally, 8-byte (double word) alignment is required. In this case, neither int32_t nor int16_t is necessarily guaranteed to align as required. Similar to the above, this can be hinted to the compiler as in the following.

int32_t __attribute__((aligned (8))) data[100];

This library also provides the macros WORD_ALIGNED and DWORD_ALIGNED which force 4- and 8-byte alignment respectively as above.

4.11.2 Note: Symmetrically Saturating Arithmetic

page note_symmetric_saturation

With ordinary integer arithmetic the block floating-point logic chooses exponents and operand shifts to prevent integer overflow with worst-case input values. However, the XS3 VPU uses symmetrically saturating integer arithmetic.

Saturating arithmetic is that where partial results of the applied operation use a bit depth greater than the output bit depth, and values that can't be properly expressed with the output bit depth are set to the nearest expressible value.

For example, in ordinary C integer arithmetic, a function which multiplies two 32-bit integers may internally compute the full 64-bit product and then clamp values to the range (INT32_MIN, INT32_MAX) before returning a 32-bit result.

Symmetrically saturating arithmetic also includes the property that the lower bound of the expressible range is the negative of the upper bound of the expressible range.

One of the major troubles with non-saturating integer arithmetic is that in a twos complement encoding, there exists a non-zero integer (e.g. INT16_MIN in 16-bit twos complement arithmetic) value x for which $-1 \cdot x = x$. Serious arithmetic errors can result when this case is not accounted for.

One of the results of *symmetric* saturation, on the other hand, is that there is a corner case where (using the same exponent and shift logic as non-saturating arithmetic) saturation may occur for a particular combination of input mantissas. The corner case is different for different operations.

When the corner case occurs, the minimum (and largest magnitude) value of the resulting vector is 1 LSb greater than its ideal value (e.g. -0x3FFF instead of -0x4000 for 16-bit arithmetic). The error in this output element's mantissa is then 1 LSb, or 2^p , where p is the exponent of the resulting BFP vector.

Of course, the very nature of BFP arithmetic routinely involves errors of this magnitude.

4.11.3 Note: Spectrum Packing

page note_spectrum_packing

In its general form, the *N*-point Discrete Fourier Transform is an operation applied to a complex *N*-point signal x[n] to produce a complex spectrum X[f]. Any spectrum X[f] which is the result of a *N*-point DFT has the property that X[f + N] = X[f]. Thus, the complete representation of the *N*-point DFT of X[n] requires *N* complex elements.

Complex DFT and IDFT

In this library, when performing a complex DFT (e.g. using fft_bfp_forward_complex()), the spectral representation that results in a straight-forward mapping:

 $\texttt{X[f]} \longleftarrow X[f] \text{ for } 0 \leq f < N$

where X is an N-element array of $complex_s32_t$, where the real part of X[f] is in X[f].re and the imaginary part in X[f].im.

Likewise, when performing an N-point complex inverse DFT, that is also the representation that is expected.

Real DFT and IDFT

Oftentimes we instead wish to compute the DFT of real signals. In addition to the periodicity property (X[f + N] = X[f]), the DFT of a real signal also has a complex conjugate symmetry such that $X[-f] = X^*[f]$, where $X^*[f]$ is the complex conjugate of X[f]. This symmetry makes it redundant (and thus undesirable) tostore such symmetric pairs of elements. This would allow us to get away with only explicitly storing X[f for $0 \le f \le N/2$ in (N/2) + 1 complex elements.

Unfortunately, using such a representation has the undesirable property that the DFT of an *N*-point real signal cannot be computed in-place, as the representation requires more memory than we started with.

However, if we take the periodicity and complex conjugate symmetry properties together:

$$\begin{split} X[0] &= X^*[0] \to Imag\{X[0]\} = 0 \\ X[-(N/2) + N] &= X[N/2] \\ X[-N/2] &= X^*[N/2] \to X[N/2] = X^*[N/2] \to Imag\{X[N/2]\} = 0 \end{split}$$

Because both X[0] and X[N/2] are guaranteed to be real, we can recover the benefit of in-place computation in our representation by packing the real part of X[N/2] into the imaginary part of X[0].

Therefore, the functions in this library that produce the spectra of real signals (such as fft_bfp_forward_mono() and fft_bfp_forward_stereo()) will pack the spectra in a slightly less straight-forward manner (as compared with the complex DFTs):

 $\texttt{X[f]} \longleftarrow X[f] \text{ for } 1 \leq f < N/2$

 $X[0] \leftarrow X[0] + jX[N/2]$

where **X** is an N/2-element array of *complex_s32_t*.

Likewise, this is the encoding expected when computing the *N*-point inverse DFT, such as by fft_bfp_inverse_mono() or fft_bfp_inverse_stereo().

Note: One additional note, when performing a stereo DFT or inverse DFT, so as to preserve the in-place computation of the result, the spectra of the two signals will be encoded into adjacent blocks of memory, with the second spectrum (i.e. associated with 'channel b') occupying the higher memory address.

4.11.4 Note: Library FFT Length Support

page fft_length_support

When computing DFTs this library relies on one or both of a pair of look-up tables which contain portions of the Discrete Fourier Transform matrix. Longer FFT lengths require larger look-up tables. When building using CMake, the maximum FFT length can be specified as a CMake option, and these tables are autogenerated at build time.

If not using CMake, you can manually generate these files using a python script included with the library. The script is located at lib_xcore_math/scripts/gen_fft_table.py. If generated manually, you must add the generated .c file as a source, and the directory containing xmath_fft_lut.h must be added as an include directory when compiling the library's files.

Note that the header file must be named xmath_fft_lut.h as it is included via #include "xmath_fft_lut. h".

By default the tables contain the coefficients necessary to perform forward or inverse DFTs of up to 1024 points. If larger DFTs are required, or if the maximum required DFT size is known to be less than 1024 points, the MAX_FFT_LEN_LOG2 CMake option can be modified from its default value of 10.

The two look-up tables correspond to the decimation-in-time and decimation-in-frequency FFT algorithms, and the run-time symbols for the tables are xmath_dit_fft_lut and xmath_dif_fft_lut respectively. Each table contains N - 4 complex 32-bit values, with a size of $8 \cdot (N - 4)$ bytes each.

To manually regenerate the tables for amaximum FFT length of 16384 (= 2^{14}), supporting only the decimation-in-time algorithm, for example, use the following:

python lib_xcore_math/script/gen_fft_table.py --dit --max_fft_log2 14

Use the --help flag with gen_fft_table.py for a more detailed description of its syntax and parameters.

4.11.5 Note: Digital Filter Conversion

page filter_conversion

This library supports optimized implementations of 16- and 32-bit FIR filters, as well as cascaded 32-bit biquad filters. Each of these filter implementations requires that the filter coefficients be represented in a compatible form.

To assist with that, several python scripts are distributed with this library which can be used to convert existing floating-point filter coefficients into a code which is easily callable from within an xCore application.

Each script reads in floating-point filter coefficients from a file and computes a new representation for the filter with coefficients which attempt to maximize precision and are compatible with the lib_xcore_math filtering API.

Each script outputs two files which can be included in your own xCore application. The first output is a C source (.c) file containing the computed filter parameters and several function definitions for initializing and executing the generated filter. The second output is a C header (.h) file which can be <code>#included</code> into your own application to give access to those functions.

Additionally, each script also takes a user-provided filter name as an input parameter. The output files (as well as the function names within) include the filter name so that more than one filter can be generated and executed using this mechanism.

As an example, take the following command to generate a 32-bit FIR filter:

python lib_xcore_math/script/gen_fir_filter_s32.py MyFilter filter_coefs.txt

This command creates a filter named "MyFilter", with coefficients taken from a file filter_coefs.txt. Two output files will be generated, MyFilter.c and MyFilter.h. Including MyFilter.h provides access to 3 functions, MyFilter_init(), MyFilter_add_sample(), and MyFilter() which correspond to the library functions filter_fir_s32_init(), filter_fir_s32_add_sample() and filter_fir_s32() respectively.

Use the --help flag with the scripts for more detailed descriptions of inputs and other options.

Filter Type	Script
32-bit FIR	lib_xcore_math/script/gen_fir_filter_s32.py
16-bit FIR	lib_xcore_math/script/gen_fir_filter_s16.py
32-bit Biquad	lib_xcore_math/script/gen_biquad_filter_s32.py

5 Example Applications

Several example applications are offered to demonstrate use of the *lib_xcore_math* APIs through actual, simple code examples.

5.1 Building Examples

After configuring the CMake project (with the -DDEV_LIB_XCORE_MATH=1 option), all the examples can be built by using the make lib_xcore_math-examples command within the build directory. Individual examples can be built using make EXAMPLE_NAME, where EXAMPLE_NAME is the example to build.

5.2 Running Examples

To run example **EXAMPLE_NAME** on the XCORE-AI-EXPLORER board, from the CMake build directory, run the following command (after building):

xrun --xscope example/EXAMPLE_NAME/EXAMPLE_NAME.xe

For instance, to run the bfp_demo example, use:

```
xrun --xscope example/bfp_demo.xe
```

To run the example using the xCore simulator instead, use:

```
xsim example/EXAMPLE_NAME/EXAMPLE_NAME.xe
```

5.3 bfp_demo

The purpose of this application is to demonstrate, through example, how the arithmetic functions of lib_xcore_math's block floating-point API may be used.

In it, three 32-bit BFP vectors are allocated, initialized and filled with random data. Then several BFP operations are applied using those vectors as inputs and/or outputs.

The example only demonstrates the real 32-bit arithmetic BFP functions (that is, functions with names bfp_s32_*). The real 16-bit (bfp_s16_*), complex 32-bit (bfp_complex_s32_*) and complex 16-bit (bfp_complex_s16_*) functions all use similar naming conventions.

5.4 vect_demo

The purpose of this application is to demonstrate, through example, how the arithmetic functions of lib_xcore_math's lower-level vector API may be used.

In general the low-level arithmetic API are the functions in this library whose names begin with vect_*, such as vect_s32_mul() for element-wise multiplication of 32-bit vectors, and vect_complex_s16_scale() for multiplying a complex 16-bit vector by a complex scalar.

We assume that where the low-level API is being used it is because some behavior other than the default behavior of the high-level block floating-point API is required. Given that, rather than showcasing the breadth of operations available, this example examines first how to achieve comparable behavior to the BFP API, and then ways in which that behavior can be modified.

5.5 fft_demo

The purpose of this application is to demonstrate, through example, how the FFT functions of lib_xcore_math's block floating-point API may be used.

In this example we demonstrate each of the offered forward and inverse FFTs of the BFP API.

5.6 filter_demo

The purpose of this application is to demonstrate, through example, how the functions of lib_xcore_math's filtering vector API may be used.

The filtering API currently supports three different filter types:

- 32-bit FIR Filter
- 16-bit FIR Filter
- 32-bit Biquad Filter

This example app presents simple demonstrations of how to use each of these filter types.



5 Index

В

```
bfp_complex_s16_add (C function), 62
bfp_complex_s16_add_scalar (C function), 63
bfp_complex_s16_alloc (C function), 55
bfp_complex_s16_conj_macc (C function), 61
bfp_complex_s16_conj_mul (C function), 60
bfp_complex_s16_conj_nmacc (C function), 61
bfp_complex_s16_conjugate (C function), 65
bfp_complex_s16_dealloc (C function), 56
bfp_complex_s16_energy (C function), 66
bfp_complex_s16_headroom (C function), 58
bfp_complex_s16_init (C function), 55
bfp_complex_s16_macc (C function), 60
bfp_complex_s16_mag (C function), 64
bfp_complex_s16_mul (C function), 59
bfp_complex_s16_nmacc(Cfunction), 60
bfp_complex_s16_real_mul (C function), 59
bfp_complex_s16_real_scale (C function), 62
bfp_complex_s16_scale (C function), 62
bfp_complex_s16_set (C function), 56
bfp_complex_s16_shl (C function), 58
bfp_complex_s16_squared_mag (C function), 64
bfp_complex_s16_sub (C function), 63
bfp_complex_s16_sum (C function), 65
bfp_complex_s16_t (C struct), 13
bfp_complex_s16_t.exp (C var), 13
bfp_complex_s16_t.flags (C var), 13
bfp_complex_s16_t.hr(Cvar), 13
bfp_complex_s16_t.imag(C var), 13
bfp_complex_s16_t.length (C var), 13
bfp_complex_s16_t.real (C var), 13
bfp_complex_s16_to_bfp_complex_s32 (C function),
        64
bfp_complex_s16_use_exponent (C function), 57
bfp_complex_s32_add (C function), 74
bfp_complex_s32_add_scalar (C function), 74
bfp_complex_s32_alloc (C function), 67
bfp_complex_s32_conj_macc (C function), 72
bfp_complex_s32_conj_mul (C function), 71
bfp_complex_s32_conj_nmacc (C function), 72
bfp_complex_s32_conjugate (C function), 77
bfp_complex_s32_dealloc (C function), 67
bfp_complex_s32_energy (C function), 77
bfp_complex_s32_headroom (C function), 69
bfp_complex_s32_imag_part (C function), 78
bfp_complex_s32_init (C function), 66
bfp_complex_s32_macc (C function), 71
bfp_complex_s32_mag(C function), 76
```

bfp_complex_s32_make (C function), 77 bfp_complex_s32_mul (C function), 70 bfp_complex_s32_nmacc (C function), 72 bfp_complex_s32_real_mul (C function), 70 bfp_complex_s32_real_part (C function), 78 bfp_complex_s32_real_scale (C function), 73 bfp_complex_s32_scale (C function), 73 bfp_complex_s32_set (C function), 68 bfp_complex_s32_shl (C function), 69 bfp_complex_s32_squared_mag(Cfunction), 75 bfp_complex_s32_sub (C function), 74 bfp_complex_s32_sum (C function), 76 bfp_complex_s32_t (C struct), 12 bfp_complex_s32_t.data(C var), 12 bfp_complex_s32_t.exp (C var), 12 bfp_complex_s32_t.flags (C var), 13 bfp_complex_s32_t.hr (C var), 12 bfp_complex_s32_t.length (C var), 13 bfp_complex_s32_to_bfp_complex_s16 (C function), 75 bfp_complex_s32_use_exponent (C function), 68 bfp_fft_forward_complex (C function), 92 bfp_fft_forward_mono (C function), 91 bfp_fft_forward_stereo (C function), 94 bfp_fft_inverse_complex (C function), 93 bfp_fft_inverse_mono (C function), 92 bfp_fft_inverse_stereo (C function), 95 bfp_fft_pack_mono (C function), 98 bfp_fft_unpack_mono (C function), 97 bfp_flags_e (Cenum), 11 bfp_flags_e.BFP_FLAG_DYNAMIC (C enumerator), 11 bfp_s16_abs (C function), 30 bfp_s16_abs_sum (C function), 34 bfp_s16_accumulate (C function), 38 bfp_s16_add (C function), 28 bfp_s16_add_scalar (C function), 28 bfp_s16_alloc (C function), 25 bfp_s16_argmax (C function), 37 bfp_s16_argmin (C function), 38 bfp_s16_clip (C function), 32 bfp_s16_dealloc (C function), 25 bfp_s16_dot (C function), 31 bfp_s16_energy (C function), 35 bfp_s16_headroom (C function), 26 bfp_s16_init (C function), 24 bfp_s16_inverse (C function), 33 bfp_s16_macc (C function), 29 bfp_s16_max (C function), 36

bfp s16 max elementwise (C function), 36 bfp_s16_mean (C function), 34 bfp_s16_min (C function), 36 bfp_s16_min_elementwise (C function), 37 bfp_s16_mul (C function), 29 bfp_s16_nmacc (C function), 30 bfp_s16_rect (C function), 32 bfp_s16_rms (C function), 35 bfp_s16_scale (C function), 30 bfp_s16_set (C function), 26 bfp_s16_shl (C function), 27 bfp_s16_sqrt (C function), 33 bfp_s16_sub (C function), 29 bfp_s16_sum (C function), 31 bfp_s16_t (C struct), 11 bfp_s16_t.data(*C var*), 12 bfp_s16_t.exp (C var), 12 bfp s16 t.flags (C var), 12 bfp_s16_t.hr (C var), 12 bfp_s16_t.length (*C var*), 12 bfp_s16_to_bfp_s32 (C function), 32 bfp_s16_use_exponent (C function), 26 bfp_s32_abs (C function), 45 bfp_s32_abs_sum (C function), 49 bfp_s32_add (C function), 43 bfp_s32_add_scalar (C function), 43 bfp_s32_alloc (C function), 40 bfp_s32_argmax (C function), 52 bfp_s32_argmin (C function), 53 bfp_s32_clip (C function), 47 bfp_s32_convolve_same (C function), 54 bfp_s32_convolve_valid (C function), 53 bfp_s32_dealloc (C function), 40 bfp_s32_dot (C function), 46 bfp s32 energy (C function), 50 bfp_s32_headroom (C function), 42 bfp_s32_init (C function), 39 bfp_s32_inverse (C function), 48 bfp_s32_macc (C function), 44 bfp_s32_max (C function), 51 bfp_s32_max_elementwise (C function), 51 bfp_s32_mean (C function), 49 bfp_s32_min (C function), 51 bfp_s32_min_elementwise (C function), 52 bfp_s32_mul (C function), 44 bfp_s32_nmacc (C function), 45 bfp_s32_rect (C function), 47 bfp_s32_rms (C function), 50 bfp_s32_scale (C function), 45 bfp_s32_set (C function), 41 bfp_s32_sh1 (C function), 42 bfp_s32_sqrt (C function), 48 bfp_s32_sub (C function), 43 bfp_s32_sum (C function), 46

bfp_s32_t (C struct), 11
bfp_s32_t.data (C var), 11
bfp_s32_t.exp (C var), 11
bfp_s32_t.flags (C var), 11
bfp_s32_t.hr (C var), 11
bfp_s32_t.length (C var), 11
bfp_s32_to_bfp_s16 (C function), 47
bfp_s32_use_exponent (C function), 41

С

```
chunk_float_s32_log (C function), 277
chunk_q30_exp_small (C function), 278
chunk_q30_power_series (C function), 277
chunk_s16_accumulate (C function), 159
chunk_s32_dot (C function), 276
chunk_s32_log (C function), 276
cls (C function), 284
CLS_C16 (C macro), 283
CLS_C32 (C macro), 283
CLS_S16 (C macro), 282
CLS_S32 (C macro), 282
CLS_S64 (C macro), 283
CLS_S8 (C macro), 282
complex_double_t (C struct), 17
complex_double_t.im (C var), 17
complex_double_t.re(C var), 17
complex_float_t (C struct), 17
complex_float_t.im (C var), 17
complex_float_t.re(C var), 17
complex_s16_t (C struct), 15
complex_s16_t.im (C var), 15
complex_s16_t.re(Cvar), 15
complex_s32_t (C struct), 14
complex_s32_t.im (C var), 15
complex_s32_t.re(Cvar), 15
complex_s64_t (C struct), 14
complex_s64_t.im (C var), 14
complex_s64_t.re(Cvar),14
```

D

dct12_exp (C var), 89 dct12_forward (C function), 81 dct12_inverse (C function), 85 dct16_exp (C var), 89 dct16_forward (C function), 81 dct16_inverse (C function), 85 dct24_exp (C var), 89 dct24_forward (C function), 82 dct24_inverse (C function), 86 dct32_exp (C var), 89 dct32_forward (C function), 82 dct32_inverse (C function), 82 dct32_inverse (C function), 86 dct48_exp (C var), 90 dct48_forward (C function), 83 dct48_inverse (C function), 87 dct64_exp (C var), 90 dct64_forward (C function), 83 dct64_inverse (C function), 87 dct6_exp (C var), 89 dct6_forward (C function), 80 dct6_inverse (C function), 80 dct8_exp (C var), 89 dct8_forward (C function), 80 dct8_inverse (C function), 84 dct8x8_forward (C function), 88 dct8x8_inverse (C function), 88

E

exponent_t (C type), 14

F

F (C macro), 278 F10 (C macro), 281 F11 (C macro), 281 F12 (C macro), 281 F13 (C macro), 281 F14 (C macro), 281 F15 (C macro), 281 F16 (C macro), 281 F17 (C macro), 281 F18 (C macro), 281 F19 (C macro), 281 F20 (C macro), 281 F21 (C macro), 281 F22 (C macro), 281 F23 (C macro), 281 F24 (C macro), 281 F25 (C macro), 281 F26 (C macro), 280 F27 (C macro), 280 F28 (C macro), 280 F29 (C macro), 280 F30 (C macro), 280 F31 (C macro), 280 f32_cos (C function), 124 f32_log2 (C function), 124 f32_normA (C function), 125 f32_power_series (C function), 124 f32_sin (C function), 123 f32_to_float_s32 (C function), 123 f32_unpack (C function), 122 f32_unpack_s16 (C function), 122 f64_to_float_s32 (C function), 123 F8 (C macro), 281 F9 (C macro), 281 fft_dif_forward (C function), 99 fft_dif_inverse (C function), 100 fft_dit_forward (C function), 98

fft dit inverse (C function), 98 fft_f32_forward (C function), 195 fft_f32_inverse (C function), 196 filter_biquad_s32 (C function), 104 filter_biguad_s32_t (C struct), 111 filter_biguads_s32 (C function), 104 filter_fir_s16 (C function), 104 filter_fir_s16_add_sample (C function), 103 filter_fir_s16_init (C function), 103 filter_fir_s16_t (C struct), 109 filter_fir_s32 (C function), 102 filter_fir_s32_add_sample (C function), 102 filter_fir_s32_init (C function), 102 filter_fir_s32_t (C struct), 105 float_complex_s16_add (C function), 130 float_complex_s16_mul (C function), 130 float_complex_s16_sub (C function), 130 float complex s16 t (C struct), 16 float_complex_s16_t.exp (C var), 16 float_complex_s16_t.mant (C var), 16 float_complex_s32_add (C function), 131 float_complex_s32_mul (C function), 131 float_complex_s32_sub (C function), 132 float_complex_s32_t (C struct), 16 float_complex_s32_t.exp (C var), 17 float_complex_s32_t.mant(C var), 16 float_complex_s64_t (C struct), 17 float_complex_s64_t.exp (C var), 17 float_complex_s64_t.mant (C var), 17 float_s32_abs (C function), 127 float_s32_add (C function), 126 float_s32_div (C function), 127 float_s32_ema (C function), 128 float_s32_exp (C function), 129 float s32 gt (C function), 127 float_s32_gte (C function), 128 float_s32_mul (C function), 126 float_s32_sqrt (C function), 129 float_s32_sub (C function), 126 float_s32_t (C struct), 15 float_s32_t.exp (C var), 15 float_s32_t.mant (C var), 15 float_s32_to_double (C function), 126 float_s32_to_float (C function), 125 float_s32_to_float_s64 (C function), 125 float_s64_t (C struct), 15 float_s64_t.exp (*C var*), 16 float_s64_t.mant (*C var*), 16 float_s64_to_float_s32 (C function), 129

Н

headroom_t (*C type*), 14 HR_C16 (*C macro*), 284 HR_C32 (*C macro*), 284 HR_S16 (*C* macro), 283 HR_S32 (*C* macro), 283 HR_S64 (*C* macro), 283 HR_S8 (*C* macro), 284

L

left_shift_t (C type), 14

Μ

mat_mul_s8_x_s16_yield_s32 (C function), 246
mat_mul_s8_x_s8_yield_s32 (C function), 138
MAX (C macro), 282
MIN (C macro), 282

Ν

n_bitrev (C function), 285

Ρ

pad_mode_e (C enum), 162
pad_mode_e.PAD_MODE_EXTEND (C enumerator), 162
pad_mode_e.PAD_MODE_REFLECT (C enumerator), 162
pad_mode_e.PAD_MODE_ZERO (C enumerator), 162

Q

Q (C macro), 279 Q10 (C macro), 280 Q11 (C macro), 280 Q12 (C macro), 280 Q13 (C macro), 280 Q14 (C macro), 280 Q15 (C macro), 280 Q16 (C macro), 280 Q17 (C macro), 280 Q18 (C macro), 280 Q19 (C macro), 280 q1_31 (*C type*), 18 Q20 (C macro), 280 Q21 (C macro), 279 Q22 (C macro), 279 Q23 (C macro), 279 Q24 (C macro), 279 q24_cos (C function), 119 q24_logistic (*C* function), 120 q24_logistic_fast (C function), 120 q24_sin (C function), 118 q24_tan (C function), 119 Q25 (C macro), 279 Q26 (C macro), 279 Q27 (C macro), 279 Q28 (C macro), 279 Q29 (C macro), 279 q2_30 (*C type*), 18 Q30 (C macro), 279

q30_exp_small (*C* function), 119 q30_powers (*C* function), 121 Q31 (*C* macro), 279 q4_28 (*C* type), 18 Q8 (*C* macro), 280 q8_24 (*C* type), 18 Q9 (*C* macro), 280

R

radian_q24_t (C type), 19
radians_to_sbrads (C function), 117
right_shift_t (C type), 14

S

s16_inverse (C function), 114 s16_mul (C function), 114 s16_to_s32 (C function), 114 s32_inverse (C function), 116 s32_mul (C function), 117 s32_odd_powers (C function), 121 s32_sqrt (C function), 116 S32_SQRT_MAX_DEPTH (C macro), 115 s32_to_chunk_s32 (C function), 121 s32 to f32 (C function), 115 s32_to_s16 (C function), 116 s64_to_s32 (C function), 132 sbrad_sin (C function), 118 sbrad_t (C type), 19 sbrad_tan (C function), 118 split_acc_s32_t (C struct), 19 split_acc_s32_t.vD(C var), 20 split_acc_s32_t.vR(C var), 20

U

u32_cei1_log2 (C function), 132 uq0_32 (C type), 18 uq1_31 (C type), 18 uq2_30 (C type), 19 uq4_28 (C type), 19 uq8_24 (C type), 19

V

vect_2vec_prepare (C function), 257 vect_complex_f32_add (C function), 199 vect_complex_f32_conj_macc (C function), 201 vect_complex_f32_macc (C function), 200 vect_complex_f32_macc (C function), 201 vect_complex_f32_mul (C function), 200 vect_complex_s16_add (C function), 203 vect_complex_s16_add_prepare (C macro), 258 vect_complex_s16_add_scalar (C function), 204 vect_complex_s16_add_scalar_prepare (C macro), 258



vect complex s16 conj macc (C function), 211 vect_complex_s16_conj_macc_prepare (C macro), 259 vect_complex_s16_conj_mul (C function), 205 vect_complex_s16_conj_mul_prepare (C macro), 259 vect_complex_s16_conj_nmacc (C function), 212 vect_complex_s16_conj_nmacc_prepare (C macro), 259 vect_complex_s16_headroom (C function), 206 vect_complex_s16_macc (C function), 208 vect_complex_s16_macc_prepare (C function), 261 vect_complex_s16_mag (C function), 207 vect_complex_s16_mag_prepare (C macro), 260 vect_complex_s16_mul (C function), 214 vect_complex_s16_mul_prepare (C function), 262 vect_complex_s16_nmacc (C function), 210 vect_complex_s16_nmacc_prepare (C macro), 259 vect_complex_s16_real_mul (C function), 215 vect_complex_s16_real_mul_prepare (C function), 263 vect_complex_s16_real_scale (C function), 216 vect_complex_s16_real_scale_prepare (C macro), vect_complex_s16_scale (C function), 217 vect_complex_s16_scale_prepare (C macro), 260 vect_complex_s16_set (C function), 218 vect_complex_s16_sh1 (C function), 219 vect_complex_s16_shr (C function), 220 vect_complex_s16_squared_mag (C function), 221 vect_complex_s16_squared_mag_prepare (C function), 264 vect_complex_s16_sub (C function), 222 vect_complex_s16_sub_prepare (C macro), 260 vect complex s16 sum (C function), 223 vect_complex_s16_to_vect_complex_s32 (C function), 223 vect_complex_s32_add (C function), 224 vect_complex_s32_add_prepare (C macro), 266 vect_complex_s32_add_scalar (C function), 225 vect_complex_s32_add_scalar_prepare (C macro), 266 vect_complex_s32_conj_macc (C function), 231 vect_complex_s32_conj_macc_prepare (C macro), vect_complex_s32_conj_mul (C function), 227 vect_complex_s32_conj_mul_prepare (C macro), 266 vect_complex_s32_conj_nmacc (C function), 232 vect_complex_s32_conj_nmacc_prepare (C macro), 267 vect_complex_s32_conjugate (C function), 244 vect_complex_s32_headroom (C function), 227 vect_complex_s32_macc (C function), 228

vect complex s32 macc prepare (C function), 267 vect_complex_s32_mag (C function), 233 vect_complex_s32_mag_prepare (C function), 269 vect_complex_s32_mul (C function), 234 vect_complex_s32_mul_prepare (C function), 270 vect_complex_s32_nmacc (C function), 229 vect_complex_s32_nmacc_prepare (C macro), 266 vect_complex_s32_real_mul (C function), 235 vect_complex_s32_real_mul_prepare (C function), vect_complex_s32_real_scale (C function), 236 vect_complex_s32_real_scale_prepare (C macro), 267 vect_complex_s32_scale (C function), 237 vect_complex_s32_scale_prepare (C function), 273 vect_complex_s32_set (C function), 238 vect_complex_s32_sh1 (C function), 239 vect complex s32 shr (C function), 239 vect_complex_s32_squared_mag (C function), 240 vect_complex_s32_squared_mag_prepare (C function), 274 vect_complex_s32_sub (C function), 241 vect_complex_s32_sub_prepare (C macro), 267 vect_complex_s32_sum (C function), 242 vect_complex_s32_sum_prepare (C function), 275 vect_complex_s32_tail_reverse (C function), 243 vect_complex_s32_to_vect_complex_s16 (C function), 244 vect_f32_add (C function), 199 vect_f32_dot (C function), 198 vect_f32_max_exponent (C function), 196 vect_f32_to_vect_s32 (C function), 197 vect_float_s32_log (C function), 190 vect_float_s32_log10 (C function), 191 vect float s32 log2 (C function), 191 vect_float_s32_log_base (C function), 190 vect_q30_exp_small (C function), 194 vect_q30_power_series (C function), 189 vect_s16_abs (C function), 139 vect_s16_abs_sum (C function), 139 vect_s16_add (C function), 140 vect_s16_add_scalar (C function), 141 vect_s16_argmax (C function), 142 vect_s16_argmin (C function), 142 vect_s16_clip (C function), 143 vect_s16_dot (C function), 144 vect_s16_energy (C function), 145 vect_s16_extract_high_byte (C function), 161 vect_s16_extract_low_byte (C function), 161 vect_s16_headroom (C function), 145 vect_s16_inverse (C function), 146 vect_s16_macc (C function), 150 vect_s16_max (C function), 147 vect_s16_max_elementwise (C function), 147

vect s16 min (C function), 148 vect_s16_min_elementwise (C function), 149 vect_s16_mul (C function), 152 vect_s16_nmacc (C function), 151 vect_s16_rect (C function), 153 vect_s16_scale (C function), 153 vect_s16_set (C function), 154 vect_s16_shl (C function), 155 vect_s16_shr (C function), 155 vect_s16_sqrt (C function), 156 vect_s16_sub (C function), 157 vect_s16_sum (C function), 158 vect_s16_to_vect_s32 (C function), 160 vect_s32_abs (C function), 163 vect_s32_abs_sum (C function), 164 vect_s32_add (C function), 165 vect_s32_add_prepare (C function), 248 vect s32 add scalar (C function), 166 vect_s32_add_scalar_prepare (C macro), 247 vect_s32_argmax (C function), 167 vect_s32_argmin (C function), 167 vect_s32_clip (C function), 168 vect_s32_clip_prepare (C function), 249 vect_s32_convolve_same (C function), 187 vect_s32_convolve_valid (C function), 186 vect_s32_copy (C function), 163 vect_s32_dot (C function), 169 vect_s32_dot_prepare (C function), 250 vect_s32_energy (C function), 170 vect_s32_energy_prepare (C function), 251 vect_s32_headroom (C function), 171 vect_s32_inverse (C function), 172 vect_s32_inverse_prepare (C function), 252 vect_s32_log (C function), 192 vect s32 log10 (C function), 193 vect_s32_log2 (C function), 193 vect_s32_log_base (C function), 192 vect_s32_macc (C function), 176 vect_s32_macc_prepare (C function), 253 vect_s32_max (C function), 172 vect_s32_max_elementwise (C function), 173 vect_s32_merge_accs (C function), 188 vect_s32_min (C function), 174 vect_s32_min_elementwise (C function), 174 vect_s32_mul (C function), 175 vect_s32_mul_prepare (C function), 254 vect s32 nmacc (C function), 177 vect_s32_nmacc_prepare (C macro), 247 vect_s32_rect (C function), 178 vect_s32_scale (C function), 179 vect_s32_scale_prepare (C macro), 247 vect_s32_set (C function), 180 vect_s32_shl (C function), 181 vect_s32_shr (C function), 181

vect_s32_split_accs (C function), 189 vect_s32_sqrt (C function), 182 vect_s32_sqrt_prepare (C function), 256 vect_s32_sub (C function), 183 vect_s32_sub_prepare (C macro), 247 vect_s32_sum (C function), 184 vect_s32_to_vect_f32 (C function), 202 vect_s32_to_vect_s16 (C function), 202 vect_s32_to_vect_s16 (C function), 194 vect_s32_unzip (C function), 185 vect_s32_zip (C function), 185 vect_s8_is_negative (C function), 138 vect_s9lit_acc_s32_shr (C function), 189 VECT_SQRT_S32_MAX_DEPTH (C macro), 162 vect_sXX_add_scalar (C function), 246

Х

XMATH_BFP_DEBUG_CHECK_LENGTHS (C macro), 285 XMATH_BFP_SQRT_DEPTH_S16 (C macro), 285 XMATH_BFP_SQRT_DEPTH_S32 (C macro), 286 XMATH_FREE (C macro), 286 XMATH_MALLOC (C macro), 286 xs3_memcpy (C function), 284



Copyright © 2023, All Rights Reserved.

XMOS Ltd. is the owner or licensee of this design, code, or Information (collectively, the "Information") and is providing it to you "AS IS" with no warranty of any kind, express or implied and shall have no liability in relation to its use. XMOS Ltd makes no representation that the Information, or any particular implementation thereof, is or will be free from any claims of infringement and again, shall have no liability in relation to any such claims.

XMOS, XCORE, VocalFusion and the XMOS logo are registered trademarks of XMOS Ltd. in the United Kingdom and other countries and may not be used without written permission. Company and product names mentioned in this document are the trademarks or registered trademarks of their respective owners.

